2024

Accommodations Tax Funds Request Application

Organization Name: Long Cove Club

Project/Event Name: Darius Rucker Intercollegiate

Executive Summary

An ATAX Effectiveness Measurement form has been attached to this application.

An ATAX Effectiveness Measurement Worksheet is attached to this application.

Long Cove Club and the Darius Rucker Intercollegiate Executive Committee thank the Accomodations Tax Advisory Committee for their consideration.

2024

Accommodations Tax Funds Request Application

Date Received: 08/29/2023 Time Received: 10:21 AM By: Online Submittal
--

Applications will not be accepted if submitted after 4 pm on September 1, 2023

A. SUMMARY OF GRANT REQUEST:

ORGANIZATION NAME: Long Cove Club			
Project/Event Name: Darius Rucker Interc	ollegiate		
Contact Name: Christy Cohen	Title: Managing Director, Darius Rucker Intercollegiate		
Address: 399 Long Cove Drive, Hilton Head Island, SC 29928			
Email Address: ccohen@longcoveclub.com	Contact Phone: 843-686-1076		
Event Date: March 4 - 6, 2024	Event Location: Long Cove Club		
Total Budget: \$290,000.00 Grant Requested: \$59,240.00			

Provide a brief summary on the intended use of the grant and how the money would be used. (100 words or less)

This year, the Darius Rucker Intercollegiate is asking for a \$59,240 ATAX grant to increase the number of spectators who come to the tournament and stay on the island, as well as to improve and enhance the spectator experience while at the event.

\$50,000 of the grant will be used for marketing and advertising to attract spectators.

The remaining \$9,240 will be used for trolley shuttle services to efficiently and quickly get spectators to the Long Cove Club golf course and enhance their overall experience. We understand that this portion would be reimbursed at our documented tourist percentage of 72%.

How does the organization/event either drive tourism to Hilton Head Island or enhance the visitor experience on Hilton Head Island? How is this impact being measured? (100 words or less)

The Darius Rucker Intercollegiate is televised on Golf Channel for 30 hours of programming over three days. During the tournament, Hilton Head Island and the Lowcountry are mentioned dozens of times.

The economic impact of the tournament is estimated to be over \$250,000 each year. Golf Channel sends 75 personnel to produce the broadcast and each one spends an average of 5 nights in hotels and spends their per diem on meals. 17 teams from competing universities stay in rental homes that are booked via local vacation rental companies. Spectators book approximately 130 room nights at our official hotel.

- A. Total Number of Physical Tourists Served: 1,565 or 56% A Tourist is considered a non-resident, traveling more than 50 miles to the Town of Hilton Head Island.
- B. Total Number of Physical Visitors Served: 433 or 16% A Visitor is considered a non-resident, who travels 50 miles or less to visit the Town of Hilton Head Island.
- C. Total Number of Physical Residents Served: 786 or 28% A Resident is considered any person who claims their property address within the limits of the Town of Hilton Head Island as their primary residence.
- D. Total Number of Physical Patrons Served (A+B+C=D): 2,784

How was the Number of Visitors/Tourists Documented? (250 words or less)

Every single spectator that comes into Long Cove Club to watch the tournament provides a home zip code. These zip codes are collected and input into a spreadsheet. Then, a city and state is attached to each zip code and the data is sorted and analyzed to determine the exact number of tourists, visitors and residents who come to the event.

In 2023, 56% of our spectators were classified as tourists, 16% as visitors and 28% as residents. This does not include any member of Long Cove Club, nor does it include any of the 75 Golf Channel personnel.

In addition to the zip code analysis, we again hired University of South Carolina Beaufort students from the Center for Event Management and Hopsitality Training program to conduct a research survey to get more detailed information of who was coming to the tournament, not just where they were from. We partnered with the Hilton Head Island – Bluffton Chamber of Commerce Visitors and Convention Bureau to share expenses and results for two days-worth of surveys.

Of the 222 respondents that completed the survey, 56% were from more than 50 miles away. (This corresponds exactly with our zip code analysis which showed 56% of spectators were in the tourist category.)

51% of them were from states other than South Carolina. Top states for spectators included Ohio, New York, North Carolina, Pennsylvania, Michigan and Georgia. 76% of those who took the survey rented accomodations during their visit.

B. DESCRIPTION OF OPERATIONS:

1. For state reporting purposes, give a brief description of the organization. (250 words or less)

The Darius Rucker Intercollegiate is arguably the most prestigious women's collegiate golf tournament in the country and is hosted by the University of South Carolina in conjunction with Grammy-award winning artist, Darius Rucker, at Long Cove Club in Hilton Head Island, SC. The tournament is broadcast live for three days with replays each evening for a total of 30 hours of television coverage on Golf Channel. We are proud to say it is still the first exclusively women's collegiate golf tournament broadcast on national television!

The 12th annual tournament will run from Monday, March 4 to Wednesday, March 6, 2024. The event kicks off with a practice round on Sunday, March 3rd followed by a private concert by Darius Rucker and his band at the Arts Center of Coastal Carolina for the players, their coaches, sponsors and some Long Cove Club members. The competition will start on Monday the 4th and top schools from multiple conferences around the country will compete for the coveted team trophy, a genuine guitar signed by Darius Rucker himself.

The DRI is funded completely separate in all ways from the Long Cove Club Owner's Association, LLC. No DRI monies are included in the Club's budgets, profit and loss statements or income taxes. Staff time is used to produce the tournament and over 150 Long Cove Club members volunteer, but Long Cove Club members do not financially subsidize the tournament in any way.

2. Describe in detail how the requested grant funding would be used? (250 words or less)

\$50,000 of the requested ATAX grant would be used for marketing and advertising expenses in an effort to get tourists, visitors and locals to the tournament.

\$9,240 of the requested ATAX grant is to enhance the spectator experience by engaging two trolleys to provide shuttle transportation via Kelly Tours all day for easy access to the tournament. (We understand that this would be reimbursed at our tourist rate of 72% and do not expect full funding for this category.)

The marketing plan includes a combination of print and digital advertising, both in and out-of-area. We believe it's important to advertise locally to capture tourists who may be on the island and encourage them to extend their trip and attend the tournament.

Our print marketing campaign includes local and regional opportunities including Carolinas and Georgia Golf Association magazines, Local Life, CH2, Palmetto Golfer, Island Events, Hilton Head Island Golf, Hilton Head/Bluffton Sun and the Island Packet newspaper.

Digital marketing will include dedicated eblasts to North Carolina, South Carolina and Georgia golf organization members, website retargeting, Facebook ads, Google ad words and geo-fencing both locally and regionally.

Will continue our marketing partnership with the Arts Center of Coastal Carolina for dedicated eblasts, front page website promotion, outdoor building signage and a full page ad in On Center magazine.

And in 2024 we will expand our very successful partnership with our local airports - SAV and HHH - for digital and print signage in the concourse and baggage claim areas.

3. What impact would partial funding have on the activities, if full funding were not received? What would the organization change to account for partial funding? *(100 words or less)*

If our ATAX grant request is reduced, we would lower our marketing budget by eliminating some of our print advertising. This would include our Georgia and Carolinas Golf magazine ads as well as most of the local magazines.

We would also eliminate the USCB Visitor Survey and only continue monitoring zip codes and receive less satisfaction data. That data is crucial, however, to help us constantly improve the spectator experience while at the tournament. For example, several spectators commented in 2022 that we didn't have enough food & beverage options so we were able to enhance that in 2023.

4. What is expected economic impact and benefit to the Island's tourism? (100 words or less)

The economic impact to Hilton Head Island is expected to be over \$250,000 during the tournament. Some of the largest examples follow:

1) \$44,000 in rental fees are paid to local companies for the use of housing for our competing teams.

2) \$25,000 (before tax) is spent by spectators at our Official Hotel - Sonesta Resort.

3) \$65,000 (before tax) is spent at Omni Resort by Golf Channel for their production personnel (Per diem is additional).

This does not include the vast majority of spectators (76% of them per the USCB Visitor Survey) who book other rental options during their stay.

5. In order to comply with the State's Tourism Expenditure Reveiw Committee annual reporting

requirements, please classify your current grant request into the following authorized categories:

1 - Destination Advertising/Promotion Advertising and promotion of tourism so as to develop and increase tourist attendence through the generation of publicity.	84	%
2 - Tourism-Related Events Promotion of the arts and cultural events.	0	%
3 - Tourism-Related Facilities Construction, maintenance and operation of facilities for civic and cultural activities including construction and maintenance of access and other nearby roads and utilities for the facilities.	0	%
4 - Tourism-Related Public Services The criminal justice system, law enforcement, fire protection, solid waste collection and health facilities when required to serve tourists and tourist facilities. This is based on the estimated percentage of costs directly attributed to tourist. Also includes public facilities such as restrooms, dressing rooms, parks and parking lots.	0	%
5 - Tourist Public Transportation Tourist shuttle transportation.	16	%
6 - Waterfront Erosion/Control/Repair Control and repair of waterfront erosion.	0	%
7 - Operation of Visitor Information Centers Operating visitor information centers.	0	%
Total:	100	%

6. If not covered elsewhere in the application, please describe (a) how the organization will collaborate with other organizations to enhance tourism efforts, and (b) provide a venue or service not otherwise available to visitors to the Town of Hilton Head Island. *(250 words or less)*

Long Cove Club collaborates with many local organizations and businesses.

The Hilton Head Island/Bluffton Chamber of Commerce provides support via their social media accounts, mailing lists and calendars and by sharing the cost of hiring USCB to conduct the Visitor Survey. (Their support is less if they do not receive their full supplemental grant.)

The Sonesta Resort continues to be the Official Hotel of the tournament. There is a direct link to the Sonesta's DRI reservations page on our website and most digital marketing and their logo is on all of our print advertising. They provide us with a discounted tournament rate to encourage tourists to come to the island during the tournament.

The private Darius Rucker concert takes place at the Arts Center of Coastal Carolina. We pay the Arts Center their full rental rate and staff wages to book the venue. In addition, we hire SERG/Signature Events to cater the pre-concert reception at the Arts Center. This is an additional \$35,000 positive economic impact to the community. We are also buying advertising from the Arts Center since their clientele is very similar to those that attend the Darius Rucker Intercollegiate.

The tournament advertises with numerous local publications and employs a local digital marketing company to execute our online marketing plan.

Now that the tournament is broadcast live on Golf Channel, the Darius Rucker Intercollegiate is the second nationally televised event originating from Hilton Head Island. The national and international advertising for Hilton Head Island and the Lowcountry has been priceless.

7. Additional comments. (250 words or less)

In 2022, Golf Channel began televising the Darius Rucker Intercollegiate. The \$30,000 ATAX grant we received for 2022 helped us keep spectators at the same level as the year before despite the move from the weekend to the beginning of the week as required by college golf coverage schedules.

Last year, we received \$48,000 to market the tournament and that generous increase allowed us to generate 62% more spectators and specifically 79% more tourists from over 50 miles away.

This year, we ask for a small increase for marketing to \$50,000 so that we can maintain last year's numbers and work towards growing our tourist base. We are also asking for an increased amount for spectator experience enhancement. Because our spectators have grown to almost 1,000 people per day, we have had to rethink our parking and the extra grant will help with reimbursement for trolley rental.

As those who watched any of the tournament would know, Golf Channel highlighted Hilton Head Island in a similar fashion as CBS does during the RBC Heritage, which is invaluable advertising for the town on a national and international level. This event is a major platform for tourism to the island because of the live Golf Channel coverage.

In its 12th year, the Darius Rucker Intercollegiate has become a destination for many tourists who come back year after year to watch these collegiate players compete. In addition, the USCB Survey notes that 23% of respondants extended their visit to the island to attend the tournament.

C. FUNDING:

1. Please describe how the organization is currently funded. (100 words or less)

The tournament is funded by a combination of sponsorships by local and state businesses, tournament entry fees paid by the competing universities and concert ticket sales to some Long Cove Club members. The Long Cove Club Owner's Association provides no financial support to the tournament. Golf Channel secures their own sponsors to underwrite the television production and broadcast. And Long Cove Club and the Darius Rucker Intercollegiate receive no compensation from Golf Channel to televise the broadcast.

2. Please also estimate, as a percentage, the source of the organization's total annual funding.

19.5	Government Sources	0	Private Contributions, Donations and Grants
50.2	Corporate Support, Sponsors	25.9	Membership, Dues, Subscriptions
4.4	Ticket Sales, or Sales and Services	0	Other

3. Has the organization requested other ATAX or any other funding from other public sources or organizations?

Yes ____ No _X_

If so, please list top 3 sources and amounts.

D. FINANCIAL INFORMATION:

Fiscal Year Disclosure: Start Month: January End Month: December

Financial Statement Requirements:

1. The <u>upcoming fiscal year's</u> **operating budget** for the organization.

Budget Provided: Yes

2. The <u>previous two fiscal years</u> and <u>current year-to-date</u> **profit and loss reports** for the organization.

Current fiscal year Profit Loss Report Provided: Yes

Previous fiscal year Profit Loss Reports Provided:

2022- Previous FY 1

3. The previous two fiscal years and current year-to-date balance sheets.

Current fiscal year Balance Sheet Provided: Yes

Previous fiscal year Balanace Sheets Provided:

2018-2023 - Previous FY 1

4. The previous two years and current year IRS Form 990 or 990T.

Current year IRS Form 990 or 990T Provided: Yes

Previous IRS Form 990 or 990T Years Provided:

2021 - Previous FY 1

E. FINANCIAL GUARANTEES AND PROCEDURES:

1. Provide a copy of the **official minutes** wherein the organization approves the submission of this application.

An official set of minutes have been attached to this application.

- 2. Indicate whether your organization follows Town procurement guidelines or has its own procurement guidelines which are utilized and followed in the expenditue of ATAX grant funds.
 - Follow Town procurement guidelines
 - Utilize and follow organization's own procurement guidelines
 - Our organization does not have or follow procurement guidelines

F. MEASURING EFFECTIVENESS:

If you received 2022 or 2023 HHI ATAX funds

1. List any ATAX award amounts received in 2022 and/or 2023.

2022	\$30,000.00	2022 Darius Rucker Intercollegiate
2023	\$51,442.00	2023 Darius Rucker Intercollegiate

2. How were the ATAX fundsused? To what extent were the objectives achieved? The ATAX Effectiveness Measurement spreadsheet available in the application portal will show the numerics. Use the space below for verbal comments. *(200 words or less)*

As our Measuring Effectiveness Worksheet shows, the focus of our marketing plan was three-fold:

1) To attract tourists who were already visiting the island and enhance their experience by attending the tournament.

2) To encourage tourists to extend their stays and spend more time and money on the island.

3) To encourage out of area golf enthusiasts to make the trip to Hilton Head to view a top tier collegiate golf tournament (one with a celebrity host and a national television broadcast).

For the first year of Golf Channel's involvement, 2022 ATAX funding was incredibly helpful and effective as we were able to attract roughly the same number of spectators in 2022 as we did in 2020 even with the change from the weekend to the beginning of the week. With increased ATAX funding in 2023, we were able to increase our year over year spectators by 62%! Our goal in 2024 is to exceed our spectator benchmarks and focus on new ways (like our advertising at SAV) to encourage visitors to come to Hilton Head to not only watch the tournament, but discover the island.

3. What impact did this have on the success of the organization/event and how did it benefit the community? (200 words or less)

The benefit to the community is multi faceted.

One, the national exposure provided by three days of live coverage on Golf Channel is immeasurable.

Two, the direct economic impact from simply hosting the event on the island alone is estimated at well over \$250,000 for the four day event (before tax). This does not include the economic impact of spectators who stay in hotels or rentals other than our Offical Hotel. Their room nights, meals and other discretionary spending is over and above this estimate.

Three, this is a prestigious women's collegiate tournament with a celebrity host in a highly regarded part of the country. The top teams in women's collegiate golf want the opportunity to be a part of this tournament. The Darius Rucker Intercollegiate is synonomous with Hilton Head Island, and as the tournament's popularity rises, so does national awareness of our beautiful island.

Because of the Golf Channel's involvement, the Darius Rucker Intercollegiate provides a national and international showcase that creates a special opportunity to attract tourists, visitors and even full-time residents to Hilton Head Island. Every year, there are many prospective buyers who report that they watched the tournament and wanted to visit because of it.

4. How does the organization measure the effectiveness of both the overall activity and of individual programs? *(200 words or less)*

We measure the success of the tournament in several different ways:

How many spectators attended the tournament?

In 2023, a record number of spectators attended the event. 2,784 people from outside

Long Cove Club enjoyed the tournament in person. That's a 62% increase over last year! And of those 2,784 spectators, 56% of them were tourists from more than 50 miles away.

How did those spectators rate their experience at the tournament?

The USCB Research Survey reported that 88% of respondents said they were likely or extremely likely to return to the tournament next year and 90% of respondents answered that they would be likely or extremely likely to recommend the tournament to friends.

67% of survey respondents said the Darius Rucker Intercollegiate was influential in their decision to plan a trip to Hilton Head Island with 22% of those saying it was extremely influential.

Long Cove Club and Golf Channel have a signed contract to televise the Darius Rucker Intercollegiate at least through 2026. This is proof that this tournament will continue to be an important driver of advertising and marketing for Hilton Head Island for years to come.

G. EXECUTIVE SUMMARY

Provide an executive summary using the "ATAX Effectiveness Measurement" form provided via the link on the left, or by utilizing the text area provided below to report uses of the organization's prior ATAX grant, if applicable. If creating your own format, please refer to the "ATAX Effectiveness Measurement" form and use the criteria as a guideline in developing your executive summary below. *(1300 words or less)*

An ATAX Effectiveness Measurement form has been attached to this application.

An ATAX Effectiveness Measurement Worksheet is attached to this application.

Long Cove Club and the Darius Rucker Intercollegiate Executive Committee thank the Accomodations Tax Advisory Committee for their consideration.

Signature: Christy Cohen

Title/Position: Managing Director, Darius Rucker Intercollegiate

Mailing Address: 399 Long Cove Drive, Hilton Head Island, SC 29928

Email Address: ccohen@longcoveclub.com

Office Phone Number: 843-686-1076

Home Phone Number: 818-468-8947

Darius Rucker Intercollegiate 2023 Spectator Origins

Important Notes:

Every spectator who came to the tournament via bike or car was asked for their home zip code.

(These numbers do not include any member of Long Cove Club.)

All zip codes were recorded and sorted to determine category: Tourist, Resident or Visitor

Below is the summary of 2023 tournament spectators versus last year.

Following is the visitors survey conducted by USCB Hospitality students on Monday, February 27 and Wednesday, March 1, 2024.

2023 Spectator Details:	% Increase	2022 Spectator Details:
786 On Island - RESIDENTS (28%)	Over LY +37%	576 On Island - RESIDENTS (33%)
433 Off Island/Less than 50 Miles Away - VISITORS (16%)	+60%	270 Off Island/Less than 50 Miles Away - VISITORS (16%)
1,565 Over 50 Miles Away - TOURISTS (56%)	+79%	874 Over 50 Miles Away - TOURISTS (51%)
2,784 Total Spectators	+62%	1,720 Total Spectators



Darius Rucker

ntercollecterc

CENTER FOR EVENT MANAGEMENT

RESEARCH METHODOLOGY

 Attendees completed a 30-question online survey
 QR Code directed respondents to survey
 iPads made available to respondents without mobile devices

RESPONSES

Example 1 Example 2 Solution Solution

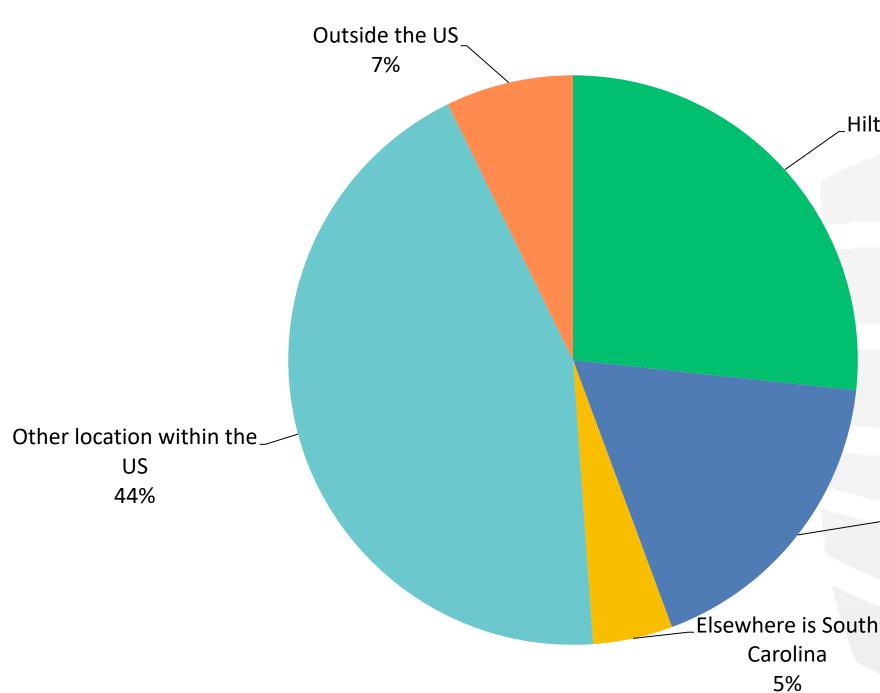
ORIGIN BREAKDOWN





Where is your primary residence?

Answered: 221 Skipped: 1

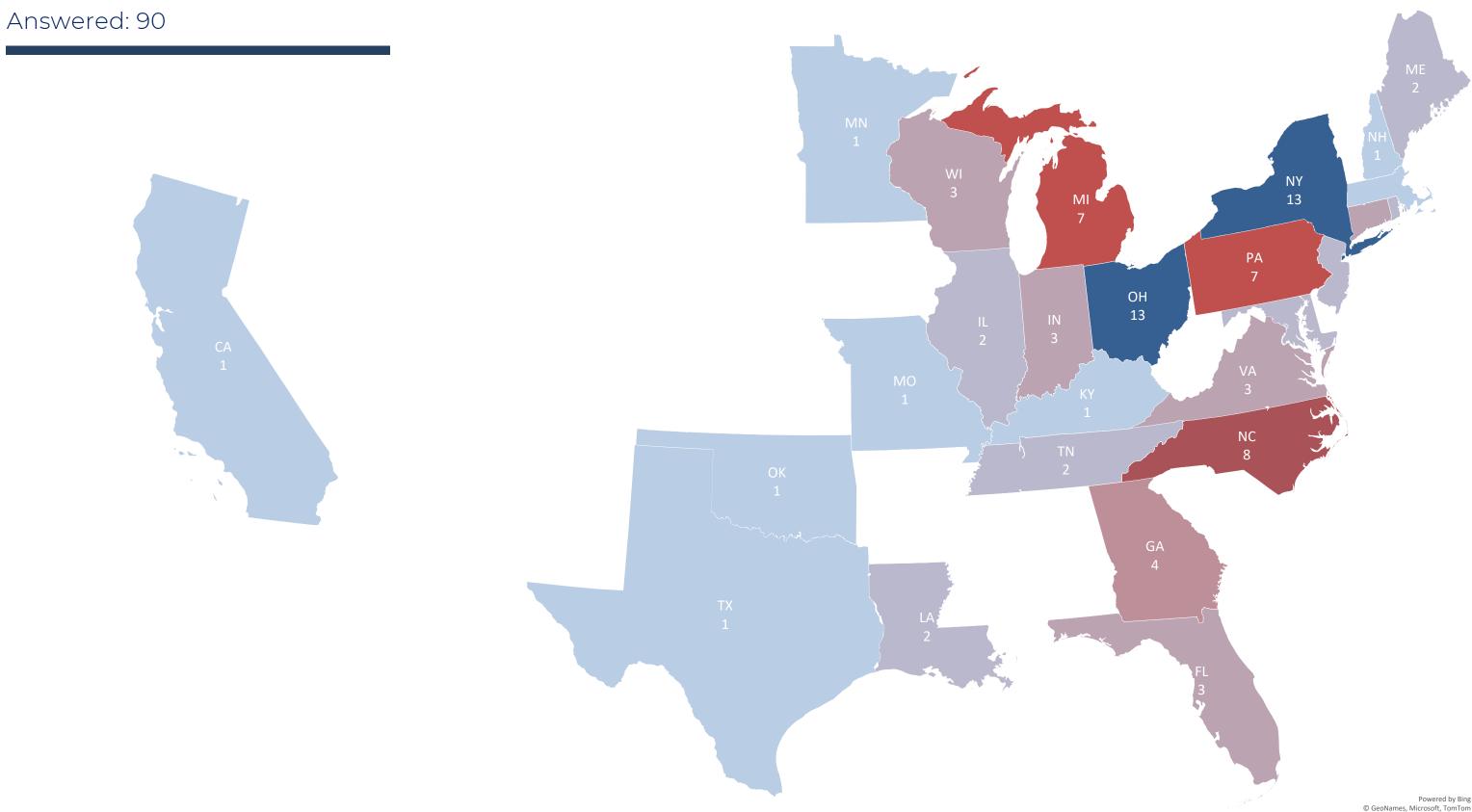


SUSCB CENTER FOR EVENT MANAGEMENT AND HOSPITALITY TRAINING

Hilton Head Island 27%

> Within 50 miles of Hilton Head Island (Bluffton, Hardeeville, Beaufort, Savannah) 18%

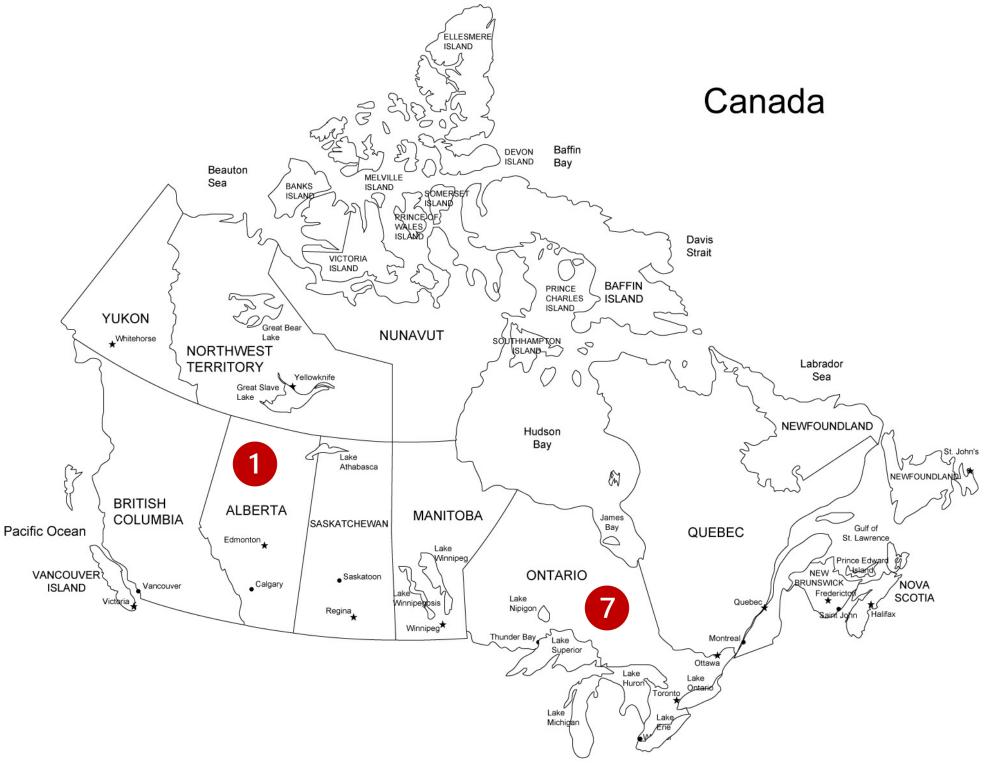
Other U.S. Location



Outside the Country

Answered: 16

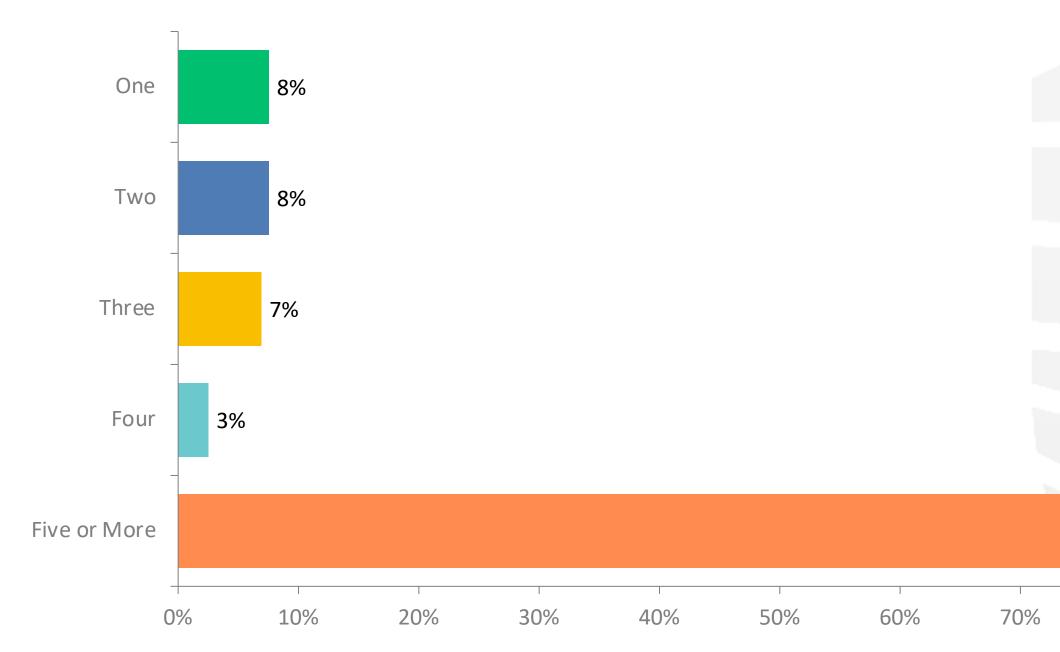


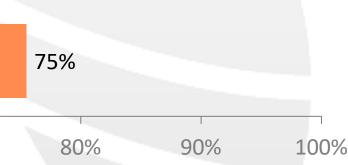




Including this visit, how many trips have you taken to Hilton Head?

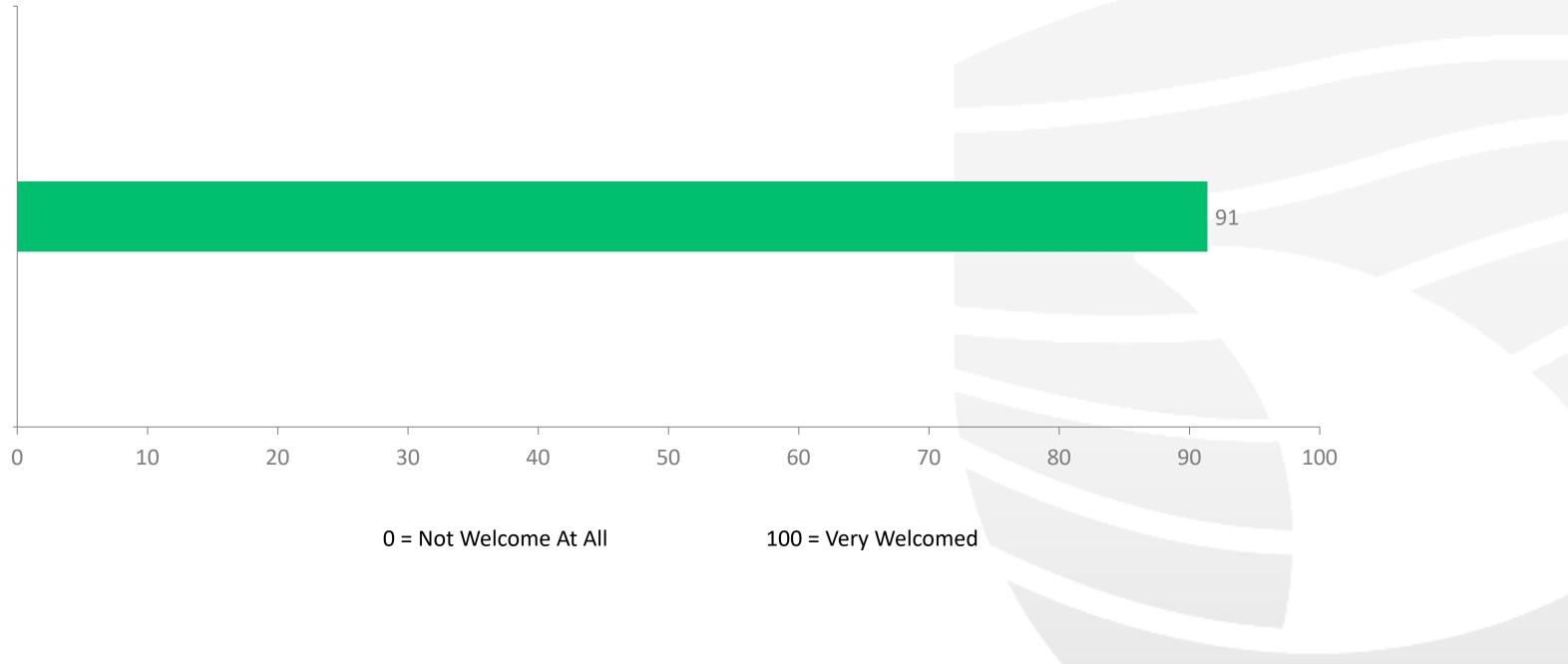
Answered: 159 Skipped: 63





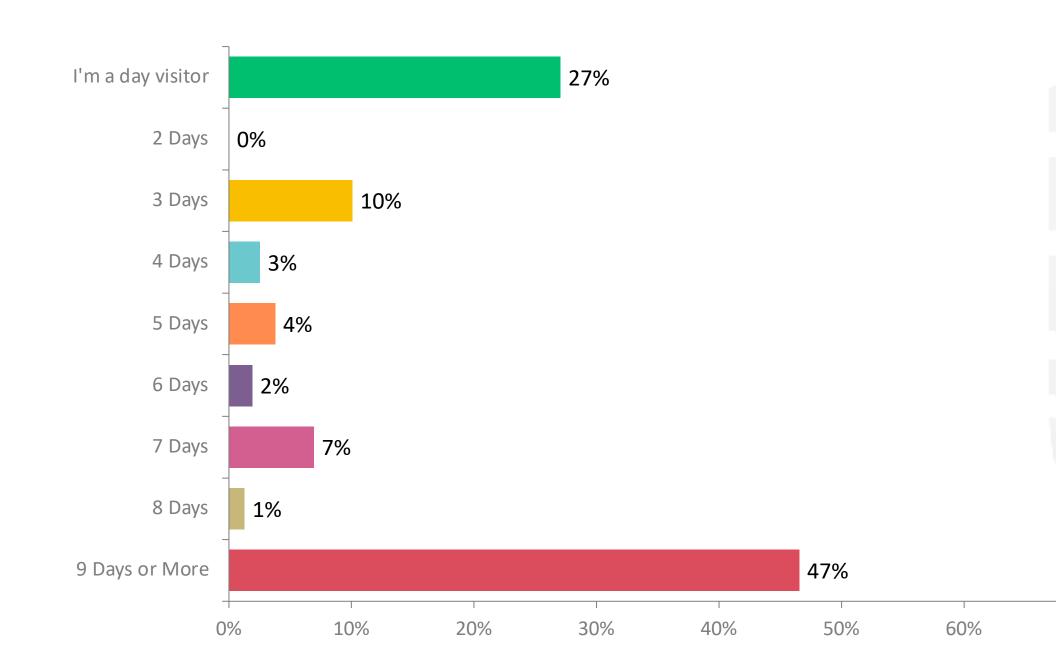
How welcome do you feel on Hilton Head Island as a destination?

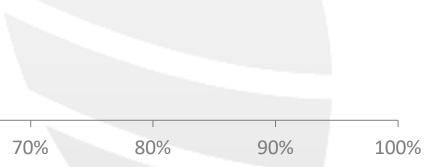
Answered: 152 Skipped: 70



How many days do you intend to stay in Hilton Head?

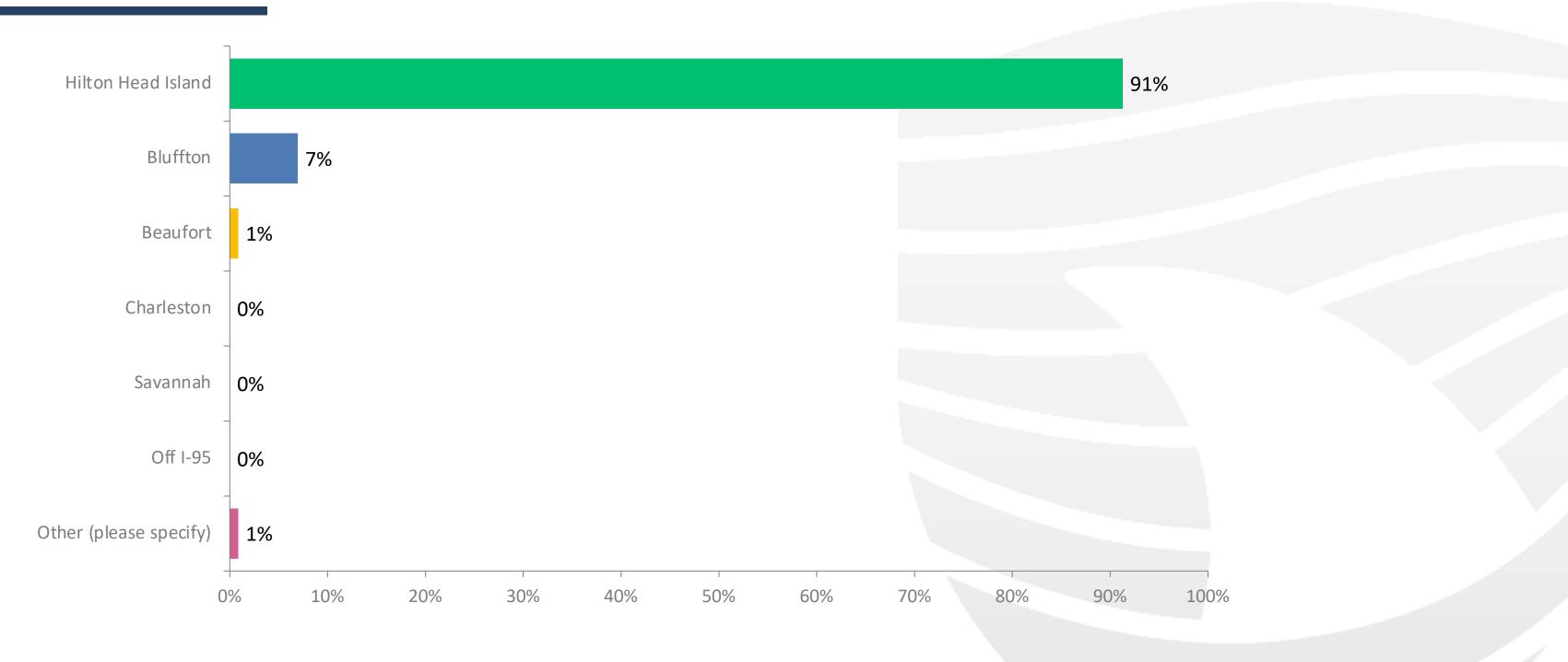
Answered: 159 Skipped: 63





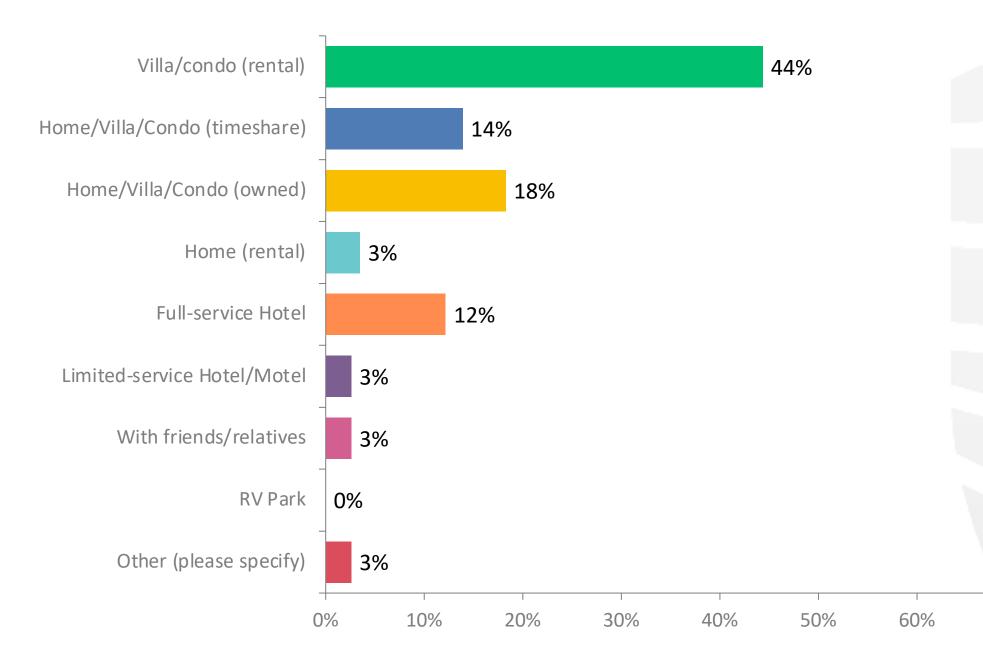
Where are you staying on this overnight trip?

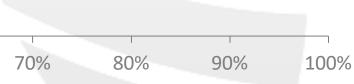
Answered: 115 Skipped: 107



What type of accommodations will you be using while visiting?

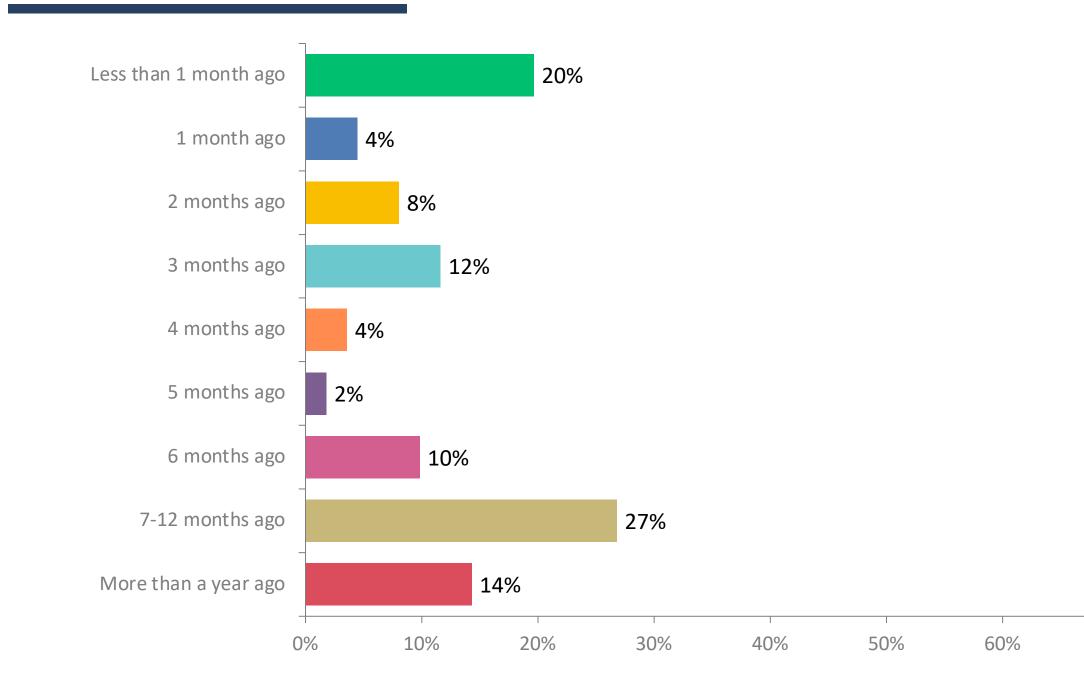
Answered: 115 Skipped: 107

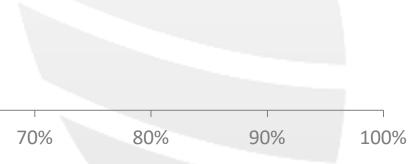




How many months in advance did you book this trip?

Answered: 112 Skipped: 110





How influential was the 2023 Darius Rucker Intercollegiate when planning your trip to Hilton Head?

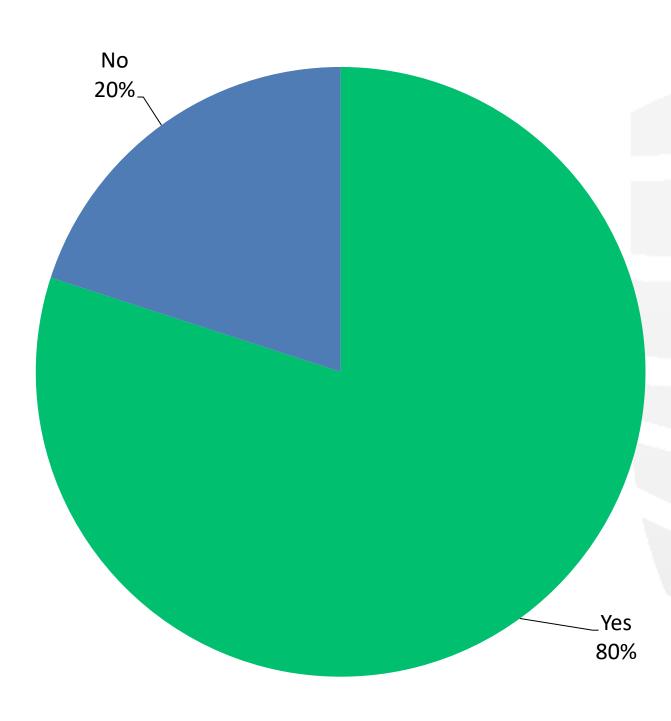
Answered: 112 Skipped:110

EXTREMELY INFLUENTIAL	VERY INFLUENTIAL	MODERATELY INFLUENTIAL	SLIGHTLY INFLUENTIAL	
22.00%	11%	18%	16%	
25	12	20	18	

NOT AT ALL INFLUENTIAL	WEIGHTED AVERAGE
	AVENAGE
33%	2.73
37	

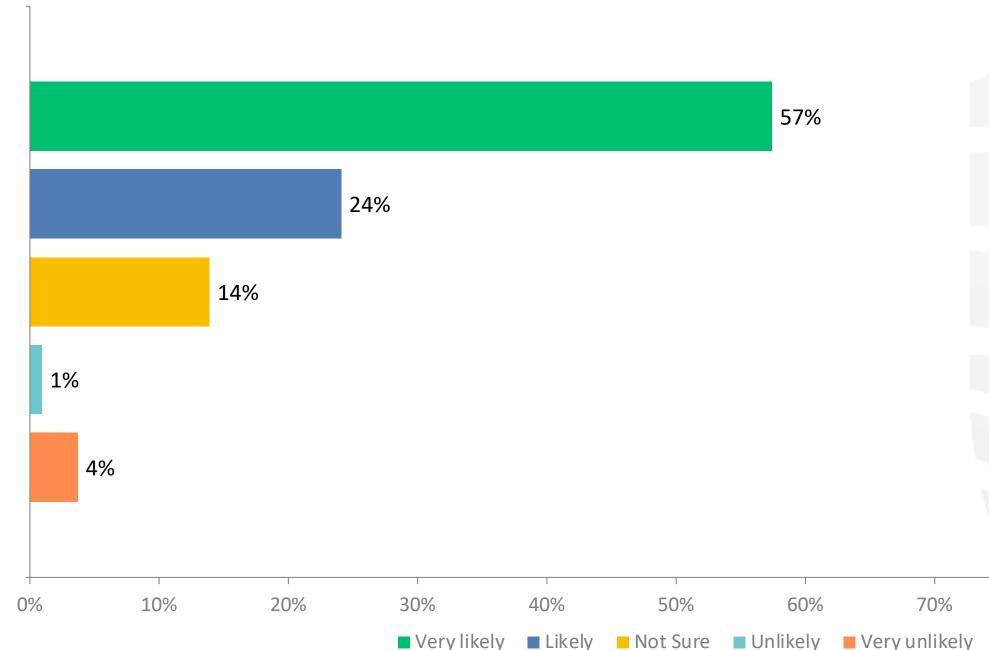
Would you have visited the Hilton Head area AT THIS TIME had this tournament not been held?

Answered: 105 Skipped: 117



How likely are you to return to Hilton Head when the when the Darius Rucker Intercollegiate is NOT OCCURRING??

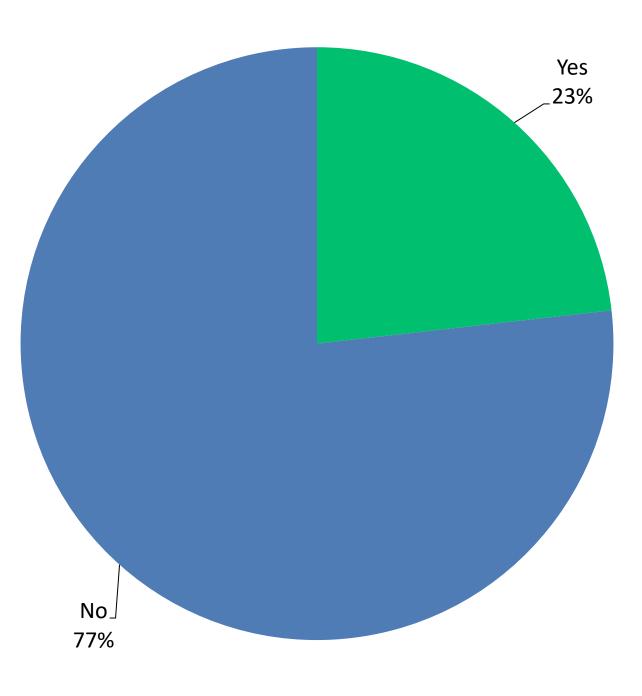
Answered: 108 Skipped: 114



80%	90%	100%

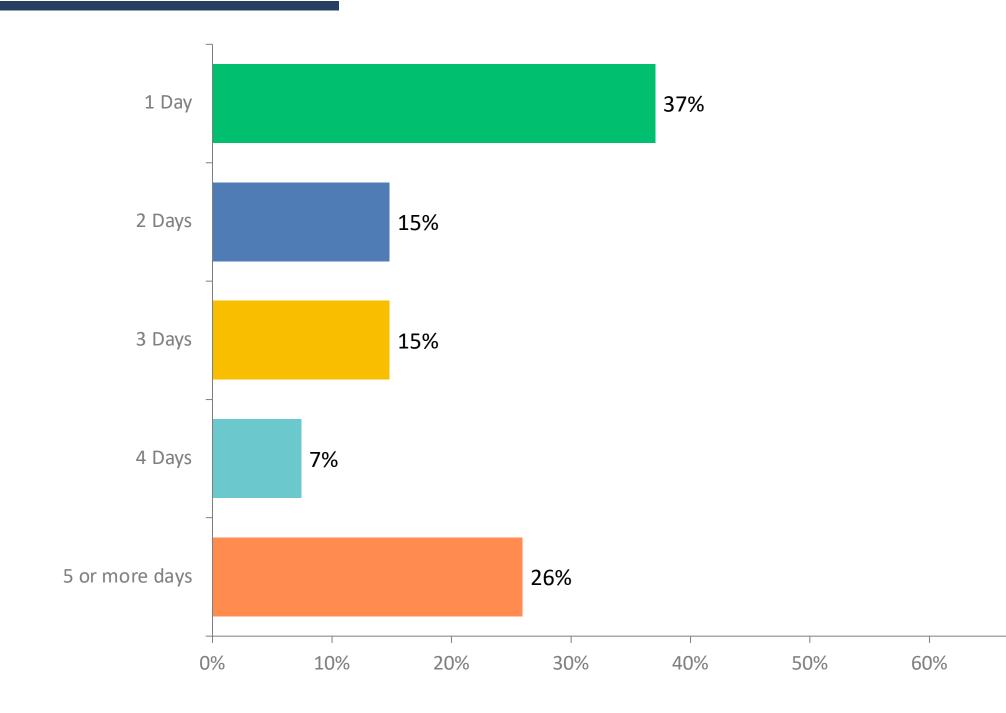
Did you extend your visit in the Hilton Head area to attend this festival?

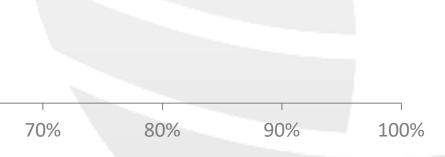
Answered: 112 Skipped: 110



How many additional days are you staying because you wanted to attend this tournament?

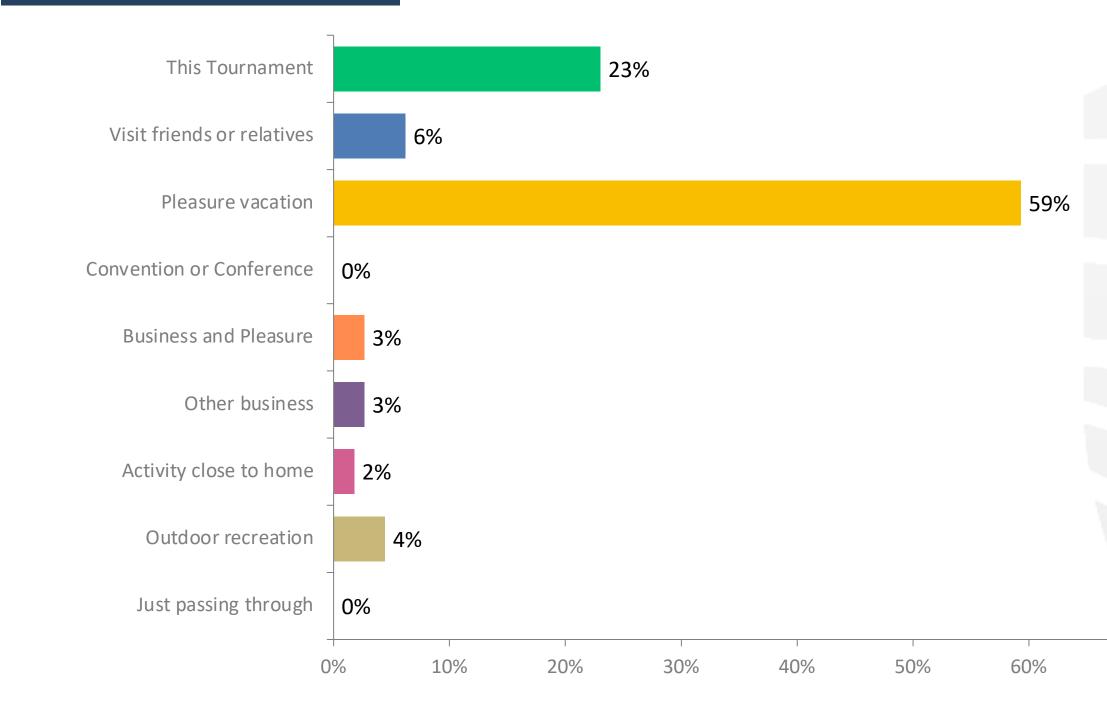
Answered: 27 Skipped: 195

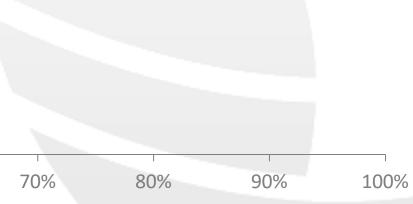




What was the primary reason for this visit to Hilton Head Island?

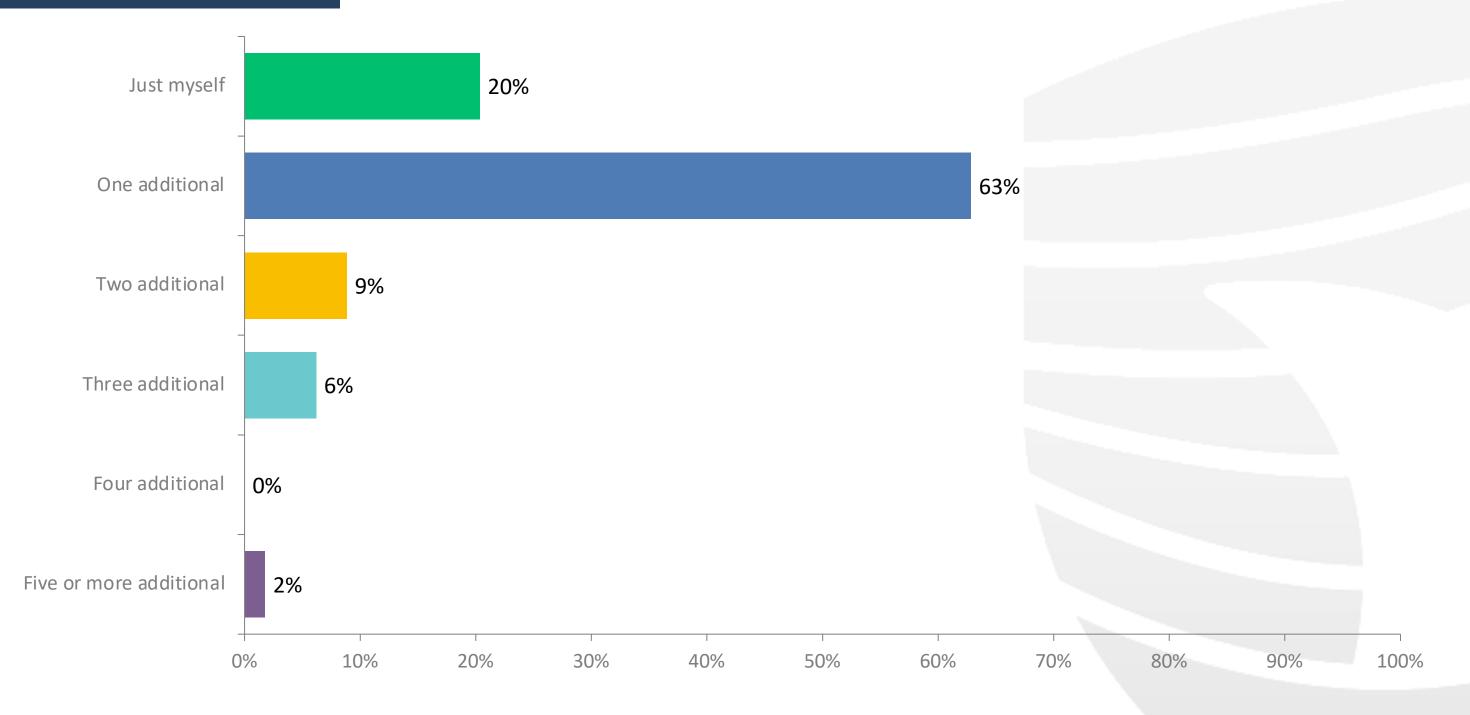
Answered: 113 Skipped: 109





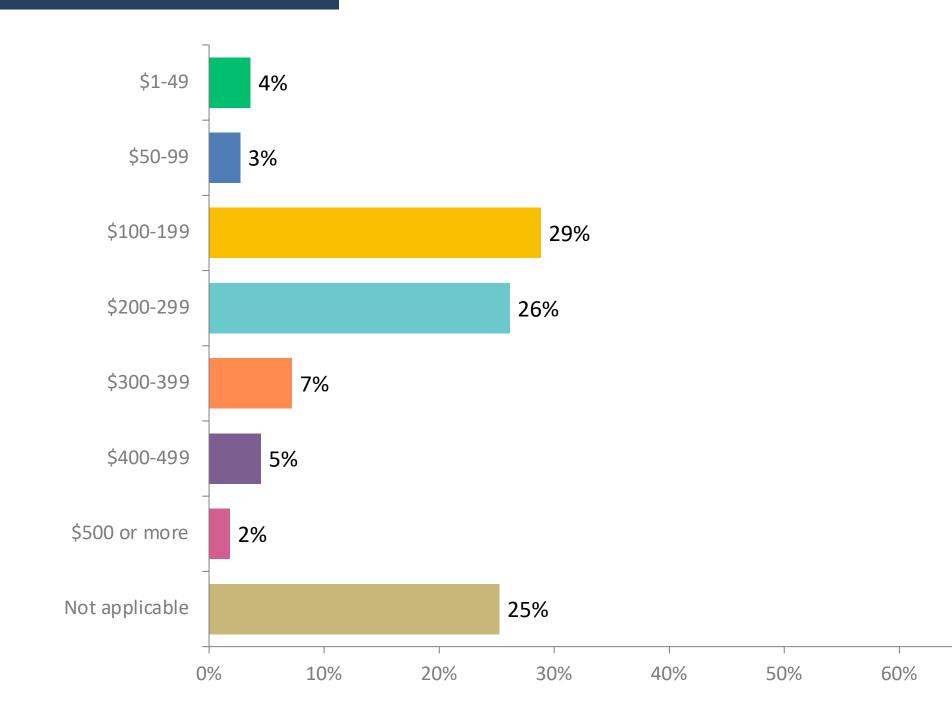
How many people are you financially responsible for during this trip?

Answered: 113 Skipped: 109



Approximately, how much will you spend on lodging PER NIGHT?

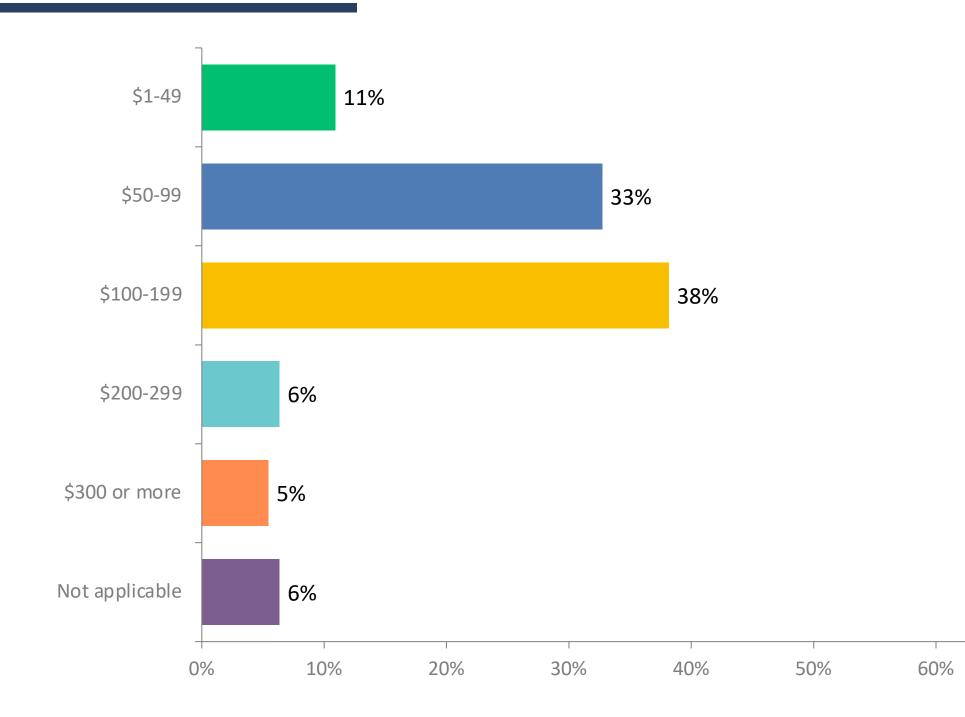
Answered: 111 Skipped: 111



70%	80%	90%	100%

Approximately, how much will you spend on restaurant dining PER DAY?

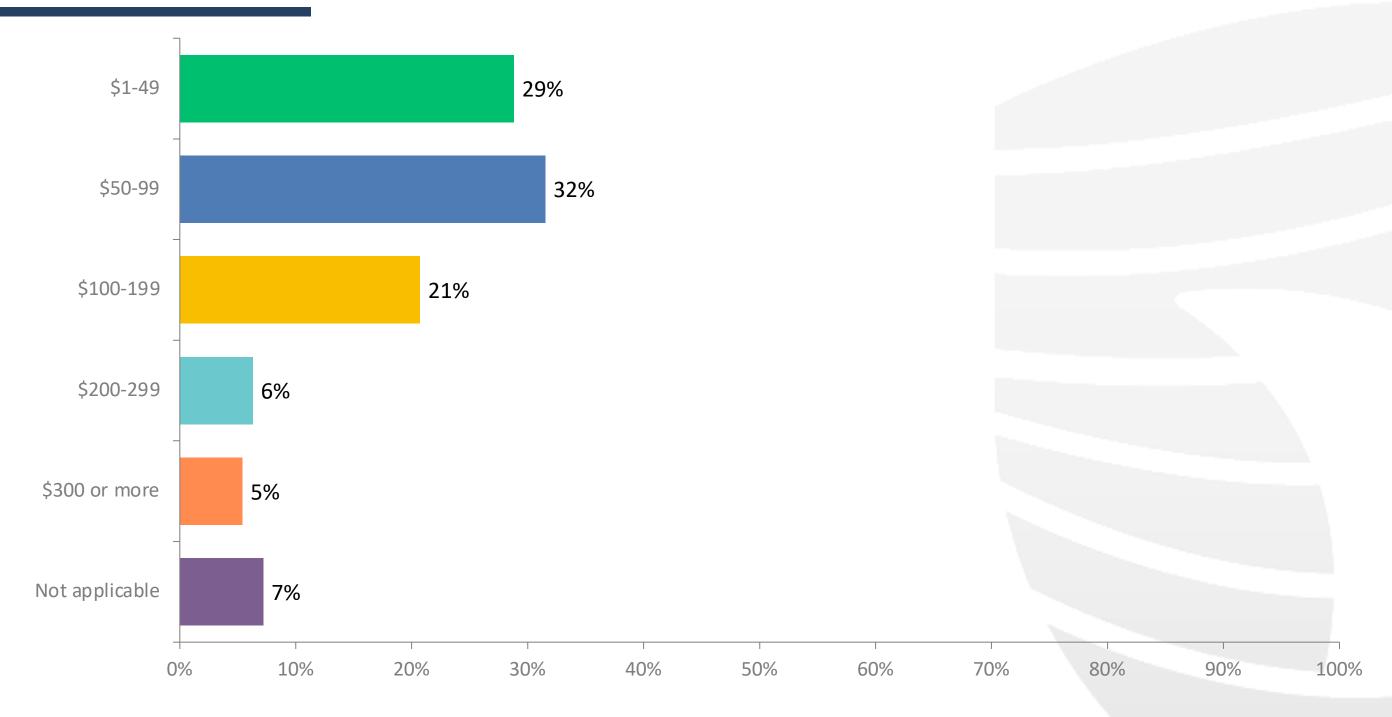
Answered: 110 Skipped: 112



70%	80%	90%	100%

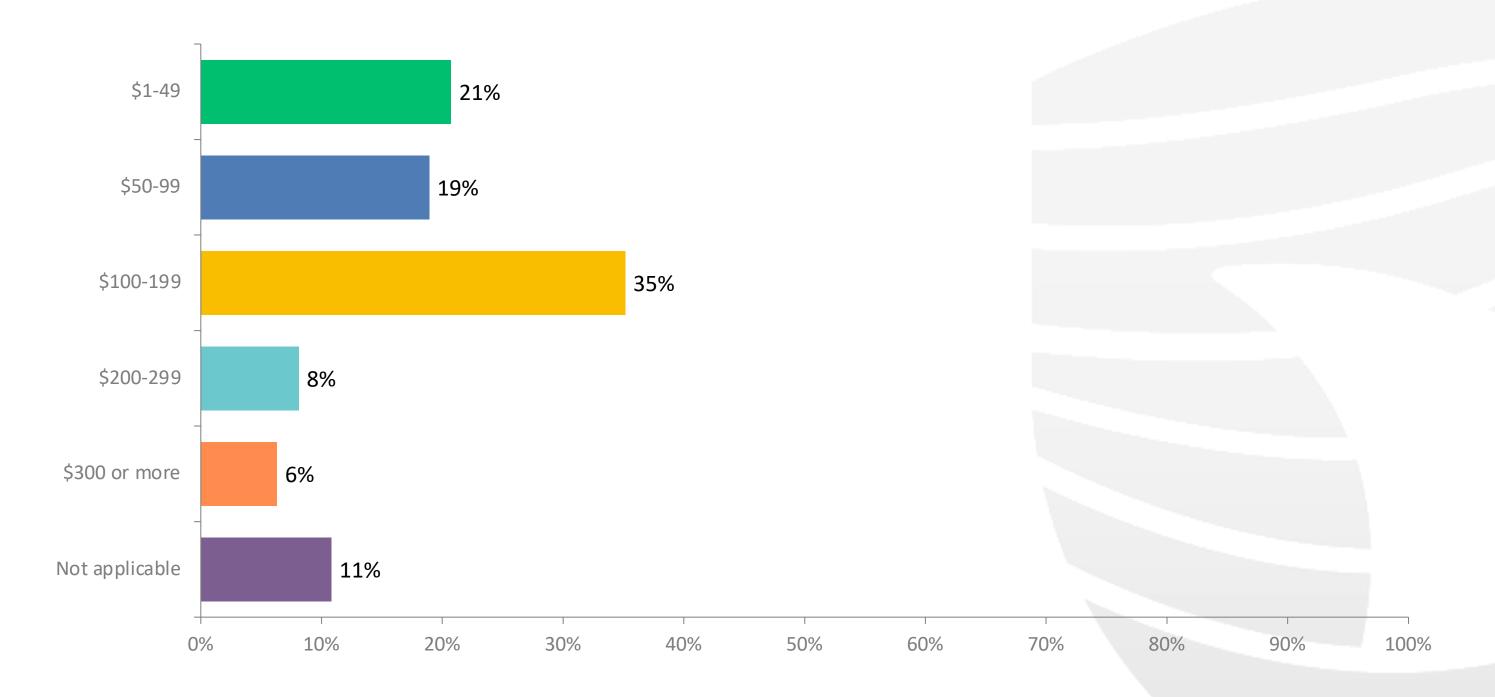
How much do you think you'll spend on retail purchases PER DAY (i.e. gifts, souvenirs, etc.?)

Answered: 111 Skipped: 111



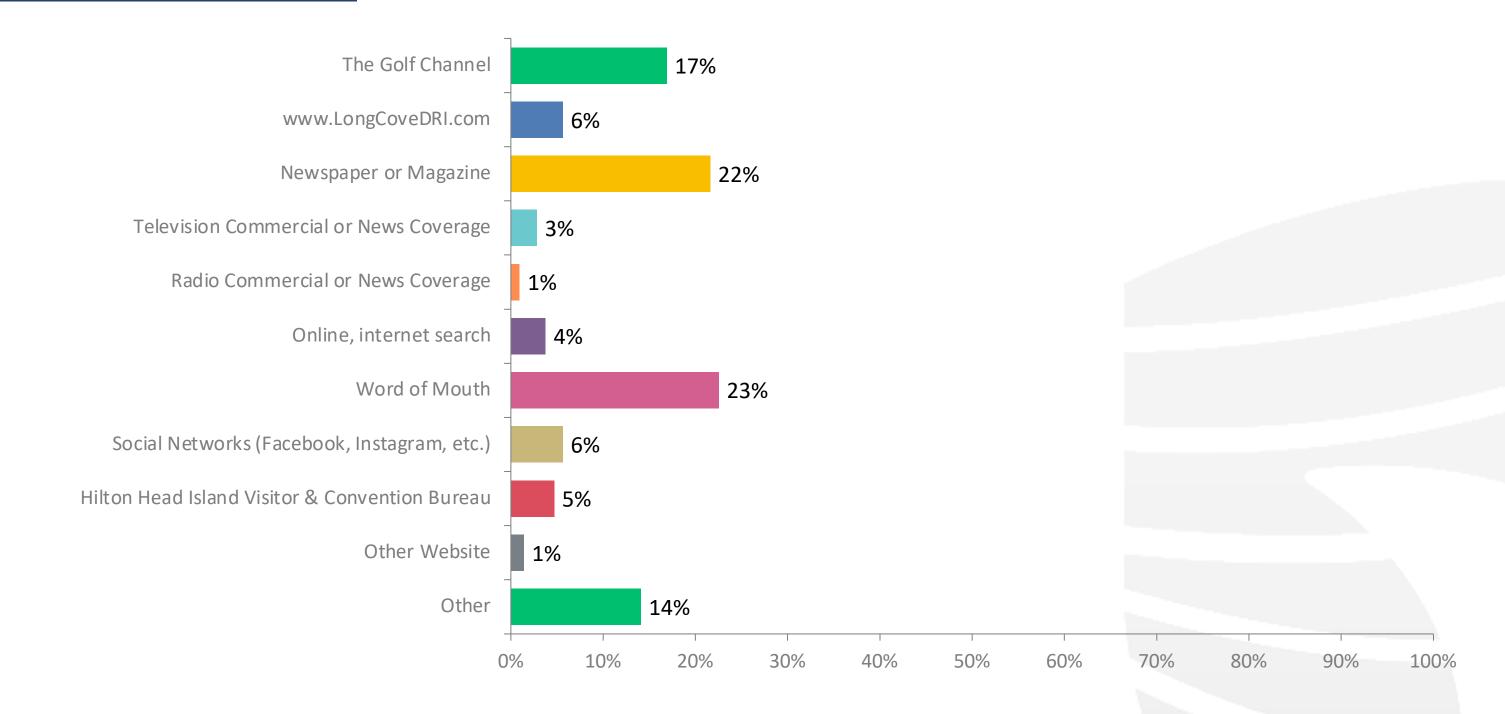
Approximately, how much will you spend on recreation (i.e., golf, bicycling, etc.) PER DAY?

Answered: 111 Skipped: 111



How did you first learn of the tournament?

Answered: 213 Skipped: 9



How would you rate the following tournament characteristics?

Answered: 211 Skipped: 11

VERY POOR	POOR	AVERAGE	GOOD	VERY GOOD	WEIGHTED AVERAGE
0%	0%	2%	8%	90%	4.89
0	0	4	16	190	
0.5%	2%	13%	24%	60%	4.41
1	5	27	49	125	
1%	0%	7%	28%	64%	4.54
2	0	13	53	120	
0.5%	1%	7%	20%	71%	4.59
1	3	15	42	147	
	0% 0 0.5% 1 1% 2 0.5%	0% 0% 0 0 0.5% 2% 1 5 1% 0% 2 0 0.5% 1%	0% 0% 2% 0 0 4 0.5% 2% 13% 1 5 27 1% 0% 7% 0.5% 1% 7%	0% 0% 2% 8% 0 0 4 16 0.5% 2% 13% 24% 1 5 27 49 1% 0% 7% 28% 0.5% 1% 7% 20%	0% 0% 2% 8% 90% 90% 90% 90% 90% 90% 90% 190 125 125 125 125 120

How would you rate the following tournament characteristics?

Answered: 211 Skipped: 11


	VERY POOR	POOR	AVERAGE	GOOD	VERY GOOD	N/A	WEIGHTED AVERAGE
Quality of Food You	0%	1%	2%	13%	48%	36%	4.68
Purchased	0	2	5	27	100	76	
Value of Food Items per	0%	0%	6%	14%	45%	35%	4.61
Purchase	0	0	12	29	94	73	
Quality of Beverage You	0%	0%	3%	16%	46%	35%	4.66
Purchased	0	0	7	33	97	73	
Value of Beverage per	0%	0%	7%	16%	42%	35%	4.54
Purchase	0	0	14	34	87	72	



How likely are you to return to next year's tournament and recommend the tournament to friends?

Answered: 210 Skipped: 12

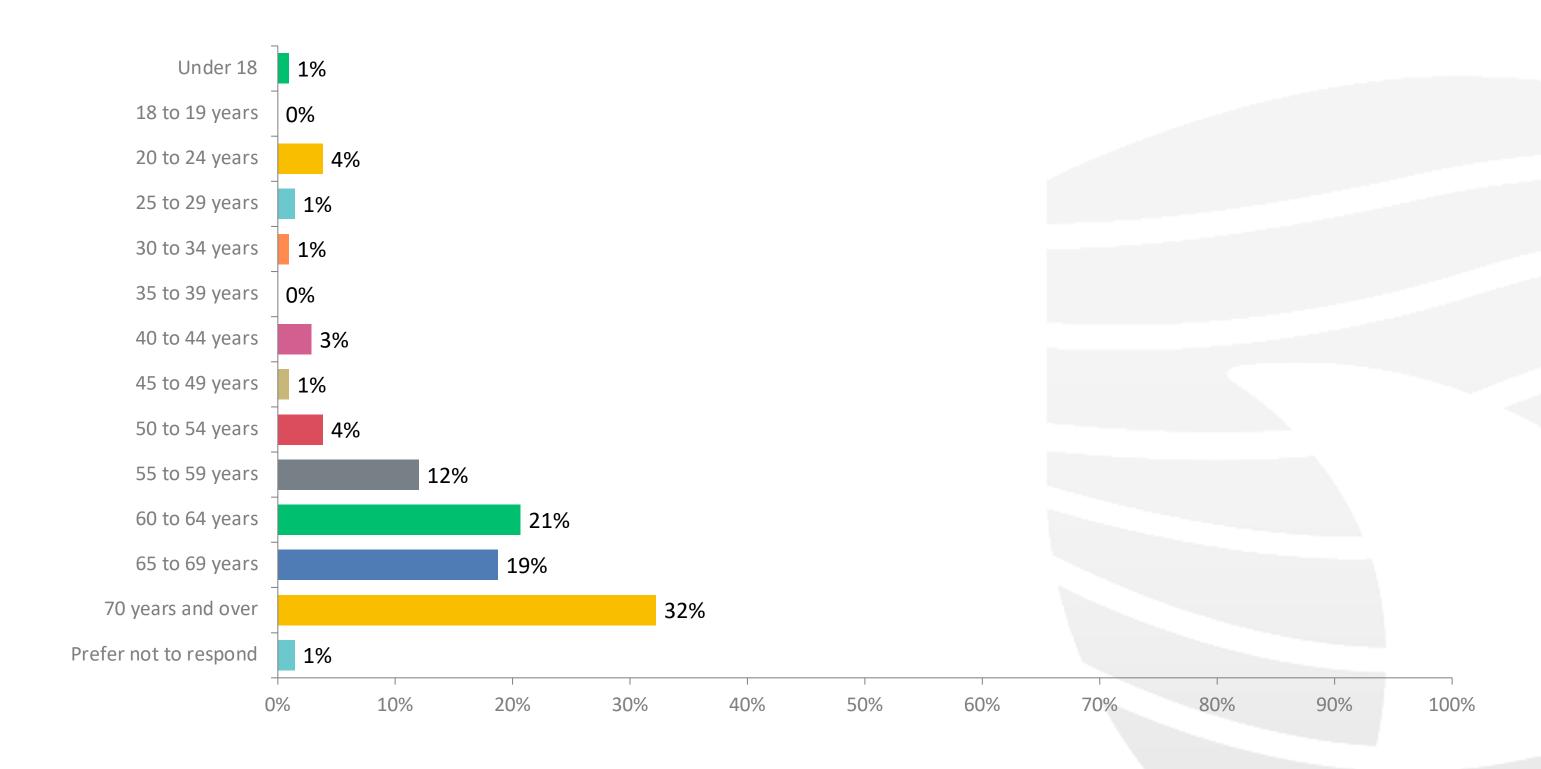
	EXTREMELY UNLIKELY	UNLIKELY	MODERATE	LIKELY	EXTREMELY LIKELY	WEIGHTED AVERAGE
Return to next year's tournament	2% 4	2% 4	8% 17	26% 55	62% 130	4.44
Recommend the tournament to friends	4% 8	1% 2	5% 11	23% 46	67% 135	4.48





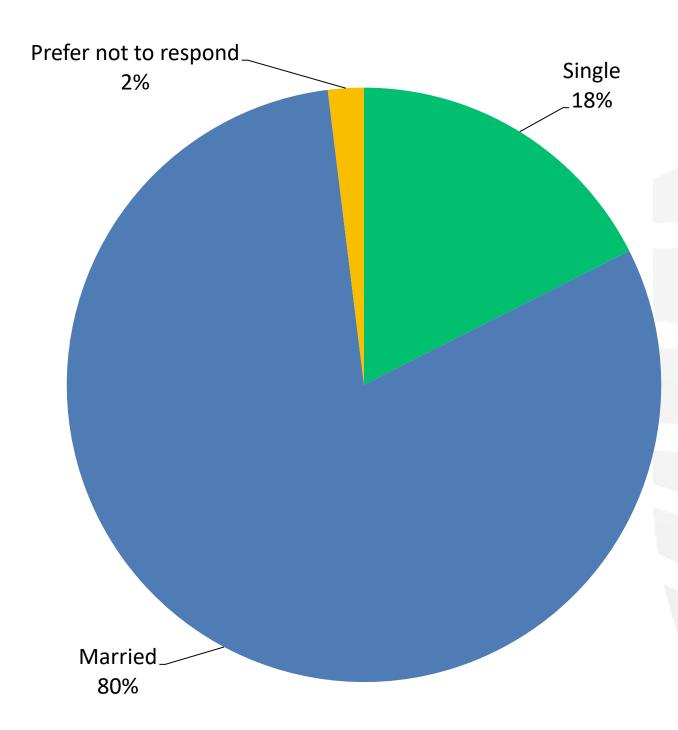
Indicate your age below.

Answered: 208 Skipped: 14



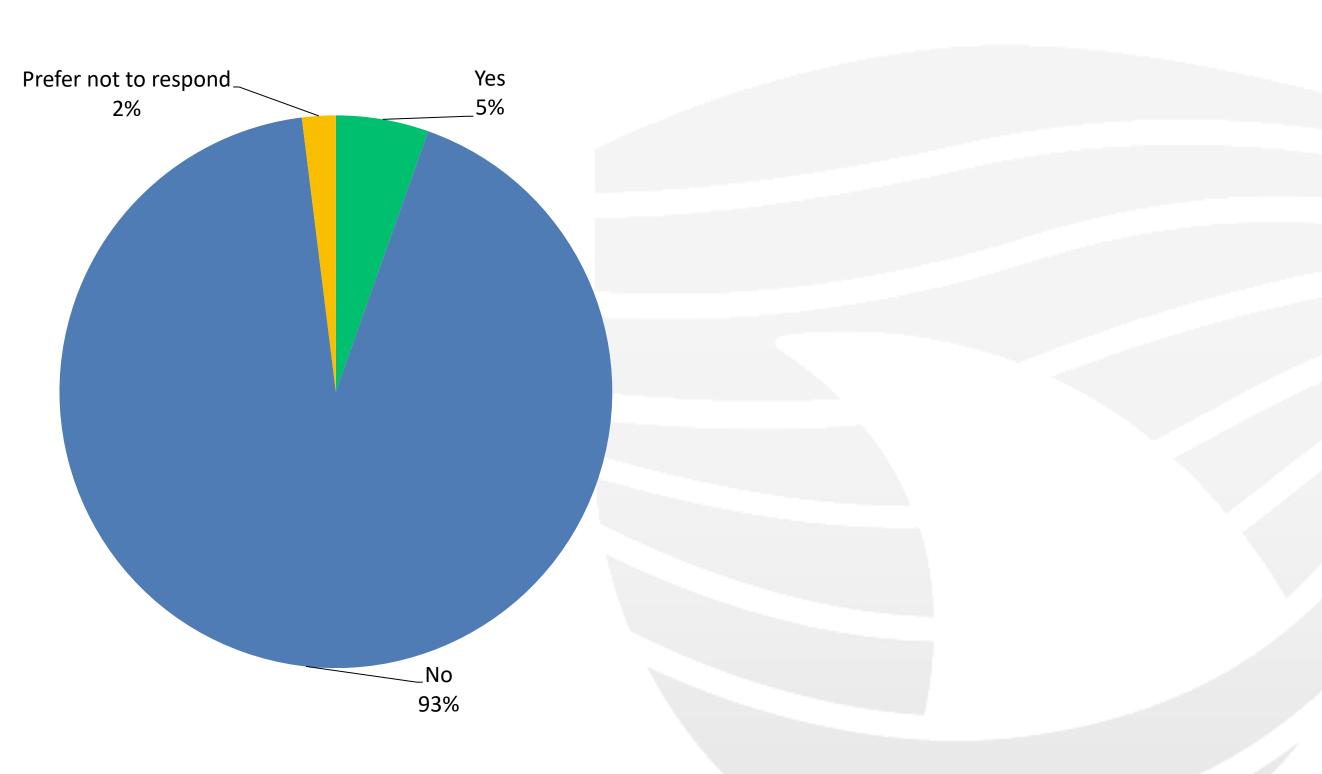
Please indicate your marital status.

Answered: 205 Skipped: 17



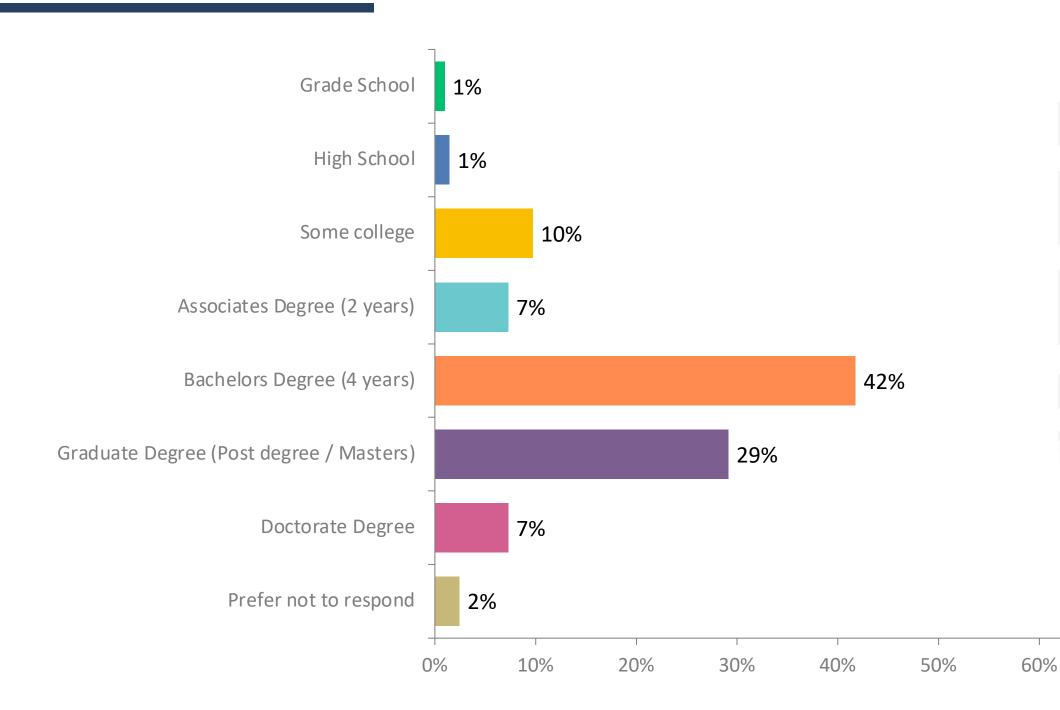
Do you have any children under 18 living at home?

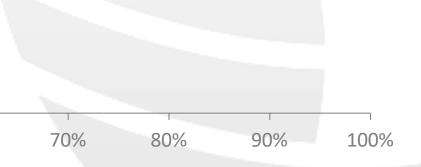
Answered: 203 Skipped: 19



Please indicate your highest level of education.

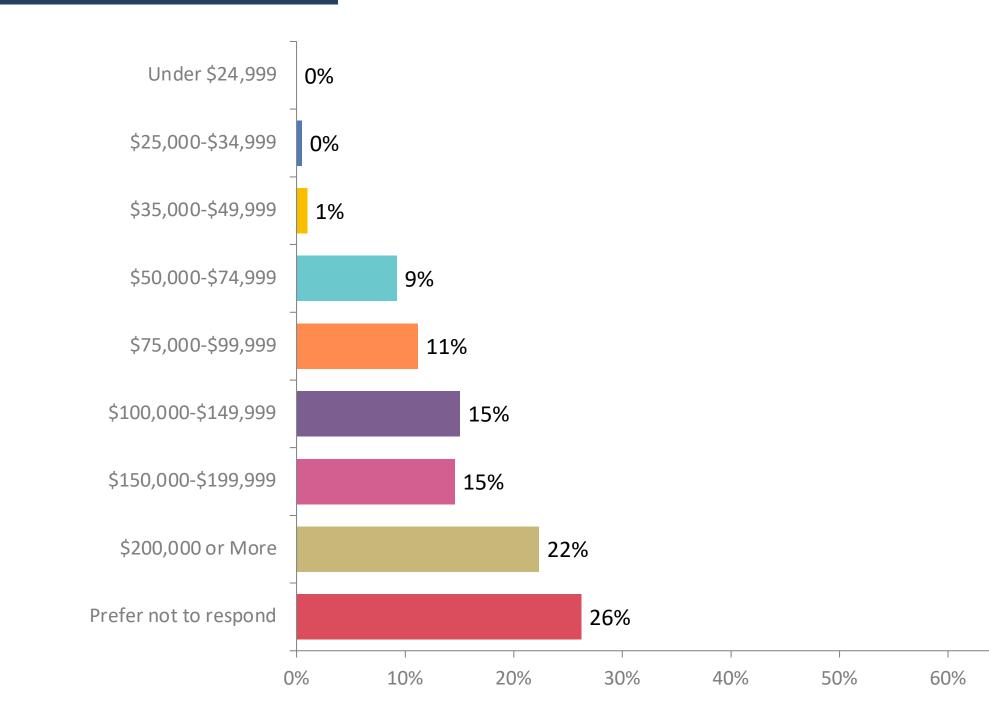
Answered: 206 Skipped: 1





Which of the following includes your annual household income?

Answered: 206 Skipped: 16



USCB CENTER FOR EVENT MANAGEMENT AND HOSPITALITY TRAINING

70% 80% 90% 100%

Profile of Attendees

Represent 28 states and Canada, majority from eastern North America

They like Darius Rucker, Golf, and Long Cove Club

Aged 55+ (52%)


Married

No young children at home

College-educated

Annual Income >\$100,000 (52%)





Additional Comments

Answered: 82

Keep time s experience Great tournament^t better Great job N Fun Great Thank Well day nice love tournament Awesome Dariuslong cove

- Pleasant event
- Spectator seat rentals
- Awesome fantastic all my neighbors love it and I can't wait to volunteer next year.
- Very well done
- Great tournament would've miss it,
- Great!,
- On the 1st day the snack bar ran out of sausage and peppers. On the 3rd day, there were no DRI men's caps. Otherwise no complaints - great job.
- I love this tournament
- Wonderful location and course
- Keep the tourney here at long cove
- Super
- Great organization. Beautiful setting.
- Great job
- Great tournament, great golf, fan, sports experience
- We love Darius!
- Love the tournament for Long Cove
- Beautiful setting,
- Keep the tournament coming to LONG COVE CLUB....EXCELLENCE in every respect and most welcoming members
- **Outstanding experience**
- GreaT event
- Go Dawgs!

- Excellent event
- Need garbage cans along course
- Great tournament
- Less biting bugs please
- Another food/drink station "out" on the course. Also, obviously parking arrangements have to be reworked.
- Great job organizing.
- Great tournament
- Great!
- great event thank you
- Make the Golf Channel provide better coverage
- I feel bad because some of the players and teams can't compete with the big dogs financially. You should have a fund raiser to help support these teams and players .
- Great job!
- Fun
- This is great, thank you
- Thank you
- Love coming to the tournament. Look forward each yr.
- Great tournament
- Nice job Thank you long cove
- Great tournament
- Fun tounament
- Great time. My tears don't fall like rain. LOL
- Survey person, Abby was delightful while we spent minutes completing this.

- Happy to be here, by chance, during the tournament. We watch college golf on tv an
- Great
- Everything is great as it is!
- Great tournament
- Keep up the good work!
- Love coming to HHI for the Darius Rucker.
- You are doing an excellent job in my opinion.
- Very nice tournament
- Fun
- Thank you for a wonderful experience and the support of our young people in this a
- Great tournament
- Long survey!
- Cool time and fun tournament
- Very nice event
- Thanks great event
- Great
- Thank you
- Thanks for all y'all
- More food
- Lovin it
- Good event
- Well run

nd it's even better in person	
area	

- Perfect
- Awesome tournament
- Fun time
- First class event
- Having the water stations along the course and Darius needs to come out incognito
- Awesome!
- Love that his is free, my kids golf thru the First Tee and thus is a great opportunity for them to see golf tournament they could participate in one day.
- Thanks,
- Awesome
- Fun day here
- Great value
- Great tournement and great weather
- Very good
- Will enjoy!!
- Well done
- Great event
- Great tournament; awesome for college golf & for women's golf



2024 DRI Projected Budget

	Qty #	Amount	Total	Totals
Entry Fees				
Team Entry Fees	15	\$4,500	\$67,500	
Team Entry Fee - Arkansas	1	\$2,500	\$2,500	
Team Entry Fee - USC	1	\$4,250	\$4,250	
Entry Fee Individual Player/Coach 1	2	\$300	\$600	
Entry Fee Individual Player/Coach 2	2	\$300	\$600	
				\$75,450
Sponsors				
Titanium Sponsorship	1	\$25,000	\$25,000	
Diamond Sponsorship	2	\$10,000	\$20,000	
Platinum Sponsorship	4	\$5,500	\$22,000	
Players Fund	1	\$7,500	\$7,500	
Official Hotel	1	\$10,000	\$10,000	
Gold Sponsorship	8	\$3,000	\$24,000	
Silver Sponsorship - Concert Tickets	16	\$1,500	\$24,000	
Silver Sponsorship - Other Packages	10	\$1,500	\$15,000	
Total Sponsor Revenue				\$147,500
Concert Ticket Sales to LCC Members	50	\$250		\$12,500
ATAX Grant Request Category 1 - Marketing & Advertising				\$50,000
ATAX Grant Request Category 5 - Public Transportation (<i>Reimbursable at 72% Tourist Rate</i>)				\$6,653
TOTAL REVENUE:				\$292,103
Sponsor Package Tickets				

Heritage Grounds Tickets	16	\$250	\$4,000	
Arts Center Tickets	18	\$55	\$990	
				\$4,990
Concert				
Arts Center of Coastal Carolina Rental	/Labor/Fees		\$13,000.00	
Band/Crew at Sonesta Resort	/		\$2,000.00	
Band - Darius Productions Costs & Re	ntals		\$32,000.00	
Pre-Concert Reception at Arts Center	(SERG)		\$13,000.00	
Pre-Concert Reception at Arts Center			\$9,000.00	
Backstage Catering for Band (SERG)			\$2,500.00	
Snacks/supplies purchased by H & H t	for Band		\$1,000.00	
After Show Food for Band			\$600.00	
Security at Arts Center via Coastal Sec	urity		\$600.00	
				\$73,700
Housing				
	16	¢0.750	¢ 11.000	
Team Housing - Rentals	10	\$2,750	\$44,000	\$44,000
				\$447777777777777
Sponsor Appreciation Party				
Food (Including Service Charge)	200	\$68	\$13,600	
Beverage by Consumption			\$4,000.00	
Service Charge (20%)			\$2,650	
Estimated Tax			\$1,250	
				\$21,500
Team/Volunteer Meals				
Sunday Breakfast	175	\$24	\$4,200	
Sunday Lunch	175	\$24	\$4,200	
Players/Coaches Dinner	135	\$38	\$5,130	
Service Charge (20%)		_	\$2,706	
Estimated Tax			\$1,500	\$17,736
Monday Breakfast	175	\$24	\$4,200	
Monday Lunch	175	\$24	\$4,200	

Service Charge (20%)			\$1,680	
Estimated Tax			\$900	\$10,980
Tuesday Breakfast	175	\$24	\$4,200	
Tuesday Lunch	175	\$24	\$4,200	
Service Charge (20%)			\$1,680	
Estimated Tax			\$900	\$10,980
Wednesday Breakfast	175	\$24	\$4,200	
Wednesday Lunch	175	\$24	\$4,200	
Service Charge (20%)			\$1,680	
Estimated Tax			\$900	\$10,980
On Course Snacks for 4 days	4	\$500	\$2,000	
Estimated Tax			\$150	
Miscellaneous Snack Bar Charges			\$500	\$2,650
Total Food & Beverage Cos	t \$74,826			
Rules/Scoring				
GolfStat / Scoring Service	1	\$4,000	\$4,000	
Sonesta Hotel for GolfStat			\$1,000	
Sollesta Hotel for Golistat				
Sollesta Hotel for GoliStat				\$5,000
Team/Sponsor Gifts				\$5,000
	60	\$35	\$2,100	\$5,000
Team/Sponsor Gifts	60 50	\$35 \$75	\$2,100 \$3,750	\$5,000
Team/Sponsor Gifts Sponsor Gift				\$5,000
Team/Sponsor Gifts Sponsor Gift Uniform Pieces for Top Sponsors	50	\$75	\$3,750	\$5,000
Team/Sponsor Gifts Sponsor Gift Uniform Pieces for Top Sponsors Player/Coach Gifts	50 130	\$75 \$25	\$3,750 \$3,250	\$5,000
Team/Sponsor Gifts Sponsor Gift Uniform Pieces for Top Sponsors Player/Coach Gifts Gifts for Players Fund Donations	50 130 75	\$75 \$25	\$3,750 \$3,250 \$1,125	\$5,000
Team/Sponsor Gifts Sponsor Gift Uniform Pieces for Top Sponsors Player/Coach Gifts Gifts for Players Fund Donations Tournament Trophies	50 130 75 8	\$75 \$25 \$15	\$3,750 \$3,250 \$1,125 \$2,500	\$5,000

Miscellaneous				
Gratuity for Bag Drop Personnel	1	\$1,200	\$1,200	
Sonesta - Room for Ashley's Interns			\$1,000	
Reimbursements			\$1,000.00	
Rules Handouts			\$500.00	
Bleachers/Seating - Budget Placeholder/Cost Unknown Yet		\$5,000.00		
				\$8,700
Spectator Survey				
USCB Crowd Survey	1	\$1,500	\$1,500	
Survey Giveaway	250	\$5	\$1,250	
				\$2,750
Parking/Shuttle				
Cost of 2 Spectator Parking Shuttles	\$3,080	3	\$9,240	
				\$9,240
Marketing/Advertising				
ATAX Reimbursement Grant				\$50,000
		Tot	al Expenses	\$289,131
				b -
Revenue vs. Expenses - Differential				\$2,972

2024 Sponsorship Budget	#	Cost	Total	2023
Titanium Sponsorship	1	\$25,000	\$25,000	1
Diamond Sponsorship	2	\$10,000	\$20,000	2
Platinum Sponsorship	4	\$5,500	\$22,000	4
Players Fund	1	\$10,000	\$10,000	\$6,700
Official Hotel	1	\$10,000	\$10,000	1
Gold Sponsorship	8	\$3,000	\$24,000	8
Silver Sponsorship - Concert Tickets	16	\$1,500	\$24,000	16
Silver Sponsorship - Other Packages	10	\$1,500	\$15,000	7
Total Sponsor Revenue	43		\$150,000	40 / \$132,450

Cost of Silver Sponsorship = \$1,500

With Concert Tickets	\$1,500	Profit	(Because we for the conce	1,0
Heritage Tickets	2	\$250	Total =	\$500
	\$1,500 \$500 \$1,000	Less Ti Profit	ckets	
Arts Center Tickets	6	\$55	Total =	\$330
	\$1,500 \$330 \$1,170	Less Ti Profit	ckets	

2023 Actuals Qty # Amount Total **Totals Entry Fees Team Entry Fees** \$67,500 \$4,500 15 Team Entry Fee - Arkansas 1 \$2,500 \$2,500 Team Entry Fee - USC \$4,250 \$4,250 1 Individual Entry Fee - Howard \$300 \$900 3 Additional F&B - Kentucky 2 \$600 \$300 Additional Housing Night - Kentucky 1 \$340 \$340 \$76,090 **Sponsors** Titanium Sponsorship \$25,000 \$25,000 1 **Diamond Sponsorship** 2 \$10,000 \$20,000 Platinum Sponsorship \$5,500 \$22,000 4 Players Fund \$7,200 1 \$7,200 Official Hotel 1 \$7,500 \$7,500 Gold Sponsorship 8 \$2,750 \$22,000 Silver Sponsorship - Concert Tickets 16 \$20,000 \$1,250 Silver Sponsorship - Heritage Tickets \$1,250 \$8,750 7 **Total Sponsor Revenue** \$132,450 Concert Ticket Sales to LCC Members 63 \$200 \$12,600 ATAX Reimbursement #1 \$41,433 Category 1 - Marketing & Advertising ATAX Reimbursement #2 \$2,402 Category 1 - Marketing & Advertising **ATAX Grant Request** Category 5 - Public Transportation \$3,442 (Reimbursable at 55.2%) Credit for Uniforms Purchased by Members \$180 **TOTAL REVENUE:** \$268,597

2023 Darius Rucker Intercollegiate

Heritage Tickets				
Heritage Grounds Tickets	16	\$225		\$3,600
Concert				
Arts Center of Coastal Carolina Rental/La	abor/Fees		\$10,909.00	
Fork Lift Rental & Remaining Balance			\$2,018.00	
Bus Driver's Hotel at Sonesta.	2	\$356	\$712.80	
Other Band/Crew at Sonesta	2	\$356	\$712.80	
Band - Darius Productions Costs & Renta	ls		\$31,643.55	
Pre-Concert Reception at Arts Center (SE	RG)		\$12,229.22	
Pre-Concert Reception at Arts Center (Be	verages)		\$8,625.84	
Backstage Catering for Band (SERG)			\$2,418.65	
Snacks/supplies purchased by H & H for	Band		\$733.75	
Mallory Mileage and Reimbursements			\$77.77	
After Show Food for Band - Giuseppi's			\$584.66	
Security at Arts Center via Coastal Security	ty		\$496.00	
				\$71,162
Housing				
Team Housing - Rentals	16		\$36,050	
Additional Night - Kentucky	1		\$336.60	
			÷330000	\$36,387
Sponsor Appreciation Party				
Food (Including Service Charge)	175	\$72	\$12,600	
Tax	, 0	.,	\$1,008	
Beverage by Consumption			\$3,989.25	
Tax			\$366	
			+0+4	\$17,963
Team/Volunteer Meals			<u> </u>	
Sunday Breakfast	175	\$25.20	\$4,410	
Sunday Lunch	175	\$25.20	\$4,410	
Players/Coaches Dinner	145	\$42	\$6,090	
Tax			\$1,246	\$16,156

Monday Breakfast	175	\$25.20	\$4,410	
Monday Lunch	175	\$25.20	\$4,410	
Tax			\$759	\$9,579
Tuesday Breakfast	175	\$25.20	\$4,410	
Tuesday Lunch	175	\$25.20	\$4,410	
Tax			\$759	\$9,579
Wednesday Breakfast	175	\$25.20	\$4,410	
Wednesday Lunch	175	\$25.20	\$4,410	
Tax			\$759	\$9,579
On Course Snacks for 4 days	4	\$400	\$1,600	
Tax			\$125	
Miscellaneous Snack Bar Charges			\$346	\$2,071
Total Food & Beverage Cost	\$64,926			
Rules/Scoring				
GolfStat / Scoring Service	1	\$3,833	\$3,833	
Sonesta Hotel for GolfStat			\$891	
				\$4,724
Team/Sponsor Gifts				
Sponsor Gift - Silver Frames	60	\$31	\$1,977	
Silver Frame Sample Order			\$114.95	
Player/Coach DRI Pom Hats	168	\$10.15	\$1,705.20	Includes shipping
Player/Coach DRI Scarves	168	\$13.15	\$2,209.20	Includes shipping
Navy Vests for Mike Schlotman	12	\$53	\$651.21	Includes shipping
Additional Navy Vests for Schlotman	2	\$53	\$106.00	
Additional Navy Vests for Schlotman	3		\$173.11	
Tournament Trophies			\$2,387	Includes shipping
Imperial Volunteer/Team Hats/Visors	127	\$15.50	\$2,738.59	Includes shipping
Imperial Volunteer Push On Visors	5	\$15.50	\$80.35	Includes shipping
Uniforms for Sizing \$270.76-\$257.50			\$13.26	
Levelwear Volunteer Uniform Jackets	78	\$46	\$3,701.39	Includes shipping
Golf Shop Transfers for Volunteers			\$256.31	

				\$16,114
Miscellaneous	<u> </u>			
Gratuity for Bag Drop Personnel	1	\$1,180	\$1,180	
Reimbursements to Bob - Scoreboard		φ1,100	\$1,100	
		¢0.750	-	
Long Cove Club Golf Course Usage Fee Sonesta - Room for Ashley's Interns	1	\$3,750	\$3,750	
•	<u> </u>		\$891	
Golf Balls for Players Fund Donations DRI Tee Markers for Golf Course	<u> </u>		\$955.00	
			\$267	
Golf Flags for Holes	<u> </u>		\$541.33	
Flag Poles for Back Patio/Golf Channel	_		\$1,020.60	
Flagpole rings to hold flags	_		\$90.05	
Update DRI Clubhouse Plaque			\$190.00	
Mailing \$85.17+\$80.52+\$61.44+\$62.19			\$289.32	
Reimbursements to Mallory - Misc.			\$33.96	
Reimbursements to Mallory - Misc.			\$14.54	
Reimbursements to Mallory - Misc.			\$6.19	
Reimbursements to Mallory - Misc.			\$13.23	
Reimbursement to Mallory for Badge Su	pplies		\$32.48	
Cash Box for Snack Bar			\$42.39	
Reimbursement to Oppie - Sales Incentiv	ve		\$113.54	
Printing/Ink for Rules Official			\$382.28	
	_			\$9,955
Spectator Survey	<u> </u>			
USCB Crowd Survey	1	\$1,500	\$1,500	
Survey Giveaway - Tervis Cups	175	\$9.50	\$1,662.50	
Survey Giveaway - Pom Hats from Donna	a		\$456.75	
				\$3,619
Parking/Shuttle	<u> </u>			
Rental of Central Church Parking Lot	3	\$500	\$1,500	
Deposit for Shuttle	3	ფენნ		
*	<u> </u>		\$475.86	
Final Shuttle Payment	<u> </u>		\$4,282.74	
Shuttle Drivers to Fife Lane Parking	<u> </u>		\$200.00	\$6,459

Marketing/Advertising		
ATAX Reimbursement #1		
Uprinting Step & Repeat	\$373.72	
Ceremonial Red Carpet	\$120.54	
Island Packet - Ads & Ad Notes	\$5,821.40	
Design Fees: \$75, \$100, \$125, \$350	\$650.00	
Arts Center Marketing Package	\$4,000.00	
HH/Bluffton Sun	\$1,316.00	
Palmetto Golfer Ad	\$1,750.00	
Island Events Magazine	\$1,998.00	
Local Life Magazine	\$2,052.00	
PGA Magazine Total	\$11,750.00	
SAV Airport Marketing	\$2,608.00	
Departure Media/HHH Airport	\$1,000.00	
Banner Printing for HHH Airport	\$591.10	
Willie Rice Photography (For Marketing/Advertising Use)) \$1,300.00	
Coastal Marketing Strategies	\$1,500.00	
Google Ad Words	\$500.00	
CH2 Magazine	\$1,670.00	
Half Priced Banner Signs	\$124.09	
Team Scroll - Island Printer	\$38.16	
#DRI2023 Photo Op Sign	\$115.54	
Accurate Lithography - DRI Sponsor Posters	\$254.40	
WHHI-TV/Byrne Media	\$1,900.00	
		\$41,432.95
ATAX Reimbursement #2		
Half Priced Banner Signs	\$108.15	
Digital Retargeting Ads	\$375.00	
Placeholder for HH Island Golf Magazine - Fall 2023		
Hilton Head Magazine	\$1,919.20	
		\$2,402
	Total Expenses	\$260,780
Revenue vs. Expenses - Differential		\$7,818

Darius Rucker Intercollegiate - 2022 ACTUALS

REVENUE:	Qty #	Amount	Total	Totals
Team Entry Fees - Paid by Check	10	\$3,750	\$37,500	
Team Entry Fees - Paid by Credit Card	5	\$3,850	\$19,250	
Team Entry Fee - University of Arkansas	1	\$2,250	\$2,250	
Team Entry Fee - USC + Extra Night	1	\$4,100	\$4,100	
				\$63,100
Total Sponsor Revenue				\$120,900
Concert Ticket Sales to Long Cove Club Members	60	\$200		\$12,000
ATAX Grant Reimbursement				\$24,595
TOTAL REVENUE	:			\$220,595
EXPENSES:				
DONATION				A-
Donation to MUSC Children's Hospital - Honor of Dar	ius Rucker			\$5,000.00
CONCERT				
Arts Center of Coastal Carolina Rental/Labor/Fees			\$7,340	
Sonesta - Band/Driver 1			\$164	
Second Night to Secure Early Check In			\$167	
Sonesta - Band/Driver 2			\$164	
Second Night to Secure Early Check In			\$167	
Sonesta - Band/Driver 3			\$164	
Second Night to Secure Early Check In			\$167	
Sonesta - Band Crew 1			\$334	
Sonesta - Band Crew 2			\$334	
Band - Darius Productions Costs & Rentals			\$24,017	
Pre-Concert Reception at Arts Center (SERG)			\$11,690	
Pre-Concert Reception at Arts Center (Beverages)			\$6,843	
Backstage Catering for Band (SERG)			\$2,996	
Snacks/supplies purchased by H & H for Band			\$1,097	
After Show for Band - Giuseppi's Pizza			\$381	
Security at Arts Center via Coastal Security			\$435	
				\$56,460.00
SIGNAGE/MATERIALS				
Half Priced Banners - Entry Signs			\$101	
Half Priced Banners - Parking Signs		1	\$91	
Island Printer - Team Scroll		1	\$34	
Accurate Lithography - DRI Sponsor Posters			\$254	
Fairway Forms - DRI Business Size Envelopes			\$215	
Fairway Forms - DRI Notecards			\$157	
Parking Sign Purchased by Willie Rice			\$21	
				\$873

Team Housing	5	\$2,000	\$10,000	
Team Housing	1	\$2,350	\$2,350	
Team Housing	4	\$2,025	\$8,100	
Team Housing	5	\$1,900	\$9,500	
Team Housing	1	\$2,051	\$2,051	
				\$32,001
SPONSOR PARTY KICKOFF				
Food			\$11,340	
Beverage			\$3,681	
Tax and 20% Gratuity			\$1,000	
				\$16,021
TEAM/VOLUNTEER MEALS				
Sunday Breakfast/Lunch			\$6,660	
Sunday On-Course Snacks			\$400	
Sunday Tax & Gratuity			\$557	
			4007	
Monday Breakfast/Lunch			\$7,770	1
Monday On-Course Snacks			\$400	1
Monday Pre-Concert Players/Coaches Dinner			\$5,400	
Monday Tax & Gratuity			\$1,170	
Monday Tax & Oracuity			\$1,1/0	
Tuesday Breakfast/Lunch			\$7,770	
Tuesday Dreaklast/ Lunch Tuesday On-Course Snacks			\$400	
Tuesday On-Course Shacks Tuesday Tax & Gratuity				
			\$738	
Wednesday Breakfast/Lunch			\$7,770	
Wednesday On-Course Snacks			\$400	
Wednesday Tax & Gratuity			\$738	
			\$730	\$40,173
PHOTOGRAPHY				\$40,1/3
Team Photos at Concert - Willie Rice				\$675
Team Thotos at concert - while Rice				ψ0/3
SCORING				
Rules Official Fee - Mike Murphy			\$800	
Golf Stat / Scoring Service	1	\$3,760	\$3,760	
Sonesta Hotel for Marcus El	1	\$3,700	\$836	
Soliesta Hotel Iol Marcus Ex			4 030	\$5,396
				φ3,390
GIFTS / UNIFORMS				
Blankets for Teams & Sponsor Gifts - MV Sports			\$3,665	
SIC Cups for Top Sponsors			\$1,056	
Trophies (Heritage Creations)			\$2,342	
Hats for Teams & Volunteer Uniforms - Imperial			\$3,904	
Visors for Volunteer Uniforms - Imperial			\$609	
Shirts for The Greenery per Oppie			\$261	
Levelwear Volunteer Uniform Jackets			\$7,049	
Additional Levelwear Order for Volunteers			\$1,167	
Staff Shirts for Clubhouse Staff (Cutter & Buck)			\$633	
Levelwear Credit - Sample Return			-\$190	
Levelwear Credit - Sample Return			-\$70	
Levelwear Special Order			\$82	
Levelwear Special Order				
Levelwear Special Order			\$202	

		Subtotal	\$20,829	
Credit to DRI - Inventory moved to Pro Shop		Credit	(\$1,796)	
				\$19,033
MISCELLANEOUS				
		\$800	\$800	
Gratuity for Bag Drop Personnel	1	· ·		
Gift Cards for Bag Drop Personnel via Rob Ryan	1	\$436	\$436	
Long Cove Club Golf Course Usage Fee	1	\$3,750	\$3,750	
Ashley Davis Intern #1 Pay	1	\$770	\$770	
Ashley Davis Intern #2 Pay	1	\$770	\$770	
Sonesta - Room for Ashley's Interns	1	\$669	\$669	
New DRI Course Flags - National Golf Graphics	1	\$601	\$601	
Reimbursement Expense - Oppie Lunch w/Greenery	1	\$48	\$48	
Reimbursement Expense - Adam	1	\$54	\$54	
Grayco - Trash Cans for Golf Channel	1	\$926	\$926	
Tents (one time cost)	1	\$848	\$848	
Flag Pole Rings (Harold)	1	\$137	\$137	
				\$9,809
SPECTATOR SURVEY				
USCB Crowd Survey	1	\$1,500	\$1,500	
Survey Giveaway - Swedish Fish	1		\$258	
				\$1,758
SPECTATOR PARKING				
Rental of Central Church Parking Lot	3	\$500	\$1,500	
Parking Shuttle for Spectators - Deposit			\$408	
Parking Shuttle for Spectators - Balance			\$3,671	
				\$5,579
MARKETING				
PGA Carolinas Golf Magazine		\$3,000		
PGA Carolinas Golf Express		\$2,000		
PGA Golf Georgia Magazine & Golf Georgia Plus		\$6,500		
Bryne Media - Digital Marketing		\$2,000		1
Coastal Marketing Strategies		\$1,000		
WanderLuxe - Alyssa Whitehouse Design Services		\$725		
Island Packet Advertising		\$2,100		
The Bluffton Sun/Hilton Head Sun		\$1,316		
Hilton Head Monthly Magazine		\$1,786		
CH2 Magazine		\$1,670		
Local Life Magazine		\$2,052		1
		φ=,032		\$24,149
TOTAL EVIDENCES				# 24(227
TOTAL EXPENSES:				\$216,927
Revenue vs. Expenses - Differential				\$3,668

Starting Reserve Funds	\$19,464
Ending Reserve Funds	\$23,132

Team Housing Breakdown

5	\$2,000	\$10,000																			
1	\$2,350	\$2,350																			
4	\$2,025	\$8,100																			
5	\$1,900	\$9,500																			
1	\$2,051	\$2,051																			
			\$32,001																		
Island Ge	Homes of taway	нн	\$13,551 \$10,100	\$1,000 \$1,000		\$950 \$1,000	\$950 \$1,000	\$950 \$1,000	\$950 \$1,000	\$950 \$1,025	\$1,001 \$1,025	-\$1,000 \$1,025	\$50 \$1,025	\$950	\$950	\$950	\$950	\$950	\$1,000	\$1,001	\$50
Vacasa			\$4,350	\$2,000	\$2,350																
Gould Pre	operty Mar		\$4,000	\$4,000																	
		Total	\$32,001	J																	

2022 School Entry Fees

South Carolina	\$4,100	
Alabama		
Arizona State	\$3,750	
Arkansas	\$2,250	
Auburn		
Baylor		Credit Card
Duke	\$3,750	\$3,850
Furman	\$3,750	\$3,850
Georgia	\$3,750	\$3,850
Kentucky	\$3,750	\$3,850
Louisiana State		\$3,850
Louisville	\$3,750	\$19,250
North Carolina	\$3,750	
Northwestern	\$3,750	Total Entry Fees
Texas		\$63,100
Vanderbilt	\$3,750	
Wake Forest	\$3,750	
	\$43,850	

Member Concert Tickets

\$8,800	Credits:
\$600	\$400
\$800	\$400
\$1,000	\$200
\$200	\$1,000
\$200	
\$200	
\$1,200	
\$13,000	
<mark>\$12,000</mark>	

Darius Rucker Intercollegiate Balance Sheet

"Emergency Fund" Carry-Over by Year

	Before Tournament	Used/Gained \$	After Tournament
2017	\$41,288	\$7,459	\$33,829
2018	\$33,829	\$4,692	\$29,137
2019	\$29,137	\$9,248	\$19,889
2020	\$19,889	+\$1,919	\$21,808
2021	\$21,808	\$2,344	\$19,464
2022	\$19,464	+3,668	\$23,128
2023	\$23,128	+\$7,818	\$30,946

Darius Rucker Intercollegiate Summary Comparison

REVENUE:	2018 Actual	2019 Actual	2020 Actual	2022 Actual	2023 Actual
TEAM ENTRY FEES	\$57,550	\$54,775	\$58,550	\$63,100	\$76,090
OFFICIAL HOTEL SPONSOR	\$5,000	\$5,000	\$5,000	\$7,500	\$7,500
ALL OTHER SPONSORSHIPS	\$83,750	\$88,500	\$93,400	\$113,400	\$124,950
CONCERT TICKETS SALES TO MEMBERS	\$16,330	\$17,750	\$19,800	\$12,000	\$12,600
TOWN OF HHI ATAX GRANT FUNDING - CATEGORY 1	\$0	\$0	\$0	\$24,595	\$43,835
TOWN OF HHI ATAX GRANT FUNDING - CATEGORY 5	\$0	<u></u> \$0	\$0	\$0	\$3,442
MISCELLANEOUS REVENUE	\$0	\$0	\$0	\$0	\$180
TOTAL REVENUE:	\$162,630	\$166,025	\$176,750	\$220,595	\$268,597

EXPENSES:	2018 Actual	2019 Actual	2020 Actual	2022 Actual	2023 Actual
CONCERT	\$45,745	\$54,526	\$58,961	\$56,460	\$71,162
PRINTING AND SIGNS	\$1,224	\$2,533	\$752	\$873	\$o
TEAM HOUSING	\$25,340	\$25,879	\$26,425	\$32,001	\$36,387
SPONSOR APPRECIATION PARTY	\$14,470	\$13,178	\$12,714	\$16,021	\$17,963
RBC HERITAGE TICKETS FOR SPONSOR CROSS P	ROMOTION	\$0	\$0	\$0	\$3,600
TEAM / VOLUNTEER MEALS	\$33,029	\$32,295	\$34,384	\$40,173	\$46,962
SUPPLIES AND DECORATIONS	\$2,296	\$2,719	\$600	\$0	\$0
SCORING	\$4,338	\$4,408	\$3,636	\$5,396	\$4,724
GIFTS / TROPHIES / UNIFORMS	\$18,362	\$20,330	\$19,943	\$19,033	\$16,114
MISCELLANEOUS/SPECTATOR SURVEY	\$15,457	\$13,987	\$9,591	\$17,242	\$13,574
PARKING/SHUTTLE	\$0	\$0	\$0	\$5,579	\$6,459
ADVERTISING & MARKETING	\$7,061	\$5,417	\$7,825	\$24,149	\$43,835
TOTAL EXPENSES:	\$167,321.85	\$175,273.18	\$174,830.59	\$216,927.00	\$260,780.00
DIFFERENCE:	-\$4,692	-\$9,248	+\$1,919	+\$3,668	+\$7,818

Darius Rucker Intercollegiate

2020 PROJECTIONS

REVENUE:	Qty #	Amount		Totals
Team Entry Fees	16	\$3,500.00	\$56,000.00	
Team Entry Fees	1	\$2,250.00	\$2,250.00	\$58,250.00
Official Hotel Sponsor	1	\$5,000.00	\$5,000.00	
Presenting Sponsors (Kroger / PXG)	2	\$20,000.00	\$40,000.00	
Reynolds	1	\$10,000.00	\$10,000.00	
Platinum	2	\$5,300.00	\$10,600.00	
Gold	5	\$2,700.00	\$13,500.00	
Silver	13	\$1,100.00	\$14,300.00	
Other Sponsor	1	\$7,600.00	\$7,600.00	\$101,000.00
Concert Wicket Color to Long Concert Child March and	(-	.	.	.
Concert Ticket Sales to Long Cove Club Members	65	\$200.00	\$13,000.00	\$13,000.00
TOTAL REVENUE:				\$172,250.00
EXPENSES:				
CONCERT				
Concert - Darius Productions Costs & Rentals	1	\$34,000.00	\$34,000.00	
Pre-Concert Reception at Arts Center (Catering)	225	\$50.00	\$11,250.00	
Pre-Concert Reception at Arts Center (Beverages)	225	\$30.00	\$6,750.00	
Food/snacks/supplies for band and crew	20	\$100.00	\$2,000.00	
Security at Arts Center	1	\$2,500.00	\$2,500.00	\$56,500.00
PRINTING AND MAILING				
Printing Costs Including Signs	1	\$2,000.00	\$2,000.00	
Mailing Costs	1	\$750.00	\$750.00	\$2,750.00
TEAM HOUSING				
Team Housing	1	\$1,600.00	\$1,600.00	
Team Housing	2	\$1,600.00	\$3,200.00	
Team Housing	9	\$1,600.00	\$14,400.00	
Team Housing	5	\$1,600.00	\$8,000.00	\$27,200.00
SPONSOR PARTY KICKOFF				
Food - Wednesday Patron Party Reception	150	\$50.00	\$7,500.00	
Beverage - Wednesday Patron Party Reception	150	\$25.00	\$3,750.00	
Tax and 20% Gratuity	1,00	÷=3.00	\$3,150.00	\$14,400.00
		1 1	Ψ3,-30.00	*
TEAM / VOLUNTEER MEALS				
Food - Thursday Breakfast	160	\$16.00	\$2,560.00	

2020 ACTUAL

Jan	Feb	Mar	Apr-Jul	Total
\$24,600.00	\$10,500.00	\$21,200.00		\$56,300.00
		\$2,250.00		\$2,250.00
\$50,800.00	\$47,600.00			\$98,400.00
\$16,600.00	\$2,400.00	\$800.00		\$19,800.00
\$92,000.00	\$60,500.00	\$24,250.00		\$176,750.00
\$3,000.00		\$4,815.83	\$31,514.21	\$39,330.04
φ3,000.00		\$10,493.74	ψ31,314.21	\$10,493.74
		1 1/100/1	\$6,214.53	\$6,214.53
	\$419.23	\$1,603.40	\$900.00	\$2,922.63
			\$453.73	\$453.73
	\$89.88		\$208.58	\$298.46
\$24,925.00		\$1,500.00		\$26,425.00
		\$12,714.00		\$12,714.00
		\$2,670.59		\$2,670.59

Revenue vs. Expenses - Differential				(\$2,673.00)
TOTAL EXPENSES:				\$174,923.00
Long Cove Club Golf Course Usage Fee	1	\$5,000.00	\$5,000.00	\$17,150.00
Advertising & Marketing Expenses	1	\$7,000.00	\$7,000.00	¢4= 4= 0.00
Miscellaneous - Shuttles, Golf Cart Rentals, etc.	1	\$2,850.00	\$2,850.00	
Security at Long Cove Club	4	\$400.00	\$1,600.00	
Gratuity for Bag Drop Personnel	1	\$700.00	\$700.00	
MISCELLANEOUS				
Volunteer Uniforms - Shirt & Hat	50	\$50.00	\$2,500.00	\$13,500.0
Trophies and Guitars	1	\$500.00	\$500.00	
Sponsor Gifts	40	\$100.00	\$4,000.00	
Team Gifts	130	\$50.00	\$6,500.00	
GIFTS				
Officials (Room/Fee)	1	\$1,000.00	\$1,000.00	\$5,000.0
Golf Stat / Scoring	1	\$4,000.00	\$4,000.00	
SCORING				
Team Photos	1	\$750.00	\$750.00	\$3,750.0
Rider Supplies for Band	1	\$500.00	\$500.00	
F & B Supplies / Decorations	1	\$2,500.00	\$2,500.00	
SUPPLIES AND DECORATIONS				
Tax and 20% Gratuity			\$6,723.00	\$34,673.0
Food - on course fruit/drinks per day	4	\$300.00	\$1,200.00	+ <
Food - Sunday Lunch	200	\$16.00	\$3,200.00	
Food - Sunday Breakfast	160	\$16.00	\$2,560.00	
Food - Saturday Lunch	200	\$16.00	\$3,200.00	
Food - Saturday Breakfast	160	\$16.00	\$2,560.00	
Food - Friday Lunch	200	\$16.00	\$3,200.00	
Food - Friday Breakfast	160	\$16.00	\$2,560.00	
Food - Thursday Players Dinner	145	\$30.00	\$4,350.00	
Food - Thursday Lunch	160	\$16.00	\$2,560.00	

			\$3,129.60		\$3,129.60
			\$5,007.36		\$5,007.36
			\$3,108.73		\$3,108.73
			\$3,818.11		\$3,818.11
			\$3,025.28		\$3,025.28
			\$4,527.49		\$4,527.49
			\$3,213.05		\$3,213.05
			\$4,318.85		\$4,318.85
			\$1,564.80		\$1,564.80
4,673.00					
3,750.00			\$600.00		\$600.00
,000.00			\$3,636.23		\$3,636.23
3,500.00	\$3,649.00	\$0.00	\$16,173.63	\$119.91	\$19,942.54
			\$700.00		\$700.00
			\$2,846.02		\$2,846.02
			\$1,045.00		\$1,045.00
	\$858.96	\$4,965.85	\$2,000.00		\$7,824.81
7,150.00			\$5,000.00		\$5,000.00
1,923.00					\$174,830.59
,673.00)					\$1,919.41

Darius Rucker Intercollegiate

2019 PROJECTIONS

REVENUE:	Otv #	Amount		Totals
Team Entry Fees	16	\$3,250.00	\$52,000.00	
Team Entry Fees	1	\$2,000.00	\$2,000.00	\$54,000.00
Official Hotel Sponsor	1	\$5,000.00	\$5,000.00	
Presenting Sponsors (Kroger / PXG)	2	\$20,000.00	\$40,000.00	
Diamond - Reynolds Consumer Products	1	\$10,000.00	\$10,000.00	
Platinum	1	\$5,000.00	\$5,000.00	
Gold	5	\$2,500.00	\$12,500.00	
Silver	20	\$1,000.00	\$20,000.00	
Other Sponsor	2	\$500.00	\$1,000.00	\$93,500.00
Concert Ticket Sales to Long Cove Club Members	96	\$177.50	\$17,040.00	\$17,040.00
TOTAL REVENUE:		1 1/102		\$164,540.00
EXPENSES:				
CONCERT				
Band - Darius Productions Costs & Rentals	1	\$29,000.00	\$29,000.00	
Pre-Concert Reception at Arts Center (Catering)	225	\$49.00	\$11,250.00	
Pre-Concert Reception at Arts Center (Beverages)	225	\$30.00	\$6,750.00	
Food/snacks/supplies for band and crew	20	\$80.00	\$2,000.00	
Security at Arts Center	1			\$49,000.00
PRINTING AND MAILING				
Printing Costs Including Signs	1	\$2,000.00	\$2,000.00	
Mailing Costs	1	\$1,225.00	\$1,225.00	\$3,225.00
TEAM HOUSING				
Team Housing	1	\$660.00	\$660.00	
Team Housing	2	\$1,875.00	\$3,750.00	
Team Housing	9	\$1,500.00	\$13,500.00	
Team Housing	5	\$1,650.00	\$8,250.00	\$26,160.00
SPONSOR PARTY KICKOFF				
Food - Wednesday Patron Party Reception	170	\$50.00	\$8,500.00	
Beverage - Wednesday Patron Party Beverage	170	\$25.00	\$4,250.00	

2019 ACTUAL

Jan	Feb	Mar	Apr-Jul	Total
\$23,325.00	\$9,750.00	\$21,700.00		\$54,775.00
\$29,000.00	\$40,000.00	\$4,500.00	\$20,000.00	\$93,500.00
	\$14,555.00	\$3,195.00		\$17,750.00
\$52,325.00	\$64,305.00	\$29,395.00		\$166,025.00
	\$3,170.71	\$1,229.93	\$28,894.97	\$33,295.61
	\$12,572.94	\$8,657.70		\$12,572.94 \$8,657.70
				\$0,0 57.70
\$542.69		\$1,990.34		\$2,533.03
\$8,249.03	\$1,400.00	\$16,230.00		\$25,879.03

Tax and 20% Gratuity			\$3,570.00	\$16,320.00
TEAM MEALS				
Food - Thursday Breakfast	160	\$16.00	\$2,560.00	
Food - Thursday Lunch	160	\$16.00	\$2,560.00	
Food - Thursday Players Dinner	45	\$30.00	\$1,350.00	
Food - Friday Breakfast	160	\$16.00	\$2,560.00	
Food - Friday Lunch	160	\$16.00	\$2,560.00	
Food - Saturday Breakfast	160	\$16.00	\$2,560.00	
Food - Saturday Lunch	160	\$16.00	\$2,560.00	
Food - Sunday Breakfast	160	\$16.00	\$2,560.00	
Food - Sunday Lunch	160	\$16.00	\$2,560.00	
Food - on course fruit/drinks per day	4	\$250.00	\$1,000.00	
Tax and 20% Gratuity			\$6,874.56	\$29,704.56
SUPPLIES AND DECORATIONS				
F & B Supplies / Decorations	1	\$2,000.00	\$2,000.00	
Rider Supplies for Band	1	\$0.00	\$0.00	
Team Photos	18	\$32.00	\$576.00	\$2,576.00
SCORING				
Golf Stat / Scoring	1	\$4,300.00	\$4,300.00	
Officials (Room/Fee)	1	\$500.00	\$500.00	
		\$0.00	\$0.00	\$4,800.00
GIFTS				
Team Gifts	150	\$45.00	\$6,750.00	
Sponsor Gifts	40	\$57.00	\$2,280.00	
Trophies and Guitars	1	\$1,600.00	\$1,600.00	
Volunteer Uniforms	130	\$42.00	\$5,460.00	\$16,090.00
MISCELLANEOUS				
Gratuity for Bag Drop Personnel	1	\$700.00	\$700.00	
Security / Labor	4	\$375.00	\$1,500.00	
Staff Uniforms	50	\$38.50	\$1,925.00	
Miscellaneous - Shuttles, Golf Cart Rentals, etc.	1	\$2,850.00	\$2,850.00	
Advertising & Marketing Expenses	1	\$6,000.00	\$6,000.00	
Long Cove Club Golf Course Usage Fee	1	\$5,000.00	\$5,000.00	\$17,975.00
TOTAL EXPENSES	\$:			\$165,850.56
				()
Revenue vs. Expenses - Differentia	u			(\$1,310.56)

 	\$13,178.40		\$13,178.40
	\$2,646.02		\$2,646.02
	\$3,100.80		\$3,100.80
	\$4,961.28		\$4,961.28
	\$2,646.02		\$2,646.02
	\$3,989.70		\$3,989.70
	\$2,646.02		\$2,646.02
	\$4,423.81		\$4,423.81
	\$2,646.02		\$2,646.02
	\$4,155.08		\$4,155.08
	\$1,080.00		\$1,080.00
	+-,000100		,-,
\$1,890.40		\$191.74	\$2,082.14
\$1,090.40			
	¢(00.00	\$37.00	\$37.00
	\$600.00		\$600.00
	\$3,977.14		\$3,977.14
	\$431.00		\$431.00
\$19,883.94	\$446.52		\$20,330.46
		\$700.00	\$700.00
	\$1,998.50		\$1,998.50
	\$205.00	\$1,017.85	\$1,222.85
	\$1,685.61	\$3,380.02	\$5,065.63
 \$1,672.00	\$635.00	\$3,110.00	\$5,417.00
ψ1,072.00	\$5,000.00	ψ3,110.00	\$5,000.00
	ა ე,000.00		φ <u>3</u> ,000.00
			\$175 050 19
			\$175,273.18
			(*****
			(\$9,248.18)

Carry Over From 2018

\$29,137

Used in 2019	\$9,248
Carry Over Into 2020	\$19,889

Darius Rucker Intercollegiate

2018 PROJECTIONS

REVENUE:	Qty #	Amount		Totals
Team Entry Fees	17	\$3,250.00	\$55,250.00	
Team Entry Fees	1	\$2,000.00	\$2,000.00	\$57,250.00
Official Hotel Sponsor - Westin Resort & Spa	1	\$5,000.00	\$5,000.00	
Presenting Sponsors (Kroger / Reynolds)	2	\$20,000.00	\$40,000.00	
Platinum	2	\$5,000.00	\$10,000.00	
Gold	4	\$2,500.00	\$10,000.00	
Silver	23	\$1,000.00	\$23,000.00	
Other Sponsor	1	\$500.00	\$500.00	\$88,500.00
Concert Ticket Sales to Long Cove Club Members	93	\$177.50	\$16,507.50	\$16,507.50
TOTAL REVENUE:				\$162,257.50
EXPENSES:				
CONCERT				
Concert - Darius Productions Costs & Rentals	1	\$29,000.00	\$29,000.00	
Pre-Concert Reception at Arts Center (Catering)	225	\$50.00	\$11,250.00	
Pre-Concert Reception at Arts Center (Beverages)	225	\$30.00	\$6,750.00	
Food/snacks/supplies for band and crew	20	\$75.00	\$1,500.00	\$48,500.00
PRINTING AND MAILING				
Printing Costs Including Signs	1	\$2,000.00	\$2,000.00	
Mailing Costs	1	\$750.00	\$750.00	\$2,750.00
TEAM HOUSING				
Team Housing	1	\$400.00	\$400.00	
		1 1		¢0= 000 00
Team Housing	17	\$1,500.00	\$25,500.00	\$25,900.00
SPONSOR PARTY KICKOFF				
Food - Wednesday Patron Party Reception	150	\$50.00	\$7,500.00	
Beverage - Wednesday Patron Party Beverage	150	\$20.00	\$3,000.00	
Tax and 20% Gratuity			\$2,940.00	\$13,440.00
TEAM / VOLUNTEER MEALS				
Food - Thursday Breakfast	160	\$16.00	\$2,560.00	
Food - Thursday Lunch	160	\$16.00	\$2,560.00	
Food - Thursday Players Dinner	145	\$30.00	\$4,350.00	
Food - Friday Breakfast	145	\$16.00	\$2,560.00	
Food - Friday Lunch	100	φ10.00	φ2,500.00	

2018 ACTUAL

Jan	Feb	Mar	Apr-Jul	Total
\$26,200.00	\$6,600.00	\$24,750.00		\$57,550.00
		\$5,000.00		\$5,000.00
\$31,000.00	\$30,000.00	\$22,750.00		\$83,750.00
\$31,000.00	\$30,000.00	\$22,/50.00		<i>403,/30.00</i>
	\$16,152.50	\$177.50		\$16,330.00
\$57,200.00	\$52,752.50	\$52,677.50		\$162,630.00
\$3,000.00	\$2,037.25	\$17,239.51	\$4,801.00	\$27,077.76
\$12,119.71	¢(= += 0 +			\$12,119.71
	\$6,547.84			\$6,547.84
\$1,206.00		\$18.00		\$1,224.00
+-,		+		+-,
\$340.00				\$340.00
\$22,000.00	\$3,000.00			\$25,000.00
	.			• • • • • • • • •
	\$14,470.00			\$14,470.00
		_		

Revenue vs. Expenses - Differential				\$1,831.10
I OTAL EATENSES.				ψ100,420.40
TOTAL EXPENSES:				\$160,426.40
Long Cove Club Golf Course Usage Fee	1	\$5,000.00	\$5,000.00	\$10,556.00
Advertising & Marketing Expenses	1	\$6.00	\$6.00	
Miscellaneous - Shuttles, Golf Cart Rentals, etc.	1	\$1,500.00	\$1,500.00	
Staff Uniforms	50	\$37.00	\$1,850.00	
Security / Labor	4	\$375.00	\$1,500.00	
Gratuity for Bag Drop Personnel	1	\$700.00	\$700.00	
MISCELLANEOUS				
Volunteer Uniforms	125	\$50.00	\$6,250.00	\$17,410.0
Trophies and Guitars	1	\$1,200.00	\$1,200.00	
Sponsor Gifts	60	\$40.00	\$2,400.00	
Team Gifts	140	\$54.00	\$7,560.00	
GIFTS				
		\$0.00	\$0.00	\$7,000.0
Officials (Room/Fee)	1	\$2,500.00	\$2,500.00	
Golf Stat / Scoring	1	\$4,500.00	\$4,500.00	
SCORING				
Team Photos	18	\$32.00	\$576.00	\$2,576.0
Rider Supplies for Band	1	\$1,000.00	\$1,000.00	
F & B Supplies / Decorations	1	\$1,000.00	\$1,000.00	
SUPPLIES AND DECORATIONS				
			\$7,004.40	¥ J= ;=94;4
Tax and 20% Gratuity	4	φ100.00	\$7,064.40	\$32,294.4
Food - on course fruit/drinks per day	4	\$100.00	\$400.00	
Food - Sunday Breaklast Food - Sunday Lunch	160	\$16.00 \$16.00	\$2,560.00 \$2,560.00	
Food - Saturday Lunch Food - Sunday Breakfast	160 160	\$16.00	\$2,560.00	
Food - Saturday Breakfast	160	\$16.00	\$2,560.00	

		\$1,879.00		\$1,879.00
		\$31,150.13		\$31,150.13
		+0-,-0+-0		+0-,-00
\$8.11	\$1,687.69			\$1,695.80
				\$0.00
	\$600.00			\$600.00
				·
	\$4,283.41			\$4,283.41
\$55.00	17 501			\$55.00
+00***				100
\$5,249.97	\$2,411.23			\$7,661.20
\$3,261.63	\$237.33			\$3,498.96
\$685.00	\$916.55			\$1,601.55
\$5,600.00				\$5,600.00
		\$700.00		\$700.00
		\$2,118.72		\$2,118.72
	\$1,864.92		\$3,141.00	\$5,005.92
	\$20.99	\$2,611.00		\$2,631.99
	\$4,277.00	\$2,689.86	\$94.00	\$7,060.86
	\$5,000.00			\$5,000.00
				\$167,321.85
				(\$4,691.85)

Carry Over From 2017	\$33,829
Used in 2018	\$4,692
Carry Over Into 2019	\$29,137

IRS Form 990 or 990-T

We are unable to provide the ATAX Committee with Form 990 or 990-T.

Long Cove Club Owners Association, Inc. is a taxable corporation and files IRS Form 1120.

We are classified by the State of South Carolina as a Nonprofit corporate entity type. We are nonprofit, just not tax exempt.

The Darius Rucker Intercollegiate golf tournament is run separately from the Long Cove Club Owners Association, Inc. No member dues or Club revenue is used to fund the tournament, as you will see in our financial statements.

In addition, the Darius Rucker Intercollegiate is not a stand-alone taxable entity and does not file federal or state taxes. The DRI revenue/expenses do not appear on the Long Cove Club P&L or in the annual budget.

From our Accounting Firm:

Jackie Sullivan, CPA RSM US LLP 5551 Ridgewood Drive, Suite 401, Naples, FL, 34108

(239) 513-6583 jackie.sullivan@rsmus.com <u>www.rsmus.com</u>

Legally, Long Cove Club is organized as a non-profit organization under the statutes of SC law. However, just because legally the club is organized as a non-profit does not necessarily mean that the Club is tax exempt for IRS purposes. Because the Club is a CIRA (Property Owners Association), it does not qualify to apply for tax exempt status from the IRS. But does have non-profit legal status.

THE POWER OF BEING UNDERSTOOD AUDIT | TAX | CONSULTING



Mr. Matthew Ramsey, CFO Long Cove Club Owner's Association, Inc. 399 Long Cove Dr Hilton Head Island, SC 29928-6152

Dear Mr. Ramsey:

We have prepared and enclosed your 2021 Corporation income tax returns for the year ended December 31, 2021.

This return has qualified for electronic filing. After you have reviewed the return for completeness and accuracy, please sign, date and return Form 8879-C to our office. We will transmit your return electronically to the IRS, and no further action is required. Return federal Form 8879-C to us by October 17, 2022.

No payment is required as you are to receive a refund in the amount of \$1,240.

The South Carolina Form SC1120 return has qualified for electronic filing. After you have reviewed your return for completeness and accuracy, please sign, date and return Form SC8453C to our office. We will then transmit your return electronically to the SCDOR. Do not mail the paper copy of the return to the SCDOR. Return Form SC8453C to us by October 17, 2022.

No payment is required with this return when filed.

Regards,

Christopher Cecil Senior Manager RSM US LLP 1555 PALM BEACH LAKES BLVD., SUITE 700 WEST PALM BEACH, FL 33401

> LONG COVE CLUB OWNER'S ASSOCIATION INC. 399 LONG COVE DR HILTON HEAD ISLAND, SC 29928-6152

հոհվեսիկոսիկերինությիներությին

2021 TAX RETURN FILING INSTRUCTIONS

U.S. CORPORATION INCOME TAX RETURN

FOR THE YEAR ENDING

December 31, 2021

Prepared For:

Long Cove Club Owner's Association Inc. 399 Long Cove Dr Hilton Head Island, SC 29928-6152

Prepared By:

RSM US LLP 1555 Palm Beach Lakes Blvd., Suite 700 West Palm Beach, FL 33401

To be Signed and Dated By:

The appropriate corporate officer(s).

Amount of Tax:

Total tax	\$ 0
Less: payments and credits	\$ 1,240
Plus: interest and penalties	\$ 0
Overpayment	\$ 1,240

Overpayment:

Credit to your estimated tax Refunded to you

\$	0
\$	1,240

Make Check Payable To:

Not Applicable

Mail Tax Return and Check (if applicable) To:

This return has qualified for electronic filing. After you have reviewed the return for accuracy, please sign, date and return Form 8879-C to our office. We will transmit your return electronically to the IRS, and no further action is required.

Return Must be Mailed on or Before:

Return federal Form 8879-C to us by October 17, 2022.

Special Instructions:

DEPRECIATION VARIANCE REPORT

ASSET NUMBER	DESCRIPTION	ACCOUNTANT'S CALCULATED DEPRECIATION	SYSTEM CALCULATED DEPRECIATION	VARIANCE
593	TENNIS COURTS REVITALIZATION	1,515.	1,326.	189.
	LAGOON ENGINEERING STUDY 2014	1,442.	201.	1,241.
	TENNIS COURT RESURFACING 2014	1,181.	1,033.	148.
	GOLF RANGE EQUIPMENT	435.	218.	217.
	LAGOON ENGINEERING STUDY	1,478.	739.	739.
	REFRIGERATED CHEF BASE	842.	421.	421.
764	LAGOON ENGINEERING STUDY 2016	1,010.	505.	505.
787	SNACK SHOP ICE MACHINE	496.	434.	62.
795	WASHING MACHINES - CLUBHOUSE	86.	75.	11.
	LAGOON ENGINEERING STUDY 2018	1,315.	1,260.	55.
	POOL CHLORINATOR	765.	383.	382.
000		705.	505.	502.

Form 8879-C	IRS e-file Signa	ture Author	zation for F	orm 112	0	OMB No. 1545-0123
Form UUIJU	For calendar year 2021, or tax year beginr	ning	2021 ending	, 20		0004
		t send to the IRS. Kee		, 20	-	2021
Department of the Treasury Internal Revenue Service		irs.gov/Form8879C fo		on.		
Name of corporation	F				ployer i	dentification number
	G COVE CLUB OWNER		ION INC.	*	*_**	**2304
Part I Tax Retu	Irn Information (Whole dollar	irs only)				
1 Total income (Form 1	120, line 11)				1	9,022,308.
2 Taxable income (Form	n 1120, line 30)				2	
	line 31)				3	
	1120, line 35)				4	1 0 4 0
5 Overpayment (Form 1			De euro te met e	a a mur of the a	5	1,240.
	ion and Signature Authori I declare that I am an officer of the					
on this return, and the final Agent at 1-888-353-4537 in the processing of the elect the payment. I have select	nancial institution account indicate ncial institution to debit the entry t no later than 2 business days price ectronic payment of taxes to receive ed a personal identification number i's consent to electronic funds with	to this account. To rev or to the payment (set) ive confidential informa er (PIN) as my signatur	oke a payment, I must lement) date. I also au ition necessary to ans	t contact the U. thorize the finar wer inquiries an	S. Trea ncial ins id resolv	sury Financial stitutions involved ve issues related to
Officer's PIN: check one	oox only					
X I authorize RS	M US LLP			to er	nter my	PIN 12304
		ERO firm name			,	do not enter all zeros
as my signature	on the corporation's 2021 electror	nically filed income tax	return.			
As an officer of t	he corporation, I will enter my PIN	I as my signature on th	e corporation's 2021	electronically fil	ed inco	me tax return.
Officer's signature		Date 🕨	TT	ïtle ▶ <u>CFO</u>		
Part III Certifica	tion and Authentication					
ERO's EFIN/PIN. Enter yo	ur six-digit EFIN followed by your	five-digit self-selected	· · · · ·	L53721 er all zeros]	
above. I confirm that I am s	neric entry is my PIN, which is my submitting this return in accordance d e-File (MeF) Information for Auth	ce with the requirement	nts of Pub. 3112, IRS	e-file Application		•
ERO's signature \blacktriangleright RSM 1	US LLP		Date	▶		
	ERO Must F Do Not Submit This F	Retain This Form Form to the IRS I				

For Paperwork Reduction Act Notice, see instructions. LHA

Form 8879-C (2021)

Form 700 (Rev. Decem Department of th Internal Revenue	ber 2018) ► File a s	Tax, Infor	ension of Time To File Certain mation, and Other Returns ication for each return. nstructions and the latest information.	OMB No. 1545-0233
	Name			Identifying number
Print	LONG COVE CLUB OWNER'S AS	SSOCIAT	ION INC. CORI	**-***2304
or	Number, street, and room or suite no. (If P.O. box, see i			
Туре	399 LONG COVE DR			
Type	City, town, state, and ZIP code (If a foreign address, ent	er city, provinc	e or state, and country (follow the country's practice	for entering postal code).)
	HILTON HEAD ISLAND, SC	29928-6	152	
Note: File r	equest for extension by the due date of the return.			
	utomatic Extension for Certain Busine			ns. See instructions
	e form code for the return listed below that this ap			12
		Form	Application	
Application Is For:		Code	Is For:	Form Code
Form 706-G		01	Form 1120-ND (section 4951 taxes)	20
Form 706-G		02	Form 1120-PC	21
	bankruptcy estate only)	03	Form 1120-POL	22
Form 1041 (estate other than a bankruptcy estate)	04	Form 1120-REIT	23
Form 1041 ((trust)	05	Form 1120-RIC	24
Form 1041-N	N	06	Form 1120S	25
Form 1041-0	QFT	07	Form 1120-SF	26
Form 1042		08	Form 3520-A	27
Form 1065		09	Form 8612	28
Form 1066		11	Form 8613	29
Form 1120		12	Form 8725	30
Form 1120-0	0	34	Form 8804	31
Form 1120-F	=	15	Form 8831	32
Form 1120-F	-SC	16	Form 8876	33
Form 1120-F	4	17	Form 8924	35
Form 1120-L	_	18	Form 8928	36
Form 1120-N	ND	19		
Part II	All Filers Must Complete This Part			
2 If the org	ganization is a foreign corporation that does not ha	ve an office o	or place of business in the United States,	
check h	ere			
	ganization is a corporation and is the common pare			
check h			DEOODI	
If check	ed, attach a statement listing the name, address, a	nd employer	identification number (EIN) for each member	
covered	by this application.			
4 If the ord	ganization is a corporation or partnership that quali	fies under Re	equiations section 1.6081-5, check here	
5a The app	lication is for calendar year 2021, or tax year bec	inning	, and ending	
	ax year. If this tax year is less than 12 months, che		: Initial return Final return	
	hange in accounting period Consolidated re			anation.)
6 Tentativ	e total tax		L	6 0.
				•
7 Total pa	ayments and credits. See instructions			7 0.
8 Balance	e due. Subtract line 7 from line 6. See instructions	<u></u>		8 0.
LHA For Pr	rivacy Act and Paperwork Reduction Act Notice			Form 7004 (Rev. 12-2018)

Form	1	120	- lag dag		orporation				Irn			OMB No. 1545-0123
Departi	ment of t	he Treasury e Service	alenual year 202	1 or tax year beginning Go to www.	irs.gov/Form1120 fo				ition.			2021
A Ch	eck if:	ted return		Name		_						Employer identification number
		ted return rm 851)	ТҮРЕ		VE CLUB OV				ON INC			**-***2304
dat	ed retu	rn	OR	Number, street, and re		P.O. box, see ir	structio	ons.				Date incorporated
		h. PH)	PRINT		G COVE DR							04/14/1981
	e instru hedule l	Service corp.		City or town, state or		-						Total assets (see instructions)
		м-з Х			HEAD ISLAN						\$	19,160,534.
				k if: (1) Initial ret		return (3)		ame change		Addres	<u>ss cha</u>	nge
		Gross receipts of					1a	<u> </u>	48,20	4.		
		Returns and allo		P 4-						-		2 149 204
	c	Balance. Subtrac	ct line 1b fr	om line 1a						🛓	1c	2,148,204.
				Form 1125-A)							2	1,184,807.
	3	Gross profit. Sub	otract line 2	2 from line 1c						·· -	3	963,397.
ncome	4	Dividends and in	iclusions (S	Schedule C, line 23)		CDD	0.007		1) _	4	22 204
Ĕ										· · · · · ·	5	23,284.
-											6	
	7	Gross royalties			4400\\					–	7	
	8			ach Schedule D (Form							8	10/ 725
	9	Net gain or (loss	s) from Fori	m 4797, Part II, line 17	(attach Form 4797)	CDD	сmz	memen	2		9	$\frac{-124,735}{8,160,362}$
	10	Other Income (at	ttach stater	nent)		955	514	AI CMENI	4		10	
-+				through 10						-	11	9,022,308.
<u>,</u>				Form 1125-E)							12	4,764,522.
deductions.				nployment credits)							13	4,704,322.
Ę											14	
edt											15	,
on d	16	Rents				СББ	с т7	៳ͼ៳ͼ៱៳	2		16	64,758.
s o											17	04,750.
tion											18	
tructions for limitations				62 not claimed on Form							19 20	1,104,941.
Ē											20	1,104,941.
Ę											22	
suo				nlane							23	
Ę				., plans							23	975,866.
str		Reserved for fut									25	575,000.
ü			uie use e (attach et	atement)		SEE	STZ	TEMENT	4		26	2,003,290.
Se	20	Total deductions	s (allach si Add ling	es 12 through 26			<u>0</u> 11			·· –	27	8,913,377.
) su				ting loss deduction and spe						-	28	108,931.
Deductions (See ins				in (see instructions)			29a	1	08,93		20	100,0010
q				ule C, line 24)								
å				, , , , , , , , , , , , , , , , , , ,							29c	108,931.
\neg				line 29c from line 28. S							30	0.
Refundable Credits, and Payments				I, line 11)							31	0.
ts C		Reserved for futu		.,							32	
ble ((Schedule J, Part III, lii						·· –	33	1,240.
a kr				instructions. Check if Fo							34	,
lefu Dd E				smaller than the total o							35	0.
х, 1				larger than the total of I							36	1,240.
Tax,								_		~		1 040
e :		Under penalties of correct, and com	of perjury, I de	you want: Credited to 2 eclare that I have examined ation of preparer (other than	this return, including acco taxpayer) is based on all	mpanying schedu	les and s	statements, and to	o the best of r ledge.	ny know	/ledge	and belief, it is true,
Sig				, - <u></u> . (outor and)		L			J.:			May the IRS discuss this return with the preparer shown below?
Her	e	Signature of of	fficer		Date	CE						X Yes No
		Print/Type prepare			Preparer's si	gnature		Date		Check		PTIN
Paid		CHRISTO		CECIL						if self- emplo		□₽01877773
Prep	arer	Firm's name								Firm's		**-***4325
Use	Only			PALM BEACH			ITE	700		Phone		
<u>.</u>		1	WEST	PALM BEACH	, FL 33401	-					561	1-712-4808
11160 12-22	-21 l	LHA For Paperv	work Redu	ction Act Notice, see se	eparate instructions.							Form 1120 (2021)

	1120 (2021) LONG COVE CLUB OWNER'S ASSOCIATION]		*	*-** *2304 Pag
Sc	chedule C Dividends, Inclusions, and Special Deductions (see instructions)	(a) Dividends and inclusions	(b) %	(c) Special deductions (a) × (b)
	Dividends from less-than-20%-owned domestic corporations (other than lebt-financed stock)		50	
2	Dividends from 20%-or-more-owned domestic corporations (other than debt-financed		65	
3	tock)		See	
6	Dividends on certain debt-financed stock of domestic and foreign corporations		Instructions	
[Dividends on certain preferred stock of less-than-20%-owned public utilities		23.3	
[Dividends on certain preferred stock of 20%-or-more-owned public utilities		26.7	
6	Dividends from less-than-20%-owned foreign corporations and certain FSCs		50	
' [Dividends from 20%-or-more-owned foreign corporations and certain FSCs		65	
[Dividends from wholly owned foreign subsidiaries		100	
) 8	Subtotal. Add lines 1 through 8		See Instructions	
	Dividends from domestic corporations received by a small business investment company operating under the Small Business Investment Act of 1958		100	
	Dividends from affiliated group members		100	
2	Dividends from certain FSCs		100	
	oreign-source portion of dividends received from a specified 10%-owned foreign			
	corporation (excluding hybrid dividends) (see instructions)		100	
	Dividends from foreign corporations not included on line 3, 6, 7, 8, 11, 12, or 13 including any hybrid dividends)			
5 F	Reserved for future use			
6 a 8	Subpart F inclusions derived from the sale by a controlled foreign corporation (CFC) of			
	he stock of a lower-tier foreign corporation treated as a dividend (attach Form(s) 5471) see instructions)		100	
bS	Subpart F inclusions derived from hybrid dividends of tiered corporations (attach Form(s) i471) (see instructions)			
c (Other inclusions from CFCs under subpart F not included on line 16a, 16b, or 17 attach Form(s) 5471) (see instructions)			
7 (Global Intangible Low-Taxed Income (GILTI) (attach Form(s) 5471 and Form 8992)			
3 (Gross-up for foreign taxes deemed paid			
) (C -DISC and former DISC dividends not included on line 1, 2, or 3			
) (Other dividends			
[Deduction for dividends paid on certain preferred stock of public utilities			
2	Section 250 deduction (attach Form 8993)			
3 1	Total dividends and inclusions . Add column (a), lines 9 through 20. Enter here and on page 1, line 4			

Form 1120 (2021) LONG COVE CLUB OWNER'S ASSOCIATION INC. Schedule J Tax Computation and Payment (see instructions) (see instructions)

Part	I - Tax Computation				
1	Check if the corporation is a member of a controlled group (attach Schedule O (Form 112))	 		
2	Income tax. See instructions		 	2	0.
3	Base erosion minimum tax amount (attach Form 8991)		 	3	
4	Add lines 2 and 3			4	0.
5a	Foreign tax credit (attach Form 1118)	5a			
b	Credit from Form 8834 (see instructions)	5b			
C	General business credit (attach Form 3800)	5c			
d	Credit for prior year minimum tax (attach Form 8827)	5d			
е	Bond credits from Form 8912				
6	Total credits. Add lines 5a through 5e		 	6	
7	Subtract line 6 from line 4			7	0.
8	Personal holding company tax (attach Schedule PH (Form 1120))			8	
9a	Recapture of investment credit (attach Form 4255)	9a			
b	Recapture of low-income housing credit (attach Form 8611)				
C	Interest due under the look-back method-completed long-term contracts	T			
	(attach Form 8697)	9c			
d	Interest due under the look-back method-income forecast method (attach Form 8866)				
е	Alternative tax on qualifying shipping activities (attach Form 8902)	9e			
f	Interest/tax due under Section 453A(c) and/or Section 453(I)				
g	Other (see instructions - attach statement)				
10	Total. Add lines 9a through 9g			10	
11	Total tax. Add lines 7, 8, and 10. Enter here and on page 1, line 31			11	0.
Part	II - Reserved For Future Use				
12	Reserved for future use		 	12	
Part	III - Payments and Refundable Credits				
13	2020 overpayment credited to 2021		 	13	
14	2021 estimated tax payments			14	
15	2021 refund applied for on Form 4466		 	15	()
16	Combine lines 13, 14, and 15		 	16	
17	Tax deposited with Form 7004		 	17	
18	Withholding (see instructions)		 	18	
19	Total payments. Add lines 16, 17, and 18			19	
20	Refundable credits from:				
a	Form 2439	20a			
b	Form 4136	20b	1,240.		
C	Reserved for future use	20c			
d	Other (attach statement - see instructions)				
21	Total credits. Add lines 20a through 20d		 	21	1,240.
22	Reserved for future use			22	
23	Total payments and credits. Add lines 19 and 21. Enter here and on page 1, line 33			23	1,240.
_					Earm 1120 (2021)

Form 1120 (2021) LONG COVE		SOCIATION INC.	**_*	**2304	Page 4
	nation (see instructions)				<u> </u>
1 Check accounting method: a	Cash b X Accrual	c Other (specify) ▶		Yes	No
 See the instructions and enter the: a Business activity code no. ► 5313 	210				
b Business activity ► HOMEOV					
c Product or service COMMON					
· · · · · · · · · · · · · · · · · · ·		rv controlled aroup?			X
If "Yes," enter name and EIN of the pa					
4 At the end of the tax year:					
a Did any foreign or domestic corporati	on, partnership (including any enti [†]	ty treated as a partnership), trus	t, or tax-exempt		
organization own directly 20% or mor					
			le G)		X
b Did any individual or estate own direc					
classes of the corporation's stock ent		t II of Schedule G (Form 1120)	(attach Schedule G)		X
5 At the end of the tax year, did the cor		6 db - 1 - 1 - 1 - 1			
a Own directly 20% or more, or own, di					x
foreign or domestic corporation not in If "Yes," complete (i) through (iv) belo		Schedule? For fules of construct			
		(ii) Employer	(iii) Country of	(iv) Perce	
(i) Name of Corp	oration	Identification Number (if any)	(iii) Country of Incorporation	Owned in Stoc	
b Own directly an interest of 20% or mo	re, or own, directly or indirectly, a	n interest of 50% or more in any	/ foreign or domestic partnership		
(including an entity treated as a partn		of a trust? For rules of construc	tive ownership, see instructions		X
If "Yes," complete (i) through (iv) belo	<u>W.</u>	(ii) Employer		(iv) Maxii	mum
(i) Name of E	ntity	Identification Number	(iii) Country of Organization	Percentage C	Owned in
		(if any)	g	Profit, Loss, o	or Capital
6 During this tax year, did the corporati	on pay dividends (other than stock	dividends and distributions in e	exchange for stock) in		
excess of the corporation's current ar					x
If "Yes," file Form 5452, Corporate Re			452.		
If this is a consolidated return, answe					
7 At any time during the tax year, did or	ne foreign person own, directly or i	ndirectly, at least 25% of the tot	al voting power of all		
classes of the corporation's stock ent	tled to vote or at least 25% of the	total value of all classes of the c	orporation's stock?		X
For rules of attribution, see section 3	8. If "Yes," enter:				
(a) Percentage owned 🕨	and (b) Owner's co	untry 🕨			
(c) The corporation may have to file F	orm 5472, Information Return of	a 25% Foreign-Owned U.S. Corp	poration or a Foreign		
Corporation Engaged in a U.S. Trade	or Business. Enter the number of F	orms 5472 attached 🕨			
			▶		
If checked, the corporation may have					
9 Enter the amount of tax-exempt intere	•	· · · · ·			
10 Enter the number of shareholders at t					
11 If the corporation has an NOL for the				▶ └──	
If the corporation is filing a consolida	ea return, the statement required t	by Regulations section 1.1502-2	n(b)(3) must be attached		
or the election will not be valid.	n prior tou uppro /de net reduce 141	au anu daduatian arrested arr			
12 Enter the available NOL carryover from			\$ 4,124,563.		
page 1, line 29a.)	<u></u>		▶\$ 4,124,563 .		1

Form 1120 (2021) LONG COVE CLUB OWNER'S ASSOCIATION INC.

	Schedule K Other Information (continued from page 4)		
	Are the corporation's total receipts (page 1, line 1a, plus lines 4 through 10) for the tax year and its total assets at the end of the	Yes	No
	tax year less than \$250,000?		X
	If "Yes," the corporation is not required to complete Schedules L, M-1, and M-2. Instead, enter the total amount of cash		
	distributions and the book value of property distributions (other than cash) made during the tax year 🕨 \$		
14	Is the corporation required to file Schedule UTP (Form 1120), Uncertain Tax Position Statement? See instructions		X
	If "Yes," complete and attach Schedule UTP.		
	Did the corporation make any payments in 2021 that would require it to file Form(s) 1099?		
b	If "Yes," did or will the corporation file required Form(s) 1099?	X	
16	During this tax year, did the corporation have an 80%-or-more change in ownership, including a change due to redemption of its own stock?		x
17	During or subsequent to this tax year, but before the filing of this return, did the corporation dispose of more than 65% (by value)		
	of its assets in a taxable, non-taxable, or tax deferred transaction?		X
18	Did the corporation receive assets in a section 351 transfer in which any of the transferred assets had a fair market basis or fair market value of more than \$1 million?		x
19	During the corporation's tax year, did the corporation make any payments that would require it to file Forms 1042 and 1042-S		
	under chapter 3 (sections 1441 through 1464) or chapter 4 (sections 1471 through 1474) of the Code?		X
20	Is the corporation operating on a cooperative basis?		X
21	During the tax year, did the corporation pay or accrue any interest or royalty for which the deduction is not allowed under section		
	267A? See instructions		X
	If "Yes," enter the total amount of the disallowed deductions > \$	_	
22	Does the corporation have gross receipts of at least \$500 million in any of the 3 preceding tax years? (See sections 59A(e)(2) and (3))		x
	If "Yes," complete and attach Form 8991.		
23	Did the corporation have an election under section 163(j) for any real property trade or business or any farming business in effect		v
~ 4	during the tax year? See instructions		X X
	Does the corporation satisfy one or more of the following? See instructions		
	The corporation owns a pass-through entity with current, or prior year carryover, excess business interest expense.		
D	The corporation's aggregate average annual gross receipts (determined under section 448(c)) for the 3 tax years preceding the		
	current tax year are more than \$26 million and the corporation has business interest expense.		
C	The corporation is a tax shelter and the corporation has business interest expense. If "Yes," complete and attach Form 8990.		
25	Is the corporation attaching Form 8996 to certify as a Qualified Opportunity Fund?		x
20	If "Yes," enter amount from Form 8996, line 15		
26	Since December 22, 2017, did a foreign corporation directly or indirectly acquire substantially all of the properties held directly or	-	
20	indirectly by the corporation, and was the ownership percentage (by vote or value) for purposes of section 7874 greater than		
	50% (for example, the shareholders held more than 50% of the stock of the foreign corporation)? If "Yes," list the ownership		
	percentage by vote and by value. See instructions		x
	Percentage: By Vote By Value By Value		
		orm 1120	(2021)
			(

Form 1120 (2021) LONG COVE CLUB OWNER'S ASSOCIATION INC.

-*23<u>04</u> Page 6

S	chedule L Balance Sheets per Books	Beginning o	f tax year	End of t	ax year
	Assets	(a)	(b)	(C)	(d)
1	Cash		2,485,275.		3,670,205.
	Trade notes and accounts receivable	193,599.		229,375.	
b	Less allowance for bad debts	()	193,599.	()	229,375.
3	Inventories		171,250.	-	172,573.
4	U.S. government obligations			-	
5	Tax-exempt securities			-	
6	Other current assets (att. stmt.) STMT 6		204,318.	-	25,925.
7	Loans to shareholders				
8	Mortgage and real estate loans				
9	Other investments (att. stmt.)	00 440 506		00.050.401	
	Buildings and other depreciable assets	28,442,526.	10 100 011	29,252,421.	10 000 000
	Less accumulated depreciation	(16,272,885.)	12,169,641.	(17,222,444.)	12,029,977.
	Depletable assets				
	Less accumulated depletion	()	0 800 800	()	
	Land (net of any amortization)		2,792,790.		2,792,790.
	Intangible assets (amortizable only)				
	Less accumulated amortization	()	22 252)	220 690
14	Other assets (att. stmt.) STMT 7	-	22,253.		239,689.
15	Total assets	-	18,039,126.		19,160,534.
40	Liabilities and Shareholders' Equity		202 005		401 047
16	Accounts payable		382,895.	-	401,047. 30,392.
17	Mortgages, notes, bonds payable in less than 1 year		348,002.		512,225.
18 19	Other current liabilities (att. stmt.) STMT 8		540,002.		JI2,22J.
20	Loans from shareholders Mortgages, notes, bonds payable in 1 year or more		302,049.	-	170,000.
20	Other liabilities (att. stmt.)		502,049.	-	170,000.
21	Capital stock: a Preferred stock				
22	b Common stock				
23	Additional paid-in capital		10,715,269.		13,667,365.
24	Appropriated (attach statement)		10//10/2007		
25	Retained earnings - Unappropriated		6,290,911.	1	4,379,505.
26	Adjustments to shareholders' equity (attach statement)				
27	Less cost of treasury stock		()		()
28	Total liabilities and shareholders' equity		18,039,126.	1	19,160,534.
	chedule M-1 Reconciliation o	f Income (Loss) per E		per Return	
	Note: The corporation m	ay be required to file Schedule	M-3. See instructions.		
1	Net income (loss) per books		7 Income recorded on t	books this year not	
2	Federal income tax per books		included on this retur	n (itemize):	
3	Excess of capital losses over capital gains		Tax-exempt interest	\$	
4	Income subject to tax not recorded on books this year				
	(itemize):				
			8 Deductions on this re	•	
5	Expenses recorded on books this year not		against book income		
	deducted on this return (itemize):		a Depreciation	. \$	
	a Depreciation \$	-	b contributions	\$	
	b contributions \$	-			
	c entertainment \$	-			
	Add lines 1 through 5 chedule M-2 Analysis of Unar	 propriated Retained	10 Income (page 1, line 2	28) - line 6 less line 9	5)
		6 200 011			5 <u>7</u>
1		1 011 406	-	ash	
2	Net income (loss) per books	-1,911,406		tock	
3	Other increases (itemize):	-		roperty	ļ
		-	• Other decreases (item	nize) :	
		-	7 Add lines 5 and 6		
4	Add lines 1, 2, and 3	4,379,505	• 8 Balance at end of veal	r (line 4 less line 7)	4,379,505.

Form 1125-A

(Rev. November 2018)

Cost of Goods Sold

Attach to Form 1120, 1120-C, 1120-F, 1120S, or 1065.

OMB No. 1545-0123

Department of the Treasury Internal Revenue Service	Go to www.irs.gov/Form1125A for the latest information.		
Name		Emp	loyer Identification number
LONG COV	E CLUB OWNER'S ASSOCIATION INC.	+	**-***2304
1 Inventory at beginni	ng of year	1	171,250.
		2	1,186,130.
3 Cost of labor		3	
4 Additional section 2	63A costs (attach schedule)	4	
		5	
6 Total. Add lines 1 t		3	1,357,380.
7 Inventory at end of y	/ear	7	172,573.
•	Subtract line 7 from line 6. Enter here and on Form 1120, page 1, line 2 or the our tax return. See instructions	3	1,184,807.
(i) X Cost (ii) Lower of	ised for valuing closing inventory: f cost or market pecify method used and attach explanation)		
b Check if there was a	writedown of subnormal goods		
	ventory method was adopted this tax year for any goods (if checked, attach Form 970)		►
	y method was used for this tax year, enter amount of closing inventory computed	bd	
e If property is produc	ced or acquired for resale, do the rules of Section 263A apply to the entity? See instructions		Yes 🗴 No
f Was there any chang If "Yes," attach expla	ge in determining quantities, cost, or valuations between opening and closing inventory?		Yes 🗴 No
	n Art Notico, eco poperato instructione	Eor	m 1125-A (Day 11 2019)

For Paperwork Reduction Act Notice, see separate instructions.

Form **1125-A** (Rev. 11-2018)

Credit for Federal Tax Paid on Fuels

► Go to www.irs.gov/Form4136 for instructions and the latest information.

Taxpayer identification number

Note: CRN is credit reference number.

-*2304 LONG COVE CLUB OWNER'S ASSOCIATION INC.

Caution: Claimant has the name and address of the person who sold the fuel to the claimant and the dates of purchase. For claims on lines 1c and 2b (type of use 13 or 14), 3d, 4c, and 5, claimant has not waived the right to make the claim. For claims on lines 1c and 2b (type of use 13 or 14), claimant certifies that a certificate has not been provided to the credit card issuer.

Nontaxable Use of Gasoline 1

		(a) Type of use	(b) Rate	(c) Gallons	(d) Amount of credit	(e) CRN
а	Off-highway business use		\$.183	6,775		
b	Use on a farm for farming purposes		.183	>		362
с	Other nontaxable use (see Caution above line 1)		.183		\$ 1,240.	
d	Exported		.184			411

Nontaxable Use of Aviation Gasoline 2

		(a) Type of use	(b) Rate	(c) Gallons	(d) Amount of credit	(e) CRN
а	Use in commercial aviation (other than foreign trade)		\$.15		\$	354
b	Other nontaxable use (see Caution above line 1)		.193			324
с	Exported		.194			412
d	LUST tax on aviation fuels used in foreign trade		.001			433

Nontaxable Use of Undyed Diesel Fuel 3

	Claimant certifies that the diesel fuel did not contain visit	ole evidence of d	ye.		
	Exception. If any of the diesel fuel included in this claim	did contain visib	le evidence	of dye, attach an expl	anation and check here
		(a) Type of use	(b) Rate	(c) Gallons	(d) Amount of credit
а	Nontaxable use		\$.243		
b	Use on a farm for farming purposes		.243	ſ	\$
с	Use in trains		.243		
d	Use in certain intercity and local buses (see Caution				
	above line 1)		.17		

e Exported

Nontaxable Use of Undyed Kerosene (Other Than Kerosene Used in Aviation) 4

Claimant certifies that the kerosene did not contain visible evidence of dye. Exception. If any of the kerosene included in this claim did contain visible evidence of dye, attach an explanation and check here (e) CRN (a) Type of use (b) Rate (c) Gallons (d) Amount of credit Nontaxable use taxed at \$.244 \$.243 а b Use on a farm for farming purposes .243 346 Use in certain intercity and local buses (see Caution С above line 1) .17 347 d Exported .244 414 Nontaxable use taxed at \$.044 .043 377 е Nontaxable use taxed at \$.219 .218 369

.244

For Paperwork Reduction Act Notice, see the separate instructions. LHA

Form 4136 (2021)

(e) CRN

360 353

350

413





Name (as shown on your income tax return)

5 Kerosene Used in Aviation

		(a) Type of use	(b) Rate	(c) Gallons	(d) Amount of credit	(e) CRN
а	Kerosene used in commercial aviation (other than					
	foreign trade) taxed at \$.244		\$.200		\$	417
b	Kerosene used in commercial aviation (other than					
	foreign trade) taxed at \$.219		.175			355
с	Nontaxable use (other than use by state or local					
	government) taxed at \$.244		.243			346
d	Nontaxable use (other than use by state or local					
	government) taxed at \$.219		.218			369
е	LUST tax on aviation fuels used in foreign trade		.001			433

6 Sales by Registered Ultimate Vendors of Undyed Diesel Fuel

Registration No. 🕨

Claimant certifies that it sold the diesel fuel at a tax-excluded price, repaid the amount of tax to the buyer, or has obtained the written consent of the buyer to make the claim. Claimant certifies that the diesel fuel did not contain visible evidence of dye.

	Exception. If any of the diesel fuel included in this claim did contain visible evidence of dye, attach an explanation and check here					
		(b) Rate	(c) Gallons	(d) Amount of credit	(e) CRN	
а	Use by a state or local government	\$.243		\$	360	
b	Use in certain intercity and local buses	.17			350	

7 Sales by Registered Ultimate Vendors of Undyed Kerosene (Other Than Kerosene For Use in Aviation)

Registration No.

Claimant certifies that it sold the kerosene at a tax-excluded price, repaid the amount of tax to the buyer, or has obtained the written consent of the buyer to make the claim. Claimant certifies that the kerosene did not contain visible evidence of dye.

Exception. If any of the kerosene included in this claim did contain visible	(b) Rate	(c) Gallons	(d) Amount of credit	(e) CRN
a Use by a state or local government	\$.243)		
o Sales from a blocked pump	.243	y	\$	346
Use in certain intercity and local buses	.17			347

8 Sales by Registered Ultimate Vendors of Kerosene For Use in Aviation. Registration No. ►

Claimant sold the kerosene for use in aviation at a tax-excluded price and has not collected the amount of tax from the buyer, repaid the amount of tax to the buyer, or has obtained the written consent of the buyer to make the claim. See the instructions for additional information to be submitted.

\$	355
\$	355
	417
	418
	346
	369
	433

Form 4136 (2021)

Reserved for future use 9

9	Reserved for future use	Registration No.			
		(b) Rate	(c) Gallons of alcohol	(d) Amount of credit	(e) CRN
а	Reserved for future use			\$	
b	Reserved for future use				

Biodiesel or Renewable Diesel Mixture Credit 10

Registration No.

Biodiesel mixtures. Claimant produced a mixture by mixing biodiesel with diesel fuel. The biodiesel used to produce the mixture met ASTM D6751 and met EPA's registration requirements for fuels and fuel additives. The mixture was sold by the claimant to any person for use as a fuel or was used as a fuel by the claimant. Claimant has attached the Certificate for Biodiesel and, if applicable, the Statement of Biodiesel Reseller. Renewable diesel mixtures. Claimant produced a mixture by mixing renewable diesel with liquid fuel (other than renewable diesel). The renewable diesel used to produce the renewable diesel mixture was derived from biomass, met EPA's registration requirements for fuels and fuel additives, and met ASTM D975, D396, or other equivalent standard approved by the IRS. The mixture was sold by the claimant to any person for use as a fuel or was used as a fuel by the claimant. Claimant has attached the Certificate for Biodiesel and, if applicable, Statement of Biodiesel Reseller, both of which have been edited as discussed in the instructions for line 10. See the instructions for line 10 for information about renewable diesel used in aviation.

		(b) Rate	(c) Gallons of biodiesel or renewable diesel	(d) Amount of credit	(e) CRN
а	Biodiesel (other than agri-biodiesel) mixtures	\$ 1.00		\$	388
b	Agri-biodiesel mixtures	1.00			390
с	Renewable diesel mixtures	1.00			307

Nontaxable Use of Alternative Fuel 11

	Caution: There is a reduced credit rate for use in certain intercity and local buses (type of use 5). See instructions.						
		(a) Type of use	(b) Rate	(c) Gallons, or gasoline or diesel gallon equivalents	(d) Amount of credit	(e) CRN	
а	Liquefied petroleum gas (LPG)		\$.183		\$	419	
b	"P Series" fuels		.183			420	
с	Compressed natural gas (CNG)		.183			421	
d	Liquefied hydrogen		.183			422	
е	Fischer-Tropsch process liquid fuel from coal						
	(including peat)		.243			423	
f	Liquid fuel derived from biomass		.243			424	
g	Liquefied natural gas (LNG)		.243			425	
h	Liquefied gas derived from biomass		.183			435	

12 **Alternative Fuel Credit**

		(b) Rate	(c) Gallons, or gasoline or diesel gallon equivalents	(d) Amount of credit	(e) CRN
а	Liquefied petroleum gas (LPG) (see instructions)	\$.50		\$	426
b	"P Series" fuels	.50			427
с	Compressed natural gas (CNG) (see instructions)	.50			428
d	Liquefied hydrogen	.50			429
е	Fischer-Tropsch process liquid fuel from coal (including peat)	.50			430
f	Liquid fuel derived from biomass	.50			431
g	Liquefied natural gas (LNG) (see instructions)	.50			432
h	Liquefied gas derived from biomass	.50			436
i	Compressed gas derived from biomass	.50			437

Form 4136 (2021)

13 **Registered Credit Card Issuers**

13	Registered Credit Card Issuers	Registration No. 🕨				
		(b) Rate	(c) Gallons	(d) Amount of credit	(e) CRN	
а	Diesel fuel sold for the exclusive use of a state or local government	\$.243		\$	360	
b	Kerosene sold for the exclusive use of a state or local government	.243			346	
С	Kerosene for use in aviation sold for the exclusive use of a state or					
	local government taxed at \$.219	.218			369	

14 Nontaxable Use of a Diesel-Water Fuel Emulsion

	Caution: There is a reduced credit rate for use in certain intercity and local buses (type of use 5). See instruptions.					
		(a) Type of use	(b) Rate	(c) Gallons	(d) Amount of credit	(e) CRN
а	Nontaxable use		\$.197		\$	309
b	Exported		.198			306

Diesel-Water Fuel Emulsion Blending 15

15 Diesel-Water Fuel Emulsion Blending	Registration No. 🕨				
	(b) Rate	(c) Gallons	(d) Amount of credit	(e) CRN	
Blender credit	\$.046		\$	310	

Exported Dyed Fuels and Exported Gasoline Blendstocks 16

		(b) Rate	(c) Gallons		(d) Amount of credit	(e) CRN
а	Exported dyed diesel fuel and exported gasoline blendstocks taxed at \$.001	\$.001		\$		415
b	Exported dyed kerosene	.001				416
17	Total income tax credit claimed. Add lines 1 through 16, column (d). E Schedule 3 (Form 1040), line 12; Form 1120, Schedule J, line 20b; Form Form 1041, Schedule G, line 16b; or the proper line of other returns	1120-S, line	23c;	17 \$	1,240.	
					Form -	136 ₍₂₀₂₁₎

Form 3800
Department of the Treasury Internal Revenue Service (99)
Name(s) shown on return

General Business Credit

Go to www.irs.gov/Form3800 for instructions and the latest information.
 You must attach all pages of Form 3800, pages 1, 2, and 3, to your tax return.

Identifying number

OMB No. 1545-0895

۱me

22

Ĺ

LC	NG COVE CLUB OWNER'S ASSOCIATION INC.	**_	***2304
	art I Current Year Credit for Credits Not Allowed Against Tentative Minimum Tax (TMT)		
_	(See instructions and complete Part(s) III before Parts I and II.)		
1	General business credit from line 2 of all Parts III with box A checked	1	0.
2	Passive activity credits from line 2 of all Parts III with box B checked 2		
3	Enter the applicable passive activity credits allowed for 2021. See instructions	3	
4	Carryforward of general business credit to 2021. Enter the amount from line 2 of Part III with box C		
•	checked. See instructions for statement to attach	4	
	Check this box if the carryforward was changed or revised from the original reported amount		
5			
Ŭ	checked	5	
6	Add lines 1, 3, 4, and 5	6	
	art II Allowable Credit		
7	Regular tax before credits:		
'	 Individuals. Enter the sum of the amounts from Form 1040, 1040-SR, or 1040-NR, 		
	line 16, and Schedule 2 (Form 1040), line 2		
	Corporations. Enter the amount from Form 1120, Schedule J, Part I, line 2; or the		
		7	0.
	applicable line of your return Estates and trusts. Enter the sum of the amounts from Form 1041. Schedule G.	-	0.
	lines 1a and 1b, plus any Form 8978 amount included on line 1d; or the amount from		
~	the applicable line of your return		
8	Alternative minimum tax:		
	Individuals. Enter the amount from Form 6251, line 11		0
	Corporations. Enter -0-	8	0.
	• Estates and trusts. Enter the amount from Schedule I (Form 1041), line 54)		
•	Add lines 7 and 9		0.
9	Add lines 7 and 8	9	0.
40.	Foreign tax credit		
		-	
	Certain allowable credits (see instructions)	10-	
C	Add lines 10a and 10b	10c	
	Not be seen that O the states do from the O there a big the state do the set of the do		0.
11	Net income tax. Subtract line 10c from line 9. If zero, skip lines 12 through 15 and enter -0- on line 16	11	0.
12	Net regular tax. Subtract line 10c from line 7. If zero or less, enter -0- <u>12</u> 0.	-	
13	Enter 25% (0.25) of the excess, if any, of line 12 over \$25,000. See		
	instructions 13	-	
14	Tentative minimum tax:		
	Individuals. Enter the amount from Form 6251, line 9		
	Corporations. Enter -0-	-	
	Estates and trusts. Enter the amount from Schedule I (Form 1041), line 52		
15	Enter the greater of line 13 or line 14	15	
16	Subtract line 15 from line 11. If zero or less, enter -0-	16	
17	Enter the smaller of line 6 or line 16	17	
	C corporations: See the line 17 instructions if there has been an ownership change, acquisition, or		
	reorganization.		
LHA	A For Paperwork Reduction Act Notice, see separate instructions.		Form 3800 (2021)

Form 3800 (2021) LONG COVE CLUB OWNER'S ASSOCIATION INC.

Pa	art II	Allowable Credit (continued)		
Not	e: If yo	ou are not required to report any amounts on line 22 or 24 below, skip lines 18 through 25 and enter -0- on line	26.	
18	Multi	ply line 14 by 75% (0.75). See instructions	18	
19		the greater of line 13 or line 18		
10				
20	Subti	ract line 19 from line 11. If zero or less, enter -0-	20	
21	Subti	ract line 17 from line 20. If zero or less, enter -0-	21	
22	Com	bine the amounts from line 3 of all Parts III with box A, C, or D checked	22	
23	Passi	ive activity credit from line 3 of all Parts III with box B checked		
24	Enter	the applicable passive activity credit allowed for 2021. See instructions	24	
25	Add I	lines 22 and 24	25	
26		owerment zone and renewal community employment credit allowed. Enter the smaller of line 21		
	-	e 25	26	
27	Subti	ract line 13 from line 11. If zero or less, enter -0-	27	0.
28	Add I	lines 17 and 26	28	0.
29	Subti	ract line 28 from line 27. If zero or less, enter -0-	29	0.
30	Enter	the general business credit from line 5 of all Parts III with box A checked	30	775.
31	Rese	rved	31	
32	Passi	ive activity credits from line 5 of all Parts III with box B checked 32	_	
33	Enter	the applicable passive activity credits allowed for 2021. See instructions	33	
34		forward of business credit to 2021. Enter the amount from line 5 of Part III with box C checked		
		ine 6 of Part III with box G checked. See instructions for statement to attach	-	5,465.
	Chec	k this box if the carryforward was changed or revised from the original reported amount		▶∟
35	Carry	back of business credit from 2022. Enter the amount from line 5 of Part III with box D checked.		
	See i	nstructions	35	
36	Add I	lines 30, 33, 34, and 35	36	6,240.
				0
37	Enter	the smaller of line 29 or line 36	37	0.
38	Cred	it allowed for the current year. Add lines 28 and 37.		
	Repo	rt the amount from line 38 (if smaller than the sum of Part I, line 6, and Part II, lines 25 and 36,		
	see ir	nstructions) as indicated below or on the applicable line of your return.		
	• Ind	ividuals. Schedule 3 (Form 1040), line 6		
		rporations. Form 1120, Schedule J, Part I, line 5c		
	• Est	ates and trusts. Form 1041, Schedule G, line 2b	38	Ο.

Form **3800** (2021)

Form	3800 (2021)			Page 3
Name(s	s) shown on return			Identifying number
	LONG COVE CLUB OWNER'S ASSOCIATIO			**-**2304
Par	t III General Business Credits or Eligible Small Business Credi	ts (see	instructions)	
Com	blete a separate Part III for each box checked below. See instructions.			
Α	General Business Credit From a Non-Passive Activity E	ved		
В	General Business Credit From a Passive Activity F	ved		
С		le Small	Business Credit Carryfor	wards
D	General Business Credit Carrybacks H			
	If you are filing more than one Part III with box A or B checked, complete and attach			·
	Parts III with box A or B checked. Check here if this is the consolidated Part III (a) Description of credit			
	: On any line where the credit is from more than one source, a separate Part III is nee	ded	(b) Enter EIN if claiming the credit from a pass-through entity.	(c) Enter the appropriate amount.
	ach pass-through entity. Investment (Form 3468, Part II only) (attach Form 3468)	1a	from a pass-through entity.	
1a ⊾				
b	Reserved	1b		
C d	Increasing research activities (Form 6765) Low-income housing (carryforward only) (see instructions)	1c 1d		
d		1u 1e		
e f	Disabled access (Form 8826)* Renewable electricity, refined coal, and Indian coal production (Form 8835)			
	Indian employment (Form 8845)	1g		-
g h	Orphan drug (Form 8820)	1h		·
i	New markets (Form 8874)	11		
i	Small employer pension plan startup costs and auto-enrollment (Form 8881)			
, k	Employer-provided child care facilities and services (Form 8882)*	-1k		
Ĩ	Biodiesel and renewable diesel fuels (attach Form 8864)	11		
m	Low sulfur diesel fuel production (Form 8896)	1m		
n	Distilled spirits (Form 8906)	1n		
0	Nonconventional source fuel (carryforward only)	10		
р	Energy efficient home (Form 8908)	1p		
q	Energy efficient appliance (carryforward only)	1q		
r	Alternative motor vehicle (Form 8910)	1r		
s	Alternative fuel vehicle refueling property (Form 8911)	1s		
t	Enhanced oil recovery credit	1t		
u	Mine rescue team training (Form 8923)	1u		
v	Agricultural chemicals security (carryforward only)	1v		
w	Employer differential wage payments (Form 8932)	1w		
x	Carbon oxide sequestration (Form 8933)	1x		
у	Qualified plug-in electric drive motor vehicle (Form 8936)	1y		
z	Qualified plug-in electric vehicle (carryforward only)	1z		
aa	Employee retention (Form 5884-A)	1aa		
bb	General credits from an electing large partnership (carryforward only)	1bb		
zz	Other. Oil and gas production from marginal wells (Form 8904) and certain other			
	credits (see instructions)	1zz		
2	Add lines 1a through 1zz and enter here and on the applicable line of Part I	2		
3	Enter the amount from Form 8844 here and on the applicable line of Part II	3		
4a	Investment (Form 3468, Part III) (attach Form 3468)	4a		
b	Work opportunity (Form 5884)	4b		
с	Biofuel producer (Form 6478)	4c		
d	Low-income housing (Form 8586)			
е	Renewable electricity, refined coal, and Indian coal production (Form 8835)	4e		
f	Employer social security and Medicare taxes paid on certain employee			
	tips (Form 8846)	4f		775.
g	Qualified railroad track maintenance (Form 8900)	4g		
h	Small employer health insurance premiums (Form 8941)			
i	Increasing research activities (Form 6765)			
j	Employer credit for paid family and medical leave (Form 8994)			
z	Other	4z		
5	Add lines 4a through 4z and enter here and on the applicable line of Part II			775.
6	Add lines 2, 3, and 5 and enter here and on the applicable line of Part II	6		775.

-	3800 (2021)			Page 3
Name(s) shown on return			dentifying number
	LONG COVE CLUB OWNER'S ASSOCIATION			**-**2304
	t III General Business Credits or Eligible Small Business Cred	its (see	e instructions)	
Com	plete a separate Part III for each box checked below. See instructions.			
Α	General Business Credit From a Non-Passive Activity E			
В	General Business Credit From a Passive Activity F Rese			
С			Business Credit Carryfor	wards
D	General Business Credit Carrybacks H			
	If you are filing more than one Part III with box A or B checked, complete and attach			•
	Parts III with box A or B checked. Check here if this is the consolidated Part III (a) Description of credit			
	: On any line where the credit is from more than one source, a separate Part III is need	eded	(b) Enter EIN if claiming the credit from a pass-through entity.	(C)
	ach pass-through entity. Investment (Form 3468, Part II only) (attach Form 3468)	10	from a pass-through entity.	Enter the appropriate amount.
1a ⊾				
b	Reserved Increasing research activities (Form 6765)			
с С	Low-income housing (carryforward only) (see instructions)			
d e				
f	Disabled access (Form 8826)* Renewable electricity, refined coal, and Indian coal production (Form 8835)			
g	Indian employment (Form 8845)			
9 h	Orphan drug (Form 8820)			
i	New markets (Form 8874)			
i	Small employer pension plan startup costs and auto-enrollment (Form 8881)			
, k	Employer-provided child care facilities and services (Form 8882)*			
I.	Biodiesel and renewable diesel fuels (attach Form 8864)			
m	Low sulfur diesel fuel production (Form 8896)			
n	Distilled spirits (Form 8906)			
ο	Nonconventional source fuel (carryforward only)			
р	Energy efficient home (Form 8908)			
q	Energy efficient appliance (carryforward only)			
r	Alternative motor vehicle (Form 8910)			
s	Alternative fuel vehicle refueling property (Form 8911)			
t	Enhanced oil recovery credit			
u	Mine rescue team training (Form 8923)			
v	Agricultural chemicals security (carryforward only)			
w	Employer differential wage payments (Form 8932)	1w		
x	Carbon oxide sequestration (Form 8933)	1x		
У	Qualified plug-in electric drive motor vehicle (Form 8936)			
z	Qualified plug-in electric vehicle (carryforward only)	1z		
aa	Employee retention (Form 5884-A)			
bb	General credits from an electing large partnership (carryforward only)	1bb		
zz	Other. Oil and gas production from marginal wells (Form 8904) and certain other			
	credits (see instructions)			
2	Add lines 1a through 1zz and enter here and on the applicable line of Part I			
3	Enter the amount from Form 8844 here and on the applicable line of Part II			
4a	Investment (Form 3468, Part III) (attach Form 3468)			
b	Work opportunity (Form 5884)			
С	Biofuel producer (Form 6478)			
d	Low-income housing (Form 8586)			
e	Renewable electricity, refined coal, and Indian coal production (Form 8835)	4e		
f	Employer social security and Medicare taxes paid on certain employee			5,465.
-	tips (Form 8846)			5,405.
g b	Qualified railroad track maintenance (Form 8900)			
h i	Small employer health insurance premiums (Form 8941)			
i i	Increasing research activities (Form 6765) Employer credit for paid family and medical leave (Form 8994)			
j z	Other			
5	Add lines 4a through 4z and enter here and on the applicable line of Part II			5,465.
6	Add lines 4a through 42 and enter here and on the applicable line of Part II			5,465.
	Add lines 2, 3, and 3 and enter here and on the applicable line of Part II	0		Eorm 2900 (2021)

(Rev. December 2018) Department of the Treasury Internal Revenue Service

Additional Information for Schedule M-3 Filers

OMB No. 1545-0123

Attach to Form 1120.

► Go to www.irs.gov/Form1120 for the latest information.

Name

Employer identification number (EIN)

Name	Employer Identification number (EIN)
LONG COVE CLUB OWNER'S ASSOCIATION INC.	**-***2304
1 Does any amount reported on Schedule M-3 (Form 1120), Part II, line 9 or 10, column (d), reflect allocations	Yes No
to this corporation from a partnership of income, gain, loss, deduction, or credit that are disproportionate to	
this corporation's capital contribution to the partnership or its ratio for sharing other items of the partnership?	X
2 At any time during the tax year, did the corporation sell, exchange, or transfer any interest in an intangible asset to a related person as defined in section 267(b)?	X
3 At any time during the tax year, did the corporation acquire any interest in an intangible asset from a related person as defined in section 267(b)?	X
4a During the tax year, did the corporation enter into a cost-sharing arrangement with any related foreign party on whose behalf the corporation did not file Form 5471, Information Return of U.S. Persons With Respect To Certain Foreign Corporations?	x
b At any time during the tax year, was the corporation a participant in a cost-sharing arrangement with any related foreign party on whose behalf the corporation did not file Form 5471?	X
5 At any time during the tax year, did the corporation make any change in accounting principle for financial accounting purposes? See instructions for the definition of "change in accounting principle"	X
6 At any time during the tax year, did the corporation make any change in a method of accounting for U.S. income tax purposes?	X
7 At any time during the tax year, did the corporation own any voluntary employees' beneficiary association (VEBA) trusts that were used to hold funds designated for employee benefits?	X
8 At any time during the tax year, did the corporation use an allocation method for indirect costs capitalized to self-constructed assets that varied from its financial method of accounting?	X
9 At any time during the tax year, did the corporation treat for tax purposes indirect costs, as defined in Regulations sections 1.263A-1(e)(3)(ii)(F), (G), and (H), as mixed-service costs, as defined in Regulations section 1.263A-1(e)(4)(ii)(C)?	X
Did the corporation, under section 118 or 362(c) and the related regulations, take a return filing position characterizing any amount as a contribution to the capital of the corporation during the tax year by any nonshareholders? Amounts so characterized may include, without limitation, incentives, inducements, money, and property	

SCHEDULE (Form 1120) (Rev. December 2	With Total Assets of \$10 Million or More	OMB No. 1545-0123
Department of the Tr	► Attach to Form 1120 or 1120-C.	
Internal Revenue Ser		Employer identification number
Name of corporat	n (common parent, in consolidated return)	
LONG	COVE CLUB OWNER'S ASSOCIATION INC.	**-**2304
Check applicab	box(es): (1) X Non-consolidated return (2) Consolidated return (Form 1120 on	ly)
	(3) Mixed 1120/L/PC group (4) Dormant subsidiaries schedule attac	ched
Part I	Financial Information and Net Income (Loss) Reconciliation (see instructions)	
X No. G	ration file SEC Form 10-K for its income statement period ending with or within this tax year? tip lines 1b and 1c and complete lines 2a through 11 with respect to that SEC Form 10-K. to line 1b. See instructions if multiple non-tax-basis income statements are prepared. ration prepare a certified audited non-tax-basis income statement for that period?	
X Yes. No. G	tip line 1c and complete lines 2a through 11 with respect to that income statement. to line 1c. ration prepare a non-tax-basis income statement for that period?	
	omplete lines 2a through 11 with respect to that income statement.	
🗌 No. S	p lines 2a through 3c and enter the corporation's net income (loss) per its books and records on line 4a. me statement period: Beginning $01/01/2021$ Ending $12/31/2021$	
b Has the cor	oration's income statement been restated for the income statement period on line 2a? "Yes," attach an explanation and the amount of each item restated.)	
X No.	protion's income statement been restated for any of the five income statement periods immediately preseding the period	on line 0e0
	pration's income statement been restated for any of the five income statement periods immediately preceding the period "Yes," attach an explanation and the amount of each item restated.)	on me za?
X No.		
	corporation's voting common stock publicly traded?	
Yes.		
X No. If	No," go to line 4a.	
b Enter the sy	bol of the corporation's primary U.S. publicly traded voting common stock	
c Enter the ni	e-digit CUSIP number of the corporation's primary publicly traded voting	
common st	sk	
		la −1,911,406.
	unting standard used for line 4a (see instructions): (1) 🔀 GAAP (2) 🗌 IFRS	la -1,911,406.
	tutory (4) Tax-basis (5) Other (specify)	
		ja ()
		jb
		ja ()
		jb
	oss) of other includible foreign disregarded entities (attach statement)	
		7c
		8
		9
		Oa
b Other statut		Ob
		Oc
11 Net income	-1,911,406.	
	ine 11, must equal Part II, line 30, column (a), or Schedule M-1, line 1 (see instructions).	
	amount (not just the corporation's share) of the assets and liabilities of all entities included or removed on the following	lines.
	Total Assets Total Liabilities	
a Included on	art I, line 4 ▶ 19,160,534. 1,113,664.	
b Removed on		
c Removed on		
d Included on	art I, line 7	

LHA For Paperwork Reduction Act Notice, see the Instructions for Form 1120.

113321 04-01-21

Name & coprovation Common parent, If consolidated shum? LONG COVE CLUB OWNER'S A SASOCIATION INC. Cover aparticulation of CVE CLUB OWNER'S A SASOCIATION INC. Cover aparticulation of CVE CLUB OWNER'S A SASOCIATION INC. Cover aparticulation of CVE Income (2) Parent say (2) Coverstanted elimination Text and autority (3) Transmit and the cover and the cover aparticulation of the Income (2) Transmit and the cover aparticulation of the Income (2) Transmit and the cover aparticulation of the Income (2) Transmit and the cover aparticulation of the Income (2) Transmit and the cover aparticulation of the Income (2) Transmit and the cover aparticulation of the Income (2) Transmit and the cover aparticulation of the cover aparticulation of the Income (2) Transmit and the cover aparticulation of the cover aparti	-	edule M-3 (Form 1120) (Rev. 12-2019)					Page 2
Date statistic model (1) Consistence of a distribution (3) Consistence of a distribution (4) Decemptory Employer identification number Part II Reconciliation of Net Income (Loss) per Alternation Imployer identification number Imployer identification number Part II Reconciliation of Net Income (Loss) per Alternation (Loss) per Alternatio	Nar			Employer identification number			
Check F and coordination (7) 128 and contained Impleyer identification number Part II Beconciliation of Net Income (Loss) per Income Statement of Includible Corporations With Income (Loss) Income (See Instructors) (6) (7) (8) Income (Loss) Income (See Instructors) (6) (7) (8) (7) (8) (8) (7) (8) (7) (8) (7) (8) (8) (7) (8) (8) (7) (8) (8) (7) (8) (8) (7) (8) (8) (7) (8) (8) (7) (8) (8) (7) (8) (8) (7) (8) (8) (7) (8) (8) (7) (8) (8) (7) (8) (8) (7) (8) (8) (7) (8) (8) (8) (8) (1) (1) (8) (1) (1) (8) (8) (1) (8) (8) (1) (8) (8) (8) (1) (1) (8) (8) (8							
Name Employer identification number Part II Reconciliation of Net Income (Loss) per Income Statement of Includible Corporations With Income (Loss) per Income Statement of Includible Corporations With Income (Loss) per Income Statement of Includible Corporations With Income (Loss) per Income Statement of Includible Corporations With Income (Loss) per Income Statement of Includible Corporations With Income Statement of Includible Corporations With Income Statement of Includible Corporations With Income Statement of Includible Corporations With Income Statement of Includible Corporations With Income Statement of Includible Corporations With Income Statement of Includible Corporations With Income Statement of Includible Corporations With Income Statement of Includible Corporations With Income Statement of Includible Corporations With Views (Includible Corporations (Includible Corporatins (Includible Corporatins (Includible Corporations (In				solidated eliminations (4)	Subsidia	iry corp (5)	Mixed 1120/L/PC group
Taxable Income per Return (see instructions) Income (Las) Intens (Hrough 12) Income detements for lines (Hrough 12) Income detements of personally stated Income detements of personally stated Base of the set of the se			1120 eliminations			Employer ide	entification number
Taxable Income per Return (see instructions) Income (Las) Intens (Hrough 12) Income detements for lines (Hrough 12) Income detements of personally stated Income detements of personally stated Base of the set of the se							
Income (Lass) Items (All as is diskingts for finits a lift function 12) Income (Lass) Items (All as is diskingts for finits a lift function 12) Income (Lass) Items (All as is diskingt for finits a lift function 12) Income (Lass) Items (All as is diskingt for finits a lift function 12) Income (Lass) Items Income (La	F			tatement of Includ	lible Corp	orations	With
(Alloch Stabilited Stability (1) Intrologin (2) 1 Interaction Interaction Interaction 2 Creace Statement Interaction Interaction 3 Statement Interaction Interaction 4 Creace Statement Interaction Interaction 5 Creace Statement Interaction Interaction 6 Creace Statement Interaction Interaction 7 Statement Interaction Interaction 8 Creace Statement Interaction Interaction 9 Creace Statement Interaction Interaction 9 Creace Statement Interaction Interaction 10 Interaction Interaction Interaction 11 Interaction Interaction Interaction 12 Interaction Interaction Interaction 13 Interaction Interaction Interaction 14 Interaction Interaction Interaction 10			(a)		((Dorma	c)	(d)
corports/sign corports/sign 2 corports/sign corports/sign 3 stder1, C.F., and within its includure corports/sign 4 corports/sign corports/sign 5 corports/sign corports/sign 6 micropic state/sign corports/sign 10 incore (seal from fracep partersities corports/sign 11 interest incore (seal from fracep partersities corports/sign 12 interes relating to reportable interest corports/sign corportable 13 interest incore (seal from fracep partersities corportable 14 footal accuration (seal signsmmt corportable 15 becing sign from Schedule D, excluding amounts from pass-through entities, atconding amounts from pass-through entities, atconding interest sock losses corportable 2 offer finational sign from Schedule D, excluding amounts from pass-through entities, atconding interest sock losses corportable 2 intermediation mass. frough entities, atconding interest sock losses corportable 2 intermediation mass. frough entities, atconding interest sock losses corportable 2 intermediation mass. frough entities, atconding interest sock losses corportable 2 intermediation mass. frough entities, atconding interestore frant intendary at the sock losses of tran breace at the soc		с с ,			Differ	ence	
3 staps1; GF, and ankler inclusions	1	Income (loss) from equity method foreign corporations					
4 draw is the folging task demend paid 5 choose holds in which are privately and 6 draw is the folging task demend paid 7 considered in the folging task demend paid 9 score flows from U.S. pathematike 10 fixed is the folging task demend paid 11 fixed is folging task demend paid 12 fixed is folging task demend paid 13 fixed is folging task demend paid 14 fold accurate (cos) form (see instructions) 15 deal fixed is folging task demend paid 16 Mark t-b-market income (see instructions) 16 Mark t-b-market income (see instructions) 17 deal accurate (cos) 18 deal fixed instructions 19 Section 481(a) adjustment 19 Section 481(a) adjustments 19 Section 481(a) adjustments 19 Section 481(a) adjustments 19 Section 481(a) adjustments 10 Intermed/deferred revenue 21 two reverses 22 synthese store fisses and adjustment 19 Section 481(a) adjustments 19 Section 481(a) adjustments 19 Section 481(a) adjustment 19 Section 481(a) adjustments 10 Intermed/deferred revenue 21 two reverses 21 tworeverses	2	Gross foreign dividends not previously taxed					
6 6 0.00000 0.00000	3	Subpart F, QEF, and similar inc inclusions	_				
b b	4	Gross-up for foreign taxes deemed paid					
6 consideration 8 the other horizon to the set of indication of the other parameters in comparison of the other parameters in compared the other parameters in compared to the otheres in compared to the other parameters in c	5						
7 consolution 9 9 incore idea to includible consolutions 9 10 incore idea to includible consolutions 9 11 incore idea to includible consolutions 9 12 inters relating to reportable 9 13 interest income (see instructions) 12 14 incore idea to cash adjustment 14 15 Hedging transactions 14 16 Mark-to-market income (oss) 1,184,807.e) 17 Cost of goods sold (see instructions) 1 18 state wate makes (or instructions) 1,184,807.e) 19 section 431(a) adjustments 1,184,807.e) 19 contine recognition form forg. 1,184,807.e) 19 section 431(a) adjustments 0 20 income statement gain/toss on sale, exchange, adandomment, worthless stock losses -70,202. 10 market diversent gain/toss on sale, exchange, adandomment losses, and worthless stock losses -124,735. 10 worthless stock losses -124,735. 21 More statewate conditions of asset storm Parket intervention of asset store intervention discover and constructions of asset store intervention of asset store interventions of asset store intervention of asset store intervention of asset store intervention of asset ore intervention o	6	corporations					
9 Incorre loss from Vorging partnerships 10 10 Incorre loss from Vorging partnerships 11 11 Incorre loss from Vorging partnerships 12 12 Items relating to reportable transactions 23, 284. 13 Interest income (see instructions) 23, 284. 14 Ital accrual to cash adjustment 23, 284. 15 Hedging transactions 1 16 Mark-to-market income (loss) (1,184,807.) 17 Cost of goods sold (see instructions) (1,184,807.) 18 adve wate lawer for allow and the loss for an early adjustments 1 20 Intermediate for adjustment information and adjustment inform asset other than inventory adjustment adj	7						
10 income (loss) from other pass-through entities transactions 23,284. 11 income (loss) from other pass-through entities transactions 23,284. 12 interse inform (loss) 23,284. 13 interest income (loss) 23,284. 14 orbit occurs information 23,284. 15 interest income (loss) (1,184,807.) 16 Mark-to-market income (loss) (1,184,807.) 17 Osof of goods solid (see instructions) (1,184,807.) 18 assets offer alleman and/or leasons (1,184,807.) 20 intermed/ideformed revenue (1,184,807.) 21 income statement gain/loss on sale, exchange, abandomment, worthlessness, or other disposition of assets other than inventory and pass-through entities, abandomment losses -70,202. 20 Abandomment losses -70,202. 21 were constand -124,735. 22 Abandomment losses -124,735. 23 Northes stock losses -124,735. 24 orbities stock losses (attach stint.) 0 25 orbities stock losses (attach stint.) 0 26 orbities stock losses (attach stint.) 2,146,638. 1,566. 27 total spense/docurant addition totals 2,146,638. -1,24,735. 28 Other interuns with no differences STMT </td <td>-</td> <td></td> <td></td> <td></td> <td></td> <td></td> <td></td>	-						
11 Income (loss) from other pass-through entities 12 Items relating to reportable 13 Interest income (see instructions) 23,284. 14 Total accrual to cash adjustment 5 15 Hedging transactions 1 18 Mark-to-market income (loss) 1 17 Cost of goods sold (see instructions) 1 18 State versue sets for selers and distingents 1 20 Unearned/defined revenue 1 21 Internet to interest. 1 22 Other passes for other disposition of assets other than inventory and pass. through entities -70, 202. 23a Income tites and disposition of assets other than inventory and pass. through entities and disposition of assets other than inventory and pass. through entities and disposition of assets other than inventory and pass. through entities and disposition of assets other than inventory and pass. through entities and disposition of assets other than inventory and pass. through entities and disposition of assets other than inventory and pass. through entities and disposition of assets other than inventory and pass. through entities and disposition of assets other than inventory and pass. through entities and disposition of assets other than inventory and pass. through entities and disposition of assets other than inventory and pass. through entities and disposition of assets other than inventory and pass. through entities and dispositi							
12 Items relating to reportable transactions 23,284. 13 Interest income (see instructions) 23,284. 14 Total accruations (adjustment) 23,284. 15 Hedging transactions (1,184,807.) 16 Mark-to-market income (loss) (1,184,807.) 17 Oxt of goods sold (see instructions) (1,184,807.) 18 Section 481(a adjustment) (1,184,807.) 20 Interaned/deferred revenue (1,184,807.) 21 Income statement gain/loss on sale, exchange, abandonment (losses, and worthes stock (losses) (2,70,202.) 23 Income statement gain/loss on sale, exchange, abandonment (losses, and worthes stock (losses) -70,202. 24 Owner losses and worthes stock (losses) -70,202. 25 Otter inform pass-through entities, abandonment (losses) -124,735. 26 Otter statement gain/loss reported on Form 4797, line 17, excluding amounts from pass-through entities, abandonment (losses) -124,735. 26 Total income (sold less ind atteres state data). STMT 10, 214,933. -52,967. 27 Total expense/deduction tens (from Part III, line 33) 3,575,674. -4,328,689. 27 Total expense/deduction tens (from Part III, line 33) 3,575,674. -1,911,406. 2,018,322. 2,015. 108,931. 28 Med gaings, in intediminal filteric							
transactions 23,284. 13 Interest income (see instructions) 23,284. 14 Total accurate list cash adjustment 23,284. 15 Hedging transactions (1,184,807.) 16 Mark to-market income (loss) (1,184,807.) 17 Ocst of goods sold (see instructions) (1,184,807.) 18 Set versue lease (for seles and/or lessore) (1,184,807.) 19 Section 481(a) adjustments (1,184,807.) 20 Unsamed/deferred revue (1,184,807.) 18 Sets versue lease (for seles and/or lessore) (1,184,807.) 19 Section 481(a) adjustments (1,184,807.) 20 Unsamed/deferred revue (1,184,807.) 18 Sets versue lease (for seles and/or lessore) (1,184,807.) 21 mozene statement gain/oss on sale, exchange, abandonment losses, and worthless stock losses -70,202. 70,202. 23 al income statement gain/oss on sale, exchange, and mounts from pass-through entities, abandonment losses, and worthless stock losses -124,735. -124,735. 24 Cardiphores with defense stock losses -124,735. -124,735. -124,735. 25 Other nome less lens with defense stock losses -124,735. -124,735. -124,735. 24 Cardiphower used -52,967. 861,946.							
13 Interest income (see instructions) 23,284. 14 Total accrual to cash adjustment 23,284. 15 Heding transactions (1,184,807.) 16 Mark-to-market income (loss) (1,184,807.) 17 Oct of goods sold (see instructions) (1,184,807.) 18 assess diverse and for search and to resorcy (1,184,807.) 19 Section 481(a) adjustments (1,184,807.) 20 Income stage for selera and/or feasorcy (1,184,807.) 21 Income stage for selera and/or feasorcy (1,184,807.) 23a income statement gain/loss on sale, exchange, abandonment, worthless stock losses or other disposition of assets other than inventory and pass-through entities, abandonment losses, reported on from pass-through entities, abandonment losses, and worthless stock losses -70,202. 70,202. 4 Verify ani/oss tork losses (attach stmt.) 9 -124,735. -124,735. 9 Cher jank losses form 4797, line 17, excluding andonnent losses, and worthless stock losses -124,735. -124,735. 2 Total income (loss) items. Combine lines 1 through 23 -52,967. 861,946. 2 Total experse/deduction items (transmit in 11, line 39) 3,575,574. -52,967. 3,	12	. .					
14 Total acrual to cash adjustment 15 Hedging transactions 16 Mark-to-market income (loss) 17 Cost of goods sold (see instructions) 18 ade veruue lase for selfere and/or leasers) 19 Section 481(a) adjustments 20 Order allows deferred revenue 21 term contracts 20 order allows deferred revenue 21 term contracts 20 order allows deferred revenue 21 term contracts 20 order allows contract 20 order allows contract 20 order allows contract 20 order allows contract 21 term contracts 20 order allows contract 21 term contracts 21 term contracts 22 order allows contract 23 income statement gainofs contract 25 order ioner (maints contracts) 26 order ioner (loss) items. 21 order statement gainofs contracts 22 order allows contracts of the statement gainofs contract 25 order ioner (loss) items. 26 order ioner (loss) items. 27 total concert state stock losses 28 order ioner (loss) items. 29 order pair/loss en disposition of sasets other than inventory 22 order j	13		23 284				23 284.
15 Hedging transactions (1,184,807,) 16 Mark-to-market income (loss) (1,184,807,) 17 Cost of goods sold (see instructions) (1,184,807,) 18 Sate versus lease (for selles and/or lesson) (1,184,807,) 19 Section 48 ((a) adjustments (1,184,807,) 20 Uncarned/deferred revenue (1,184,807,) 21 Incarned/deferred revenue (1,184,807,) 21 Incarned/deferred revenue (1,184,807,) 21 Incarned/deferred revenue (1,184,807,) 22 Organitistics endeposition of assets other than inventory and pass-through entities, abandonment losses, on ther disposition of assets other than inventory and pass-through entities, abandonment losses -70,202. 70,202. 2 Other gain/loss on objection of name asset through entities, abandonment losses -124,735. -124,735. 4 Abandonment losses, and worthless stock losses -124,735. -124,735. 4 Corpore gain/loss on disposition of assets other than inventory 2,2146,638. 1,566. 2,148,204. 9 Other gain/loss on disposition of assets other than inventory -52,967. 861,946. -6,401,993. -52,967. 861,946.			20,2010		/		
16 Mark-to-market income (loss) (1,184,807.) 17 Cost of goods sold (see instructions) (1,184,807.) 18 Sale versus takes (for selers and/or tessors) (1,184,807.) 19 Section 481(a) adjustments (1,184,807.) 20 Unearned/deferred revenue (1,184,807.) 21 Income reconclustor (1,184,807.) 20 Order laws description form long. (1,184,807.) 21 Income reconclustor (1,184,807.) 23a income statement gain/loss on sale, exchange, abandonment, worthless storedue D, excluding amounts from pass-through entities. -70,202. 70,202. 23a income statement gain/loss reported on Form 4797, line 17, excluding amounts from pass-through entities, abandonment losses, and worthless stock losses -124,735. -124,735. 4 Net gain/loss reported on Form 4797, line 17, excluding amounts from pass-through entities, abandonment losses, and worthless stock losses 2,146,638. 1,566. 2,148,204. 26 Other simulation of disocities of assets tock losses -124,735. -124,735. -124,735. 27 Total stome (loss) items. Combine lines 1 through 225 -5,401,933. -52,967. 861,946. 27 Total expense/deduction items (from Part							
17 Cost of goods sold (see instructions) (1,184,807.) 18 Sate versus base for seles and/or lessor) (1,184,807.) 19 Section 481(a) adjustments (1,184,807.) 20 Uncarrent recording (1,184,807.) 21 microme statement pair/offset (1,184,807.) 22 object less descort and (1,184,807.) 23 Income statement pair/offset (1,184,807.) 24 microme statement pair/offset (1,184,807.) 25 object less descort and (1,184,807.) 26 object less descort and (1,184,807.) 27 object less descort and (1,184,807.) 28 object less descort and (1,184,807.) 29 object less descort and (1,184,807.) 20 object less descort and (1,184,807.) 21 microme statement pair/offset less descort and (1,184,807.) 20 object less descort and (1,184,807.) 20 object less descort and (1,184,807.) 21 microme statement pair/offset less descort and (1,184,807.) 21 microme statement pair/offset less descort and (1,184,807.) 21 microme statement pair/offset less descort and (1,184,807.) 22 object less descort and (1,184,807.) 21 mic		Marile to according to a construction of the set					
18 Sale versus lease (for sellers and/or lessors) 19 Section 48 1(a) adjustments 20 Uncarred/defered revenue 21 Item contracts 22 Original lisse discourt and 23a Income statement gain/loss on sale, exchange, abandonment, worthlessness, or other disposition of assets other than inventory and pass-through entities -70, 202. 26 Gross capital losses from Schedule D, excluding amounts from pass-through entities, abandonment losses, and worthless stock losses -70, 202. 6 Gross capital losses from Schedule D, excluding amounts from pass-through entities, abandonment losses, and worthless stock losses -124, 735. 6 A Net gain/loss endoction and 2, 146, 638. 7 Total acpencie/deucin items (mor Part 111, line 39) -2, 015. 26 Total income (loss) items combine lines 3 through 28 -6, 401, 993. 7 Total acpencie/deucin items (mor Part 111, line 39) -2, 015. 29 Other items with no differences STMT. 11 29 Cinsurance subgroup reconciliation totals -1, 911, 406. 2, 018, 322. 2, 015. 108, 931. 20 Cinsurance subgroup reconciliation totals -1, 911, 406. 2, 018, 322. 2, 015. 108, 931. <td></td> <td>Or staff and de sold (see instructions)</td> <td>(1,184,807)</td> <td></td> <td></td> <td></td> <td>(1,184,807.)</td>		Or staff and de sold (see instructions)	(1,184,807)				(1,184,807.)
20 Dearned/defered revenue 1 term contracts	18						
21 Income recognition from long- term contracts 22 Original issue descount and other impute interest 23a Income statement gain/loss on sale, exchange, abandonment, worthlessness, or other disposition of assets other than inventory and pass-through entities -70,202. b Gross capital gains from Schedule D, excluding amounts from pass-through entities, abandonment losses from Schedule D, excluding amounts from pass-through entities, abandonment losses, and worthless stock losses -70,202. d Net gain/loss reported on Form 4797, line 17, excluding amounts from pass-through entities, abandonment losses (attach stmt.) -124,735. 9 Other gain/loss on disposition of assets other than inventory -Capital besposition of assets other than inventory -Capital bespositions and addition totals -C 6, 401, 993. 2, 071, 289. 2, 0154, 328, 689. -1, 911, 406. 2, 018, 322. 2, 015. 108, 931. 29 Made groups, see instruclins. Althers, cambine lines 28 through 28 -1, 911, 406. 2, 018,	19	Section 481(a) adjustments					
21 term contracts 22 objective discourt and 22 objective discourt and 23a Income statement gain/loss on sale, exchange, abandonment, worthlessness, or other disposition of assets other than inventory and pass-through entities -70,202. 70,202. 26 objective discourt and objective disposition of assets other than inventory and pass-through entities, abandonment losses, and worthless stock losses -70,202. 70,202. 6 Gross capital gains from Schedule D, excluding amounts from pass-through entities, abandonment losses, and worthless stock losses -124,735. -124,735. 6 Abandonment losses -124,735. -124,735. -124,735. 7 Worthless stock losses (attach stmt.) 9 Other gain/losse on disposition of assets other than inventory 2,146,638. 1,566. 2,148,204. 9 Other gain/losse ond isposition of assets other than inventory 2,146,638. 1,566. 2,148,204. 9 Other gain/losse ond isposition of assets other than inventory 2,146,638. 1,566. 2,148,204. 9 Other inteme (loss) items. (from Part III, ling 39) 3,575,674. 3,575,674. 3,575,674. 129 Mid groupt, see instructions. All diverts contalise lines 28 through 28 -1,911,406. 2,018,322. 2,015. 108,931. 10 Reconciliation totals 0 -1,911,406. 2,018,322. 2,015	20	Unearned/deferred revenue					
22 other imputed interest	21	term contracts					
abandonment, worthlessness, or other disposition of assets other than inventory and pass-through entities b Gross capital gains from Schedule D, excluding amounts from pass-through entities, abandonment losses, and worthless stock losses d Net gain/loss reported on Form 4797, line 17, excluding amounts from pass-through entities, abandonment losses, and worthless stock losses f Worthless stock losses (attach stmt.) 9 Other gain/loss on disposition of assets other than inventory capital loss litems with differences (attach stmt.) STMT 10 2 Other income (loss) items. Combine lines 1 through 25 7 Total expense/deduction items (from Part III, line 39) 28 Other items with no differences STMT 11 294 Mixed groups, see instructions. All others, combine lines 26 through 28 b PC insurance subgroup reconciliation totals c Life insurance subgroup	22	other imputed interest					
assets other than inventory and pass-through entities b Gross capital gains from Schedule D, excluding amounts from pass-through entities, amounts from pass-through entities, amounts from pass-through entities, abandonment losses, and worthless stock losses e Abandonment losses, and worthless stock losses f Worthless stock losses (attach stmt.) 9 Other gain/loss on disposition of assets other than inventory 26 Other income (loss) items. Combine lines 1 through 25 7 Total expense/deduction items (from Part III, line 39) 28 Other items with no differences STMTT 11 9 PC insurance subgroup reconciliation totals c Life insurance subgroup reconciliation totals 50 Reconciliation totals. Combine lines 29 through 29c	23a						
b Gross capital gains from Schedule D, excluding amounts from pass-through entities. c Gross capital losses from Schedule D, excluding amounts from pass-through entities, abandonment losses, and worthless stock losses d Net gain/loss reported on Form 4797, line 17, excluding amounts from pass-through entities, abandonment losses, and worthless stock losses e Abandonment losses (attach stmt.) g Other gain/loss on disposition of assets other than inventory req Capital loss litems with differences (attach stmt.) STMT 10 g Other gain/loss on disposition of assets other than inventory req Capital loss litems with differences (attach stmt.) STMT 10 g Other gain/loss on disposition of assets other than inventory req Capital loss litems. Combine lines 1 through 25 Total expense/deduction items (from Part III, line 39) 28 Other items with no differences STMT 11 294 Mated groups, see instructions. All others, combine lines 26 through 28 b PC insurance subgroup reconciliation totals c Life insurance subgroup reconciliation totals c L							
amounts from pass-through entities c Gross capital losses from Schedule D, excluding amounts from pass-through entities, abandonment losses, and worthless stock losses d Net gain/loss reported on Form 4797, line 17, excluding amounts from pass-through entities, abandonment losses, and worthless stock losses f Worthless stock losses (attach stmt.) g Other gain/loss on disposition of assets other than inventory req Capital loss limitation and c carryforward used 25 Other income (loss) items. Combine lines 1 through 25 27 Total expense/deduction items (from Part III, line 39) 28 Other items with no differences STMT 11 29a Mixed groups, see instructions. All others, combine lines 28 through 28 b PC insurance subgroup reconciliation totals c Life insu			-70,202.	/0,202.			
c Gross capital losses from Schedule D, excluding amounts from pass-through entities, abandonment losses, and worthless stock losses d Net gain/loss reported on Form 4797, line 17, excluding amounts from pass-through entities, abandonment losses, and worthless stock losses e Abandonment losses (attach stmt.) g Other gain/loss on disposition of assets other than inventory Capital loss limitation and caryforward used 25 Other items with differences (attach stmt.) STMT 10, 26 Total expense/deduction items (from Part III, line 39) 28 Other items with no differences STMT 11 294 Mixed groups, see instructions. All others, combine lines 26 through 28 b PC insurance subgroup reconciliation totals c Life insurance subgroup reconciliation totals s0 Reconciliation totals. Combine lines 29a through 29c	D						
amounts from pass-through entities, abandonment losses, and worthless stock losses d Net gain/loss reported on Form 4797, line 17, excluding amounts from pass-through entities, abandonment losses, and worthless stock losses e Abandonment losses f Worthless stock losses (attach stmt.) g Other gain/loss on disposition of assets other than inventory Capital loss limitation and carryforward used 2 other items with differences (attach stmt.) STMT 10 26 Total expense/deduction items (from Part III, line 39) 28 Other items with no differences s Life insurance subgroup reconciliation totals c Life insurance subgroup reconciliation totals 30 Reconciliation totals. Combine lines 29a through 29c							
Iosses, and worthless stock losses d Net gain/loss reported on Form 4797, line 17, excluding amounts from pass-through entities, abandonment losses, and worthless stock losses e Abandonment losses f Worthless stock losses (attach stmt.) g Other gain/loss on disposition of assets other than inventory capital loss limitation and carryforward used 2 Other gain/loss on disposition of assets other than inventory capital loss limitation and carryforward used 2 Other gain/loss on disposition of assets other than inventory capital loss limitation and carryforward used 2 Other income (loss) items. Combine lines 1 through 25 2 Total expense/deduction items (from Part III, line 39) 28 Other items with no differences STIMT 11 29a Mixed groups, see instructions. All others, combine lines 26 through 28 b PC insurance subgroup reconciliation totals c Life insurance subgroup reconciliat	U						
d Net gain/loss reported on Form 4797, line 17, excluding amounts from pass-through entities, abandonment losses, and worthless stock losses -124,735. -124,735. e Abandonment losses f Worthless stock losses (attach stmt.) -124,735. -124,735. g Other gain/loss on disposition of assets other than inventory Capital loss limitation and carryforward used 2,146,638. 1,566. 2,148,204. 25 Other income (loss) items. Combine lines 1 through 25 914,913. -52,967. 861,946. 27 Total expense/deduction items (from Part III, line 39) 28 Other items with on differences STMT 11 3,575,674. 3,575,674. 29a Mixed groups, see instructions. All others, combine lines 26 through 28 b PC insurance subgroup reconciliation totals c Life insurance subgroup reconciliation totals -1,911,406. 2,018,322. 2,015. 108,931. -1,911,406. 2,018,322. 2,015. 108,931.							
excluding amounts from pass-through entities, abandonment losses, and worthless stock losses	d						
abandonment losses, and worthless stock losses -124,735. -124,735. e Abandonment losses -124,735. -124,735. f Worthless stock losses (attach stmt.) -124,735. -124,735. g Other gain/loss on disposition of assets other than inventory -2000 -2000 24 Gapital loss limitation and -2100 -2100 25 Other income (loss) items. Combine lines 1 through 25 2,146,638. 1,566. 2,148,204. 26 Total income (loss) items. Combine lines 1 through 25 914,913. -52,967. 861,946. 27 Total expense/deduction items (from Part III, line 39) 3,575,674. 3,575,674. 3,575,674. 29 Mixed groups, see instructions. All others, combine lines 26 through 28 -1,911,406. 2,018,322. 2,015. 108,931. b PC insurance subgroup reconciliation totals -1,911,406. 2,018,322. 2,015. 108,931. 30 Reconciliation totals. Combine lines 29 through 29c -1,911,406. 2,018,322. 2,015. 108,931.	-						
e Abandonment losses				-124,735.			-124,735.
f Worthless stock losses (attach stmt.)	е						
24 Capital loss limitation and carryforward used 2 Capital loss limitation and carryforward used 2 25 Other income (loss) items with differences (attach stmt.) STMT 10 2,146,638. 1,566. 2,148,204. 26 Total income (loss) items. Combine lines 1 through 25 914,913. -52,967. 861,946. 27 Total expense/deduction items (from Part III, line 39) 2,071,289. 2,015. -4,328,689. 28 Other items with no differences STMT 11 3,575,674. 3,575,674. 3,575,674. 29a Mixed groups, see instructions. All others, combine lines 26 through 28 -1,911,406. 2,018,322. 2,015. 108,931. b PC insurance subgroup reconciliation totals -1,911,406. 2,018,322. 2,015. 108,931. 30 Reconciliation totals. Combine lines 29a through 29c -1,911,406. 2,018,322. 2,015. 108,931.	f						
25 Other income (loss) items with differences (attach stmt.) STMT 10 2,146,638. 1,566. 2,148,204. 26 Total income (loss) items. Combine lines 1 through 25 914,913. -52,967. 861,946. 27 Total expense/deduction items (from Part III, line 39) 2,071,289. 2,015. -4,328,689. 28 Other items with no differences STMT 11 3,575,674. 3,575,674. 3,575,674. 29a Mixed groups, see instructions. All others, combine lines 26 through 28 -1,911,406. 2,018,322. 2,015. 108,931. b PC insurance subgroup reconciliation totals -1,911,406. 2,018,322. 2,015. 108,931. 30 Reconciliation totals. Combine lines 29a through 29c -1,911,406. 2,018,322. 2,015. 108,931.	g	Other gain/loss on disposition of assets other than inventory	_				
26 Total income (loss) items. Combine lines 1 through 25 914,91352,967. 861,946. 27 Total expense/deduction items (from Part III, line 39) -6,401,993. 2,071,289. 2,0154,328,689. 3,575,674. 3,575,674. 28 Other items with no differences STMT 11 3,575,674. 3,575,674. 3,575,674. 3,575,674. 29a Mixed groups, see instructions. All others, combine lines 26 through 28 -1,911,406. 2,018,322. 2,015. 108,931. -1,911,406. 2,018,322. 2,015. 108,931. 30 Reconciliation totals. Combine lines 29a through 29c -1,911,406. 2,018,322. 2,015. 108,931. -1,911,406. 2,018,322. 2,015. 108,931.							
27 Total expense/deduction items (from Part III, line 39) -6,401,993. 2,071,289. 2,0154,328,689. 28 Other items with no differences STMT 11 3,575,674. 3,575,674. 3,575,674. 29a Mixed groups, see instructions. All others, combine lines 26 through 28 -1,911,406. 2,018,322. 2,015. 108,931. b PC insurance subgroup reconciliation totals -1,911,406. 2,018,322. 2,015. 108,931. 30 Reconciliation totals. Combine lines 29a through 29c -1,911,406. 2,018,322. 2,015. 108,931.							
28 Other items with no differences STMT 11 3,575,674. 3,575,674. 29a Mixed groups, see instructions. All others, combine lines 26 through 28 -1,911,406. 2,018,322. 2,015. 108,931. b PC insurance subgroup reconciliation totals -1,911,406. 2,018,322. 2,015. 108,931. 30 Reconciliation totals. Combine lines 29a through 29c -1,911,406. 2,018,322. 2,015. 108,931.				-			
29a Mixed groups, see instructions. All others, combine lines 26 through 28 -1,911,406.2,018,322.2,015.108,931. b PC insurance subgroup reconciliation totals -1,911,406.2,018,322.2,015.108,931. c Life insurance subgroup reconciliation totals -1,911,406.2,018,322.2,015.108,931. 30 Reconciliation totals. Combine lines 29a through 29c -1,911,406.2,018,322.2,015.108,931.				2,0/1,289.		∠,015.	
b PC insurance subgroup reconciliation totals				2 019 222		2 015	
c Life insurance subgroup reconciliation totals -1,911,406. 2,018,322. 2,015. 108,931. 30 Reconciliation totals. Combine lines 29a through 29c -1,911,406. 2,018,322. 2,015. 108,931.		DC incurance subgroup reconciliation totals	-1,911,400.	4,010,344.		4,013.	100,931.
30 Reconciliation totals. Combine lines 29a through 29c -1,911,406. 2,018,322. 2,015. 108,931.							
			-1.911 406	2.018 322		2.015	108 931
	00	- •				_, • _ • •	

	edule M-3 (Form 1120) (Rev. 12-2019)					Page 3
Nan	ne of corporation (common parent, if consolidated return)				. ,	entification number
	LONG COVE CLUB OWNER'S AS		IC.		**_*	**2304
	sk applicable box(es): (1) Consolidated group (2)		nsolidated eliminations (4)	Subsidia	ary corp (5)	Mixed 1120/L/PC group
	ck if a sub-consolidated: (6) 1120 group (7)	1120 eliminations			Employer ide	entification number
INCI					Employer la	
P	Part III Reconciliation of Net Income (Income per Return - Expense/I	Loss) per Income S Deduction Items (s	Statement of Incluc	lible Corp	orations	With Taxable
	· · · · ·	(a)	(b)	(0	c)	(d)
	Expense/Deduction Items	Expense per Income Statement	Temporary Difference	Perm Diffe		Deduction per Tax Return
1	U.S. current income tax expense					
2	U.S. deferred income tax expense					
	State and local current income tax expense					
	State and local deferred income tax expense					
5	Foreign current income tax expense (other than					
	foreign withholding taxes)					
6	Foreign deferred income tax expense					
	Foreign withholding taxes					
	Interest expense (see instructions)					
	Stock option expense					
10	Other equity-based compensation					
	Meals and entertainment					
	Fines and penalties					
13	Judgments, damages, awards, and similar costs					
14	Parachute payments					
15	Compensation with section 162(m) limitation					
16	Pension and profit-sharing					
	Other post-retirement benefits					
	Deferred compensation					
19	Charitable contribution of cash and tangible					
	property					
	Charitable contribution of intangible property Charitable contribution limitation/carryforward					
22	Domestic production activities deduction (see instrs.)					
23	Current year acquisition or reorganization					
	investment banking fees					
24	Current year acquisition or reorganization legal and					
25	accounting fees Current year acquisition/ reorganization other costs					
	Amortization/impairment of goodwill					
27	Amortization of acquisition, reorganization, and					
28	Start-up Costs Other amortization or impairment write-offs		527.			527.
	Reserved					
30	Depletion					
31	Depreciation	1,538,193.	-433,252.			1,104,941.
	Bad debt expense					
33	Corporate owned life insurance premiums Purchase versus lease (for purchasers and/or lessees)					
	Research and development costs					
37	Section 118 exclusion (att. stmt.) Sec. 162(r) - FDIC premiums paid by certain large financial institutions (see instructions) Other expense/deduction items	1 962 999	1 620 564		2 01 -	2 2 2 2 2 2 2 2 2 2 2 2 2 2 2 2 2 2 2 2
00	with differences (attach stmt.)	4,863,800.	-1,638,564.		2,015.	3,223,221.
39	Total expense/deduction items. Combine lines 1 through					
	38. Enter here and on Part II, line 27, reporting positive amounts	6 401 003	-2,071,289.	_	2,015.	4,328,689.
	as negative and negative amounts as positive		4,011,409.	_	2,01J.	= ,340,009•

Form 4562
Department of the Treasury Internal Revenue Service (99)
Name(s) shown on return

Depreciation and Amortization

(Including Information on Listed Property) OTHER

Attach to your tax return.

Attachment Sequence No. **179**

OMB No. 1545-0172

ZUZ

· · ·	
Go to www.irs.gov/Form4562 for inst	tructions and the latest information.
	B · · · · · · · · · · · · · · · · · · ·

Name	(s) shown on return			Busi	iness or activity to wh	nich this form relate	s	Identifying number
								** ***0004
	NG COVE CLUB OWNER'S				HER DEPR			**-**2304
		-	-				4	u complete Part I.
		d in convice (coo						
	Total cost of section 179 property place						····	
	Threshold cost of section 179 property I			-				
	Reduction in limitation. Subtract line 3 fi						5	
	Dollar limitation for tax year. Subtract line 4 from line 1 (a) Description of pro		o Il married illin		siness use only)	(c) Elected		
6		porty		(6) 0001 (600		(0) Elected	0001	
7	Listed property. Enter the amount from	lino 20			7			
	Total elected cost of section 179 proper			c) lines 6 and			8	
	Tentative deduction. Enter the smaller							
	Carryover of disallowed deduction from							
	Business income limitation. Enter the sn							
	Section 179 expense deduction. Add lin							
	Carryover of disallowed deduction to 20						12	
	: Don't use Part II or Part III below for li							
	rt II Special Depreciation Allowar	,	,		de listed prope	tv.)		
	Special depreciation allowance for quali		•					
	the tax year					-	14	
	Property subject to section 168(f)(1) elec							
							16	84,879.
	rt III MACRS Depreciation (Don't							•
	· · · · · · · · · · · · · · · · · · ·	-		ection A				
17	MACRS deductions for assets placed in	service in tax ve	ars beginnin	a before 202	21		17	983,700.
	f you are electing to group any assets placed in servic		Ŭ	•				
	Section B - Assets	Placed in Servic	e During 20	21 Tax Year	Using the Ger	eral Deprecia	tion Systen	ı
	(a) Classification of property	(b) Month and year placed in service	(business/i	or depreciation nvestment use e instructions)	(d) Recovery period	(e) Convention	(f) Method	(g) Depreciation deduction
19a	3-year property							
b	5-year property			33,427	. 5 YRS.	MQ	200DB	2,569.
с	7-year property		2	07,618	. 7 YRS.	MQ	200DB	17,748.
d	10-year property			-				-
е	15-year property		1,1	65,141	. 15 YRS	MQ	150DB	15,916.
f	20-year property			-				-
g	25-year property				25 yrs.		S/L	
		/			27.5 yrs.	MM	S/L	
h	Residential rental property	/			27.5 yrs.	MM	S/L	
		SEE S	TATEME	ENT 15	39 yrs.	MM	S/L	129.
i	Nonresidential real property	/			,	ММ	S/L	
	Section C - Assets P	aced in Service	During 202	1 Tax Year L	Jsing the Alteri	native Deprec	iation Syste	m
20a			_				S/L	
b					12 yrs.		S/L	
c		/			30 yrs.	MM	S/L	
d	•	/			40 yrs.	MM	S/L	
_	rt IV Summary (See instructions.)	•					· I	
21	Listed property. Enter amount from line	28					21	
	Total. Add amounts from line 12, lines 1		les 19 and 20) in column (g), and line 21.			
	Enter here and on the appropriate lines					<u></u>	22	1,104,941.

23

23 For assets shown above and placed in service during the current year, enter the

portion of the basis attributable to section 263A costs

Fo	orm 4562 (2021)	LON	G COVE	CLUE	3 OWN	ER'S	S ASS	CI	ATION	INC.		**_	***2	304	Page 2
Ρ	Part V Listed Propert				her vehic	cles, ce	tain aircr	aft, an	d property	used for					
	entertainment, Note: For any	,		,	e standar	d milea	ae rate o	r dedu	cting lease	e expens	e. com	olete on	lv 24a.		
	24b, columns (a) through (c) of Section	A, all of S	Section B	, and S	ection C	if appli	cable.						
		-	on and Othe			ution:	See the i	nstruc	tions for lin	nits for p	asseng	er auton	nobiles.)		
<u>24</u>	a Do you have evidence to s	1	r	nent use cl	aimed?	<u> </u>	Yes	No	24b If "Y	es," is th	e evide	nce writt	en?	Yes	<u>No</u>
	(a)	(b) Date	(c) Business		(d)	B	(e) asis for depre	ciation	(f)		g)		(h)		(i) cted
	Type of property (list vehicles first)	placed in	investme	nt 📔 🤈	Cost or other basis	l (h	usiness/inve	stment	Recovery period		hod/ ention		eciation uction		n 179
	· · · · ·	service	use percent	aye			use only	,						CC	ost
25	Special depreciation allo	•		• • •			•		2						
	used more than 50% in a						<u></u>		<u></u>	<u></u>	25	I			
<u>26</u>	Property used more that	n 50% in a qi 1	ualified busir												
		: :		%											
		: :		%											
	D	<u> </u>		%											
27	Property used 50% or le		ried business									1			
		: :		%						S/L -					
		: :		%						S/L -					
		(h) lines 05	thursuite 07	<u>%</u>						S/L -	28				
	Add amounts in column												29		
29	Add amounts in column	(I), IINE 26. E	nter nere an						ialaa		<u></u>		29		
<u></u>	malata this asstica for us	hieles used l					on Use			related		lf vou p	avidad v	abialaa	
	mplete this section for ve		, i	• • •										enicies	
10	your employees, first ans	wer the ques			see ii you	Inteel	an excep		completin	ig this se		r those v	enicies.		
					(a)	1	(b)		(c)	(0	4)	6	۵)	(f	<u>, </u>
30	Total business/investment ı	miles driven d	urina the		Vehicle				(ehicle	Veh	-	(e) Vehicle		(f) Vehicle	
00	year (don't include commu		•		Venicie					V 011	1010	Volitolo		Volitolo	
31	Total commuting miles of														
	Total other personal (no														
02	driven	-	-												
33	Total miles driven during							1							
	Add lines 30 through 32														
34	Was the vehicle availabl			Yes	No	Yes	No	Yes	s No	Yes	No	Yes	No	Yes	No
	during off-duty hours?														
35	Was the vehicle used pr														
	than 5% owner or relate														
36	Is another vehicle availa														
		· · · · · · · · · · · · · · · · · · ·													
			- Questions	for Emp	loyers W	Vho Pro	ovide Veh	icles 1	for Use by	, Their E	mploye	es	•		
An	swer these questions to c	determine if y	ou meet an	exception	n to com	pleting	Section E	8 for ve	- hicles use	d by em	ployees	who a	ren't		
mc	ore than 5% owners or rela	ated persons	j.							-	-				
37	Do you maintain a writte	n policy stat	ement that p	orohibits a	all persor	nal use	of vehicle	s, incl	uding com	muting,	by your			Yes	No
38	Do you maintain a writte	n policy stat	ement that p	orohibits	personal	use of	vehicles,	except	t commutii	ng, by yo	ur				
	employees? See the inst	tructions for	vehicles use	d by corp	orate of	ficers, c	lirectors,	or 1%	or more ov	wners					
39	Do you treat all use of ve	ehicles by en	nployees as	personal	use?										
40	Do you provide more that	an five vehicl	les to your er	nployees	, obtain i	informa	tion from	your e	mployees	about					
	the use of the vehicles, a	and retain th	e informatior	n receive	d?										
41	Do you meet the require	ments conce	erning qualifi	ed autom	nobile dei	monstra	ation use'	?							
_	Note: If your answer to 3	37, 38, 39, 4	0, or 41 is "Y	′es," don	't comple	ete Sec	tion B for	the co	vered veh	icles.					
Ρ	Part VI Amortization														
	(a) Description of	costs	n,	(b) ate amortization		(c) Amortiza			(d) Code		(e) Amortiza		۸	(f) nortization	
	Description of	00010	Da	begins	·	amou			section		period or per		fo	r this year	
<u>42</u>	Amortization of costs the	at begins du	ring your 202	21 tax ye	ar:										
				: :											
_				: :											

_			
43	Amortization of costs that began before your 2021 tax year	 43	527.
44	Total. Add amounts in column (f). See the instructions for where to report	 44	527.
1162	252 12-21-21		Form 4562 (2021)

OTHER DEPRECTATION

OTHER I	DEPRECIATION							OTHER							
Asset No.	Description	Date Acquired	Method	Life	C o n v	Line No.	Unadjusted Cost Or Basis	Bus % Excl	Section 179 Expense	* Reduction In Basis	Basis For Depreciation	Beginning Accumulated Depreciation	Current Sec 179 Expense	Current Year Deduction	Ending Accumulated Depreciation
454	FRANCHISE RIGHTS	09/17/99		480M		43	21,063.				21,063.	11,330.		527.	11,857.
486	CONSTRUCTION IN PROGRESS	08/27/09	L				75,934.				75,934.			0.	
511	CART PATHS	06/30/87	L				100.				100.			0.	
513	10-MITY-LITE FOLDING TABLES	05/31/10	150DB	7.00	НУ	17	2,707.				2,707.	2,707.		٥.	2,707.
515	OUTDOOR PATIO STAINLESS STEEL GRILL EQUIP	12/31/10	150DB	7.00	НҮ	17	5,256.				5,256.	5,256.		٥.	5,256.
517	COMMUNITY TRAFFIC STREET SIGNAGE	03/31/10	150DB	7.00	НҮ	17	3,167.				3,167.	3,167.		0.	3,167.
518	FLAG POLES FOR ENTRANCE/MARINA	04/30/10	150DB	7.00	НУ	17	3,646.				3,646.	3,646.		٥.	3,646.
519	WIRE SHELVING/WORK TABLE@KITCHEN AREA	06/30/10	150DB	7.00	НУ	17	3,315.				3,315.	3,315.		0.	3,315.
520	SS SHELVING/12MM PASTA CUTTER/OTHER MISC	10/31/10	150DB	7.00	НҮ	17	2,043.				2,043.	2,043.		0.	2,043.
523	GC LIGHTNING DETECTION SYSTEM	06/30/10	150DB	7.00	НҮ	17	26,687.				26,687.	26,687.		0.	26,687.
524	2-REELMASTERS MODEL #5610	10/31/10	150DB	7.00	ну	17	94,849.				94,849.	94,849.		0.	94,849.
525	(D)2 WHEEL DRIVE KUBOTA TRACTOR	12/15/10	150DB	7.00	НУ	17	20,598.				20,598.	20,598.		0.	20,598.
527	RENOVATION OF ALL WASTE BUNKERS (09/10)	06/30/10	150DB	15.00	НҮ	17	136,550.				136,550.	100,266.		8,063.	108,329.
528	REGRASSING/LEVELING OF TEE AREAS	06/30/10	150DB	15.00	НУ	17	182,728.				182,728.	134,174.		10,790.	144,964.
529	FAB/INSTALL SS IRRIGATION INLET FILTER-PUMPHOUSE	09/30/10	150DB	15.00	НУ	17	9,504.				9,504.	6,977.		562.	7,539.
530	FIX OF #12 LAGOON BANKS	12/31/10	150DB	15.00	НУ	17	81,639.				81,639.	59,947.		4,820.	64,767.
531	LAGOON REVITALIZATION PROJECT WORK (09/10)	12/31/10					114,724.				114,724.	84,239.		6,774.	91,013.
532	DOG PARK (COMPLETE)	01/05/10	150DB	15.00	НУ	17	23,936.				23,936.	17,575.		1,414.	18,989.

128111 04-01-21

(D) - Asset disposed

OTHER DEPRECIATION

OTHER I	DEPRECIATION						OTHER							
Asset No.	Description	Date Acquired	Method	Life	C Lin o No v	e Unadjusted · Cost Or Basis	Bus % Excl	Section 179 Expense	* Reduction In Basis	Basis For Depreciation	Beginning Accumulated Depreciation	Current Sec 179 Expense	Current Year Deduction	Ending Accumulated Depreciation
	2010 CH LANDSCAPE													
533	ENHANCEMENTS	06/30/10	150DB	15.00	HY17	62,157.				62,157.	45,640.		3,670.	49,310.
	SIX NEW PUNGO 140/ACADIA 2													
534	KAYAKS	04/30/10	150DB	7.00	HY17	4,214.				4,214.	4,214.		0.	4,214.
536	POOL DEPTH MARKERS	05/31/10	150DB	7.00	HY17	3,200.				3,200.	3,200.		٥.	3,200.
537	LOOMIS FERRY RESURFACE	06/30/10	150DB	15 00	HV17	84,152.				84,152.	61,791.		4,969.	66,760.
557	AED HEART DEFIBRILLATOR FOR	00/00/10	13000	10.00		01,152.				01,102.	01,751.		±,505.	00,700.
538	PATROL	09/30/10	150DB	7 00	HY17	2,185.				2,185.	2,185.		٥.	2,185.
	MOTOROLA XTS 2500 MODEL II +	00,00,10	10022	,		2,2001				2,100.	1,100.		•.	2,2001
539	SOFTWARE	12/31/10	150DB	5.00	HY17	3,690.				3,690.	3,690.		0.	3,690.
	4 RADIOS, 32 CHANNEL -					,					,			,
540	, XPR3280 (GCM)	07/28/11	150DB	7.00	HY17	3,610.				3,610.	3,610.		0.	3,610.
				-		, .				, -	, -			, -
541	CAT BACKHOE/LOADER 4WD	02/14/11	150DB	7.00	HY17	58,472.				58,472.	58,472.		0.	58,472.
	2011 FORD F150 - GCM													
543	SUPERINTENDENT	08/31/11	150DB	5.00	HY17	27,033.				27,033.	27,033.		٥.	27,033.
	AQUA MASTER FOUNTAIN (AT													
545	ENTRANCE LAGOON)	07/21/11	150DB	15.00	HY17	7,680.				7,680.	5,186.		453.	5,639.
	BRIDGE (REPLACEMENT) AT #17													
547	GREEN/#18 TEE	08/11/11	150DB	15.00	HY17	33,445.				33,445.	22,585.		1,975.	24,560.
	RECONFIGURATION OF #15													
548	FAIRWAY BUNKER	08/11/11	150DB	15.00	HY17	7,356.				7,356.	4,966.		435.	5,401.
552	PLAYMATE GENIE BALL MACHINE	02/18/11	150DB	7.00	HY17	7,820.				7,820.	7,820.		0.	7,820.
	VARIOUS IMPROVEMENTS AT THE													
554	FARM	06/30/11	150DB	15.00	HY17	25,796.				25,796.	17,418.		1,523.	18,941.
555	POOL WROUGHT IRON GATES	03/31/11	150DB	15.00	HY17	2,790.				2,790.	1,885.		165.	2,050.
	RESTORATION OF LAGOON BANKS													
556	(#9 AND #12)	09/30/11	150DB	15.00	HY17	260,443.				260,443.	175,859.		15,379.	191,238.
557	FORTESSA DINNERWARE	09/30/11	150DB	7.00	HY17	596.				596.	596.		٥.	596.
561	6 OMNIPLEX 980 WORKSTATIONS	07/14/11	150DB	5.00	HY17	9,367.				9,367.	9,367.		٥.	9,367.

128111 04-01-21

(D) - Asset disposed

OTHER DEPRECIATION

OTHER I	DEPRECIATION						OTHER							
Asset No.	Description	Date Acquired	Method	Life	C o Lin n No v	e Unadjusted Cost Or Basis	Bus % Excl	Section 179 Expense	* Reduction In Basis	Basis For Depreciation	Beginning Accumulated Depreciation	Current Sec 179 Expense	Current Year Deduction	Ending Accumulated Depreciation
563	GATEHOUSE IMPROVEMENTS	12/31/12	150DB	15.00	MQ17	15,269.				15,269.	9,071.		902.	9,973.
570	TRAILER	04/30/12	150DB	5.00	MQ17	8,400.				8,400.	8,400.		0.	8,400.
572	RANGE CART & CAB	06/30/12	150DB	5.00	MQ17	8,171.				8,171.	8,171.		٥.	8,171.
573	SCORE CARD HOLDERS	06/30/12	150DB	7.00	MQ17	900.				900.	900.		0.	900.
575	HOSHIZAKI ICE MACHINE	07/13/12	150DB	7.00	MQ17	5,716.				5,716.	5,716.		٥.	5,716.
576	GOLF & OUTDOOT EQMT	12/31/12	150DB	7.00	MQ17	2,195.				2,195.	2,195.		0.	2,195.
579	BAG DROP IMPROVEMENT	12/31/12	150DB	7.00	MQ17	4,550.				4,550.	4,550.		0.	4,550.
580	GOLF COURSE IMPROVEMENTS	12/31/12	150DB	15.00	MQ17	77,345.				77,345.	45,946.		4,567.	50,513.
581	LAGOON BANKS - #12	01/27/12	150DB	15.00	MQ17	13,054.				13,054.	8,333.		771.	9,104.
582	LAGOON IMPROVEMENTS (FINAL & RETAINAGE)	03/02/12	150DB	15.00	MQ17	18,683.				18,683.	11,926.		1,103.	13,029.
583	LAGOON IMPROVEMENTS	12/31/12	150DB	15.00	MQ17	406,658.				406,658.	241,572.		24,013.	265,585.
584	CART SEATS, SAND BOTTLES, CART MODELS 3.0	05/23/12	150DB	7.00	MQ17	3,340.				3,340.	3,340.		0.	3,340.
587	SAVIN 920SPF COPIER/FAX/SCANNER	04/26/12	150DB	5.00	MQ17	2,242.				2,242.	2,242.		0.	2,242.
588	POOL IMPROVEMENTS	12/31/12	150DB	15.00	MQ17	112,454.				112,454.	66,801.		6,640.	73,441.
589	RECREATIONAL PATH STUDY	01/01/12	150DB	7.00	MQ17	2,200.				2,200.	2,200.		0.	2,200.
590	ROAD IMPROVEMENTS	12/31/12	150DB	15.00	MQ17	197,307.				197,307.	117,209.		11,651.	128,860.
591	DECATUR ONSITE 200 DOLLY SPEED SIGN	07/24/12								4,146.	4,146.		0.	4,146.
592	TENNIS SHOP	01/11/12	150DB	7.00	MQ17	1,485.				1,485.	1,485.		0.	1,485.

128111 04-01-21

(D) - Asset disposed

OTHER DEPRECTATION

OTHER I	DEPRECIATION						OTHER							
Asset No.	Description	Date Acquired	Method	Life	C Li o N v	ne Unadjusted ^{D.} Cost Or Basis	Bus % Excl	Section 179 Expense	* Reduction In Basis	Basis For Depreciation	Beginning Accumulated Depreciation	Current Sec 179 Expense	Current Year Deduction	Ending Accumulated Depreciation
593	(D)TENNIS COURTS REVITALIZATION	01/27/12	150DB	15.00	MQ1	25,655.				25,655.	16,377.		1,326.	17,703.
597	CLUBHOUSE RENOVATIONS	07/31/13	SL	39.00	MM1'	155,643.				155,643.	29,766.		3,991.	33,757.
598	SPRINKLER REPLACEMENT - CLUBHOUSE	07/31/13	SL	39.00	MM1	86,775.				86,775.	16,595.		2,225.	18,820.
602	GOLF PRO SHOP RENOVATIONS	12/31/13	SL	39.00	MM1	26,704.				26,704.	4,824.		685.	5,509.
603	CLUBHOUSE RENOVATIONS	12/31/13	SL	39.00	MM1'	75,023,457.				5,023,457.	907,026.		128,807.	1,035,833.
606	POOL FURNITURE	04/30/13	150DB	7.00	MQ1	26,333.				26,333.	26,333.		0.	26,333.
607	POOL LANDSCAPING TERRACOTA POTS FOR POOL DECK	05/31/13	150DB	15.00	MQ1	11,260.				11,260.	6,358.		665.	7,023.
608	(6)	06/01/13	150DB	7.00	MQ1	7 2,995.				2,995.	2,995.		0.	2,995.
609	FRONT ENTRANCE LANDSCAPING	11/30/13	150DB	15.00	MQ1	38,859.				38,859.	20,790.		2,294.	23,084.
610	YAMAHA PIANO (DARIUS RUCKER)	05/31/13	150DB	7.00	MQ1	3,284.				3,284.	3,284.		0.	3,284.
612	CABINETS	12/31/13	150DB	7.00	MQ1	6,240.				6,240.	6,240.		٥.	6,240.
613	FF&E CLUBHOUSE 2013	12/31/13	150DB	7.00	MQ1'	860,103.				860,103.	860,103.		0.	860,103.
615	BUFFALO BLOWER	06/01/13	150DB	7.00	MQ1	7,096.				7,096.	7,096.		0.	7,096.
616	TURF 1 GASOLINE, 9 HP PICKUP	06/01/13	150DB	7.00	MQ1'	8,244.				8,244.	8,244.		0.	8,244.
617	TURF 2, 11 HP, 2-WH BRAKE	06/01/13	150DB	7.00	MQ1	8,743.				8,743.	8,743.		0.	8,743.
618	TURF 2, 11 HP, 2-WH BRAKE	06/01/13	150DB	7.00	MQ1	8,743.				8,743.	8,743.		0.	8,743.
619	TURF 2, 11 HP, 2-WH BRAKE	06/01/13	150DB	7.00	MQ1	8,743.				8,743.	8,743.		0.	8,743.
620	GOLF COURSE PRACTICE AREA	08/31/13	150DB	15.00	MQ1	123,107.				123,107.	67,678.		7,269.	74,947.

128111 04-01-21

(D) - Asset disposed

OTHER DEPRECIATION

OTHER I	DEPRECIATION							OTHER							
Asset No.	Description	Date Acquired	Method	Life	L ► C o n v	₋ine No. (Unadjusted Cost Or Basis	Bus % Excl	Section 179 Expense	* Reduction In Basis	Basis For Depreciation	Beginning Accumulated Depreciation	Current Sec 179 Expense	Current Year Deduction	Ending Accumulated Depreciation
621	BAG DROP AREA RENOVATION	12/31/13	150DB	15.00	MQ1	.7	134,075.				134,075.	71,729.		7,917.	79,646.
622	LANDSCAPE REMEDIATION	12/31/13	150DB	15.00	MQ1	.7	85,977.				85,977.	45,997.		5,077.	51,074.
624	CLUBWIDE TELEPHONE SYSTEM	05/31/13	150DB	7.00	MQ1	.7	27,559.				27,559.	27,559.		٥.	27,559.
625	TECHNOLOGY UPGRADE (POS) & TVS	12/31/13	150DB	5.00	MQ1	17	34,203.				34,203.	34,203.		0.	34,203.
626	PLAYGROUND EQMT.	11/30/13	150DB	15.00	MQ1	.7	45,237.				45,237.	24,201.		2,671.	26,872.
627	POOL RENOVATION	08/31/13	150DB	15.00	MQ1	.7	2,532.				2,532.	1,392.		150.	1,542.
628	ROOT BARRIER INSTALLATION	12/31/13	150DB	15.00	MQ1	.7	164,344.				164,344.	87,922.		9,704.	97,626.
629	LEISURE PATH	12/31/13	150DB	15.00	MQ1	17	5,150.				5,150.	2,756.		304.	3,060.
630	TURF 1 GASOLINE 9HP	11/30/13	150DB	7.00	MQ1	.7	8,003.				8,003.	8,003.		٥.	8,003.
631	TENNIS SHOP IMPR	12/31/13	150DB	7.00	MQ1	.7	9,233.				9,233.	9,233.		0.	9,233.
637	GOLF PRO SHOP RENOVATION 2014	05/31/14	SL	39.00	MM 1	17	7,300.				7,300.	1,239.		187.	1,426.
638	CLUBHOUSE LANDSCAPE ENHANCEMENTS '14	05/31/14	SL	39.00	MM1	17	42,275.				42,275.	7,182.		1,084.	8,266.
639	LABOR TO INSTALL CARPET	06/30/14	SL	39.00	MM1	.7	1,800.				1,800.	301.		46.	347.
640	LANDSCAPING	06/30/14	SL	39.00	MM1	17	3,218.				3,218.	543.		83.	626.
641	CLUBHOUSE RENOVATION 2014	06/30/14	SL	39.00	MM1	.7	73,963.				73,963.	12,403.		1,896.	14,299.
642	PANA ROOFING	07/31/14	SL	39.00	MM1	17	1,980.				1,980.	329.		51.	380.
643	TILE AT WATER FEATURE	09/30/14	SL	39.00	MM1	.7	1,200.				1,200.	195.		31.	226.
644	CLUBHOUSE ELEVATOR 2014	10/31/14	SL	39.00	MM1	.7	55,119.				55,119.	8,772.		1,413.	10,185.

128111 04-01-21

(D) - Asset disposed

OTHER DEPRECIATION

OTHER I	DEPRECIATION						OTHER							
Asset No.	Description	Date Acquired	Method	Life	C Li o N n V	ne Unadjusted ^{D.} Cost Or Basis	Bus % Excl	Section 179 Expense	* Reduction In Basis	Basis For Depreciation	Beginning Accumulated Depreciation	Current Sec 179 Expense	Current Year Deduction	Ending Accumulated Depreciation
	TENNIS CENTER ROOF REPAIRS													
645	2014	10/31/14	SL	39.00	MM1	3,850.				3,850.	615.		99.	714.
646	CLUBHOUSE ART	05/31/14	150DB	7.00	MQ1	7 7,451.				7,451.	7,110.		341.	7,451.
647	SECURITY CAMERAS (REPLACED)	10/31/14	150DB	7.00	MQ1	6,170.				6,170.	5,512.		658.	6,170.
648	CLUBHOUSE DOORS & CLOSURES 2014	05/31/14	150DB	7.00	MQ1	9,615.				9,615.	9,174.		441.	9,615.
649	CLUBHOUSE PATIO FURN. (2014 ADDTL)	05/31/14	150DB	7.00	MQ1	7 2,849.				2,849.	2,718.		131.	2,849.
652	CH KITCHEN EQUIPMENT JULY 2014	07/31/14	150DB	7.00	MQ1	9,186.				9,186.	8,481.		705.	9,186.
653	KITCHEN EQMT. 2014	09/30/14	150DB	7.00	MQ1	12,346.				12,346.	11,399.		947.	12,346.
654	CH ACCESSORIES, ART, ETC. FOR RENO	12/31/14	150DB	7.00	MQ1	74,971.				74,971.	66,979.		7,992.	74,971.
655	CH ACCESSORIES	12/31/14	150DB	7.00	MQ1	5,247.				5,247.	4,687.		560.	5,247.
656	RANGE SLED & FOLDING BAG STAND	05/31/14	150DB	7.00	MQ1	2,445.				2,445.	2,333.		112.	2,445.
658	DIVOT MIX AND WASTE CONTAINERS	07/31/14	150DB	7.00	MQ1	7 5,755.				5,755.	5,313.		442.	5,755.
659	SHIPPING & HANDLING ON EQMT.	07/31/14	150DB	7.00	MQ1	912.				912.	842.		70.	912.
660	DIVOT MIX & WASTE CONTAINERS (2 OF 2)	09/30/14	150DB	7.00	MQ1	5,755.				5,755.	5,313.		442.	5,755.
661	FLIGHTSCOPE	10/31/14			MQ1	,				9,042.	8,078.		964.	9,042.
	CARRYALL 500 GAS (3 UNITS)	12/31/14			MQ1	,				25,853.	23,097.		2,756.	25,853.
663	WORKMAN HDX GAS 2WD	12/31/14			MQ1					21,027.	18,786.		2,241.	21,027.
	WORKMAN HDX GAS 2WD	12/31/14			MQ1	,				21,027.	18,786.		2,241.	21,027.
	WORKMAN HDX GAS 2WD	12/31/14								22,553.	20,149.		2,404.	22,553.

128111 04-01-21

(D) - Asset disposed

OTHER DEPRECTATION

OTHER I	DEPRECIATION						OTHER							
Asset No.	Description	Date Acquired	Method	Life	C o L n v v	ine Unadjusted ^{Io.} Cost Or Basis	Bus % Excl	Section 179 Expense	* Reduction In Basis	Basis For Depreciation	Beginning Accumulated Depreciation	Current Sec 179 Expense	Current Year Deduction	Ending Accumulated Depreciation
666	WORKMAN HDX GAS 2WD	12/31/14	150DB	7.00	MQ1	7 21,027.				21,027.	18,786.		2,241.	21,027.
667	CARRYALL 500 GAS	12/31/14	150DB	7.00	MQ1	7 25,853.				25,853.	23,097.		2,756.	25,853.
668	COMFORT STATION 2014	05/31/14	150DB	7.00	MQ1	7 19,782.				19,782.	18,875.		907.	19,782.
669	HOSHIZAKI ICE MACHINE @ COMFORT STA.	05/31/14	150DB	7.00	MQ1	7 5,629.				5,629.	5,371.		258.	5,629.
670	REVITALIZATION SURVEY & CONSULT-GC	05/31/14	150DB	15.00	MQ1	7 9,700.				9,700.	4,904.		573.	5,477.
671	WORK ON TEES 8/14	08/31/14	150DB	15.00	MQ1	7 10,000.				10,000.	4,907.		590.	5,497.
672	WORK ON PUTTING GREED 08/14	08/31/14	150DB	15.00	MQ1	7 21,071.				21,071.	10,340.		1,244.	11,584.
673	BERMUDA & ZOYSIA GRASS	08/31/14	150DB	15.00	MQ1	7 1,189.				1,189.	583.		70.	653.
674	LANDSCAPE REMEDIATION 2014 LAGOON ENGINEERING STUDY	12/31/14	150DB	15.00	MQ1	7 138,210.				138,210.	65,780.		8,161.	73,941.
675	2014	12/31/14	150DB	15.00	MQ1	7 3,400.				3,400.	1,618.		201.	1,819.
676	WORK ON FRONT ENTRANCE 08/14	08/31/14	SL	39.00	MM1	7 3,222.				3,222.	529.		83.	612.
677	KAYAKS	06/30/14	150DB	7.00	MQ1	7 2,403.				2,403.	2,293.		110.	2,403.
678	TECHNOLOGY UPDATE 2014	05/31/14	150DB	5.00	MQ1	7 4,937.				4,937.	4,937.		٥.	4,937.
679	PRINTER REPAIRS 2014	12/31/14	150DB	5.00	MQ1	7 3,819.				3,819.	3,819.		0.	3,819.
680	(D)DELL OPTIPLEX	12/31/14	150DB	5.00	MQ1	7 1,659.				1,659.	1,659.		٥.	1,659.
681	LONG COVE POOLHOUSE RENOVATION STUDY	08/31/14	SL	39.00	MM1	7 20,575.				20,575.	3,366.		528.	3,894.
682	POOLHOUSE RENOVATION STUDY 2014	09/30/14	SL	39.00	MM1	7 1,115.				1,115.	182.		29.	211.
683	CLUBHOUSE ADDTIONAL PARKING (1 OF 2)	09/30/14	150DB	15.00	MQ1	7 146,678.				146,678.	71,976.		8,661.	80,637.

128111 04-01-21

(D) - Asset disposed

OTHER DEPRECIATION

OTHER I	DEPRECIATION						OTHER							
Asset No.	Description	Date Acquired	Method	Life	C Lin o No v	e Unadjusted · Cost Or Basis	Bus % Excl	Section 179 Expense	* Reduction In Basis	Basis For Depreciation	Beginning Accumulated Depreciation	Current Sec 179 Expense	Current Year Deduction	Ending Accumulated Depreciation
	CLUBHOUSE ADDITIONAL PARKING													
684	(2 OF 2)	09/30/14	150DB	15.00	MQ17	46,283.				46,283.	22,712.		2,733.	25,445.
	ROADS REPAIR & MAINTENANCE													
685	2014	12/31/14	150DB	15.00	MQ17	472,602.				472,602.	224,931.		27,907.	252,838.
	2 DEFIBRULATORS (LIFEPAK CR													
686	+ AED)	08/31/14	150DB	7.00	MQ17	3,650.				3,650.	3,370.		280.	3,650.
687	SECURITY PC FOR CAMERAS	09/30/14	150DB	7.00	MQ17	901.				901.	832.		69.	901.
688	TENNIS SHOP WORK 2014	05/31/14	150DB	7.00	MQ17	3,675.				3,675.	3,507.		168.	3,675.
689	(D)TENNIS COURT RESURFACING 2014	05/31/14	150DB	15.00	MQ17	20,000.				20,000.	10,110.		1,033.	11,143.
690	TENNIS COURTS REFIT 2014	05/31/14	150DB	7.00	MQ17	921.				921.	879.		42.	921.
691	BALANCE DUE ON ELEVATOR IN CH	05/31/15	SL	39.00	MM17	5,860.				5,860.	844.		150.	994.
692	TENNIS HVAC UNIT - 2015	05/31/15	SL	39.00	MM17	4,478.				4,478.	647.		115.	762.
693	PRO SHOP RENOVATION 2015	07/09/15	SL	39.00	MM17	9,904.				9,904.	1,386.		254.	1,640.
694	CLUBHOUSE RAILINGS	07/31/15	SL	39.00	MM 17	7,070.				7,070.	988.		181.	1,169.
695	CLUBHOUSE ELEVATOR - 2015	07/31/15	SL	39.00	MM17	965.				965.	136.		25.	161.
696	TENNIS BUILDING PAINT	12/30/15	SL	39.00	MM17	3,500.				3,500.	454.		90.	544.
697	SOUS VIDE WATER BATH COOKING SYSTEM	03/31/15	150DB	7.00	HY17	973.				973.	794.		119.	913.
698	HALO HEAT SLO COOKER & HOLD OVEN	04/30/15	150DB	7.00	HY17	9,147.				9,147.	7,466.		1,121.	8,587.
699	DANCE FLOOR - CLUBHOUSE	04/30/15	150DB	7.00	HY17	6,824.				6,824.	5,571.		835.	6,406.
700	SOUND SYSTEM - PREFUNCTION AREA	06/30/15	150DB	7.00	HY17	1,000.				1,000.	816.		123.	939.
704	HOLE IN ONE PLAQUE	06/30/15	150DB	7.00	HY17	4,500.				4,500.	3,673.		551.	4,224.

128111 04-01-21

(D) - Asset disposed

OTHER 1	DEPRECIATION							OTHER							
Asset No.	Description	Date Acquired	Method	Life	C o n v	Line No.	Unadjusted Cost Or Basis	Bus % Excl	Section 179 Expense	Reduction In Basis	Basis For Depreciation	Beginning Accumulated Depreciation	Current Sec 179 Expense	Current Year Deduction	Ending Accumulated Depreciation
707	WORKMAN HDX	03/31/15	150DB	7.00	НҮ	17	6,890.				6,890.	5,624.		844.	6,468.
708	WALKING CARTS 2015	07/01/15	150DB	7.00	НҮ	17	1,780.				1,780.	1,453.		218.	1,671.
710	MH 400 REPLACEMENT	09/30/15	150DB	7.00	НҮ	17	35,745.				35,745.	29,177.		4,379.	33,556.
711	AIR COMPRESSOR	09/30/15	150DB	7.00	НҮ	17	2,883.				2,883.	2,353.		353.	2,706.
713	KUBOTA TRACTOR	09/30/15	150DB	7.00	НҮ	17	21,836.				21,836.	17,824.		2,675.	20,499.
714	WALKING CARTS2 2015	09/30/15	150DB	7.00	НҮ	17	500.				500.	408.		61.	469.
716	SIMONEAUX ELECT	07/30/15	150DB	15.00	НҮ	17	1,230.				1,230.	541.		73.	614.
717	PRACTICE RANGE ELECTRIC	07/30/15	150DB	15.00	НҮ	17	5,400.				5,400.	2,372.		319.	2,691.
718	BOBBY WEED GOLF DESIGN	08/21/15	150DB	15.00	НУ	17	401.				401.	176.		24.	200.
719	WITMER JONES KEEFER CONSULT	08/25/15	150DB	15.00	НУ	17	1,311.				1,311.	577.		77.	654.
720	ELECTRIC TO RANGE	08/31/15	150DB	15.00	ну	17	425.				425.	187.		25.	212.
721	CURBING AT RANGE	08/31/15	150DB	15.00	НУ	17	3,200.				3,200.	1,405.		189.	1,594.
723	PUMP HOUSE RENOVATION	09/30/15	150DB	15.00	нү	17	9,680.				9,680.	4,250.		572.	4,822.
724	(D)GOLF RANGE EQUIPMENT	10/31/15	150DB	15.00	НҮ	17	7,369.				7,369.	3,235.		218.	3,453.
725	BOBBY WEED GOLF DESIGN	11/20/15	150DB	15.00	НУ	17	11,519.				11,519.	5,057.		680.	5,737.
726	(D)LAGOON ENGINEERING STUDY	09/30/15	150DB	15.00	НУ	17	25,029.				25,029.	10,989.		739.	11,728.
727	LANDSCAPE REMEDIATION 2015	12/31/15	150DB	15.00	ну	17	38,170.				38,170.	16,758.		2,254.	19,012.
728	TIME CLOCKS (CH,GOLF MNT,CART BARN)	03/31/15	150DB	5.00	ну	17	6,000.				6,000.	6,000.		0.	6,000.

128111 04-01-21

(D) - Asset disposed

OTHER DEPRECIATION

OTHER I	DEPRECIATION						OTHER							
Asset No.	Description	Date Acquired	Method	Life	C Lin o No n V	e Unadjusted · Cost Or Basis	Bus % Excl	Section 179 Expense	* Reduction In Basis	Basis For Depreciation	Beginning Accumulated Depreciation	Current Sec 179 Expense	Current Year Deduction	Ending Accumulated Depreciation
729	(D)DELL OPTIPLEX 3020 (KRIS L.)	03/31/15	150DB	5.00	HY17	689.				689.	689.		0.	689.
730	(D)DELL OPTIPLEX 3020	03/31/15	150DB	5.00	HY17	689.				689.	689.		0.	689.
731	(D)DELL OPTIPLEX 3020 (PRO SHOP)	03/31/15	150DB	5.00	HY17	689.				689.	689.		0.	689.
732	CHEFTEC PLUS SOFTWARE	05/31/15	150DB	3.00	HY17	3,525.				3,525.	3,525.		0.	3,525.
733	ARB COMPUTER/MONITOR	06/30/15	150DB	5.00	HY17	1,747.				1,747.	1,747.		0.	1,747.
734	CHEFTEC INTERFACE	06/30/15	150DB	5.00	HY17	2,650.				2,650.	2,650.		0.	2,650.
735	(D)DELL OPTIPLEX & EASTHSCAPES SOFTWARE	12/30/15	150DB	3.00	HY17	2,212.				2,212.	2,212.		٥.	2,212.
736	BASKETBALL HOOP	09/30/15	150DB	15.00	HY17	2,956.				2,956.	1,298.		175.	1,473.
737	BASKETBALL COURT	11/06/15	150DB	15.00	HY17	17,907.				17,907.	7,862.		1,057.	8,919.
738	POOL RESURFACE - DECKING	07/31/15	SL	39.00	16	4,400.				4,400.	612.		113.	725.
739	POOL RESURFACE	12/10/15	SL	39.00	MM 17	13,450.				13,450.	1,739.		345.	2,084.
740	ROAD WORK 2015 (ACCRUED 12/31/14)	03/31/15	150DB	15.00	HY17	29,987.				29,987.	13,166.		1,771.	14,937.
741	ADMIN / TENNIS PARKING LOT RESURFACE	08/21/15	150DB	15.00	HY17	15,199.				15,199.	6,674.		897.	7,571.
742	LAGOON RESTORATION 2015	12/30/15	150DB	15.00	HY17	14,457.				14,457.	6,347.		854.	7,201.
748	ADMIN RENOVATION	09/30/16	SL	39.00	MM17	15,783.				15,783.	1,738.		405.	2,143.
749	CLUBHOUSE RAILING	11/30/16	SL	39.00	MM17	1,200.				1,200.	128.		31.	159.
750	RADIO REPLACEMENT - GOLF MAINTENANCE	03/31/16	200DB	7.00	HY17	16,079.				16,079.	12,492.		1,435.	13,927.
751	KRYOVAC	06/30/16	200DB	7.00	HY17	2,279.				2,279.	1,771.		203.	1,974.

128111 04-01-21

(D) - Asset disposed

OTHER 1	DEPRECIATION							OTHER							
Asset No.	Description	Date Acquired	Method	Life	C L o l v	Line No.	Unadjusted Cost Or Basis	Bus % Excl	Section 179 Expense	* Reduction In Basis	Basis For Depreciation	Beginning Accumulated Depreciation	Current Sec 179 Expense	Current Year Deduction	Ending Accumulated Depreciation
753	GRILLE	06/30/16	200DB	7.00	ну1	17	5,315.				5,315.	4,129.		474.	4,603.
754	REACH IN FREEZER	09/30/16	200DB	7.00	нү1	17	10,428.				10,428.	8,102.		930.	9,032.
756	BLENDERS	10/31/16	200DB	7.00	ну1	17	1,153.				1,153.	896.		103.	999.
757	CLUBHOUSE PODIUM	11/30/16	200DB	7.00	ну1	17	2,359.				2,359.	1,833.		210.	2,043.
758	WATER COOLER	09/30/16	200DB	7.00	HY1	17	2,371.				2,371.	1,842.		212.	2,054.
759	FOLEY REEL GRINDER	12/31/16	200DB	7.00	ну1	17	41,070.				41,070.	31,906.		3,666.	35,572.
760	FOLEY BED-KNIFE GRINDER	12/31/16	200DB	7.00	ну1	17	17,750.				17,750.	13,790.		1,584.	15,374.
761	BALL WASHER GOLF COURSE REVITALIZATION	09/30/16	200DB	7.00	HY1	17	1,990.				1,990.	1,546.		178.	1,724.
762		12/31/16	150DB	15.00	ну1	17	40,393.				40,393.	15,216.		2,518.	17,734.
763	GOLF COURSE REDESIGN	12/31/16	150DB	15.00	ну1	17	56,927.				56,927.	21,445.		3,548.	24,993.
764	(D)LAGOON ENGINEERING STUDY 2016	12/31/16	150DB	15.00	HY1	17	16,198.				16,198.	6,102.		505.	6,607.
765	JETSKI DOCKS	03/31/16	150DB	15.00	ну1	17	16,500.				16,500.	6,217.		1,028.	7,245.
766	KAYAKS	06/30/16	200DB	7.00	HY1	17	5,000.				5,000.	3,885.		446.	4,331.
767	FAST ATTACK FIRE PUMP	10/31/16	200DB	7.00	ну1	17	3,318.				3,318.	2,578.		296.	2,874.
768	SECURITY PC AND MONITOR	06/30/16	200DB	5.00	ну1	17	947.				947.	893.		54.	947.
769	ADMIN PROJECTOR	06/30/16	200DB	7.00	HY1	17	3,402.				3,402.	2,643.		304.	2,947.
770	PC REPLACEMENT (LINDSAY)	06/30/16	200DB	5.00	HY1	17	1,698.				1,698.	1,600.		98.	1,698.
771	TENNIS CHIT PRINTER	06/30/16	200DB	5.00	НУ1	17	1,132.				1,132.	1,067.		65.	1,132.

128111 04-01-21

(D) - Asset disposed

OTHER DEPRECTATION

OTHER I	DEPRECIATION							OTHER							
Asset No.	Description	Date Acquired	Method	Life	C o n v	Line No.	Unadjusted Cost Or Basis	Bus % Excl	Section 179 Expense	* Reduction In Basis	Basis For Depreciation	Beginning Accumulated Depreciation	Current Sec 179 Expense	Current Year Deduction	Ending Accumulated Depreciation
772	BACKUP SERVER	07/31/16	200DB	5.00	HY	17	2,100.				2,100.	1,979.		121.	2,100.
773	PC REPLACEMENT - GOLF	07/31/16	200DB	5.00	нү	17	847.				847.	798.		49.	847.
774	POOL HOUSE RESTROOMS AND BOOK ROOM	06/30/16	150DB	15.00	HY	17	46,449.				46,449.	17,498.		2,895.	20,393.
775	POOL REPLASTER	06/30/16	150DB	15.00	ну	17	42,673.				42,673.	16,076.		2,660.	18,736.
776	2016 ROADS	08/31/16	150DB	15.00	нү	17	377,210.				377,210.	142,097.		23,511.	165,608.
777	TENNIS COURTS FENCE AND LIGHTS	06/30/16	150DB	15.00	HY	17	60,626.				60,626.	22,839.		3,779.	26,618.
778	PICKLEBALL COURTS	12/31/16	150DB	15.00	нү	17	25,753.				25,753.	9,702.		1,605.	11,307.
784	CLUBHOUSE BASEMENT CARPETING	01/31/17	200DB	5.00	MQ	17	2,731.				2,731.	2,393.		300.	2,693.
785	PICKLEBALL COURTS	03/31/17	150DB	15.00	MQ	17	7,200.				7,200.	2,410.		479.	2,889.
786	HVAC - ADMINISTRATION BUILDING	03/31/17	SL	39.00	MM	17	4,474.				4,474.	436.		115.	551.
787	(D)SNACK SHOP ICE MACHINE	04/30/17	200DB	7.00	MQ	17	5,594.				5,594.	3,920.		434.	4,354.
788	DELL NOTEBOOK - CHRISTY	06/30/17	200DB	5.00	MQ	17	1,241.				1,241.	1,047.		141.	1,188.
789	DELL NOTEBOOK - MATT	06/30/17	200DB	5.00	MQ:	17	2,220.				2,220.	1,873.		252.	2,125.
790	DELL OPTI 3040 - LEE	06/30/17	200DB	5.00	MQ	17	1,166.				1,166.	984.		132.	1,116.
791	DELL OPTI 3040 - BEN	06/30/17	200DB	5.00	MQ	17	1,154.				1,154.	974.		131.	1,105.
792	DELL OPTI 3040 - ROB	06/30/17	200DB	5.00	MQ	17	1,154.				1,154.	974.		131.	1,105.
793	DOCK REPAIRS	06/30/17	150DB	15.00	MQ	17	10,500.				10,500.	3,323.		718.	4,041.
794	CABINETS	06/30/17	200DB	7.00	MQ	17	3,754.				3,754.	2,630.		333.	2,963.

128111 04-01-21

(D) - Asset disposed

OTHER DEPRECIATION

OTHER I	DEPRECIATION						OTHER							
Asset No.	Description	Date Acquired	Method	Life	C o Line n No v	 Unadjusted Cost Or Basis 	Bus % Excl	Section 179 Expense	* Reduction In Basis	Basis For Depreciation	Beginning Accumulated Depreciation	Current Sec 179 Expense	Current Year Deduction	Ending Accumulated Depreciation
795	(D)WASHING MACHINES - CLUBHOUSE	06/30/17	200DB	7.00	MQ17	969.				969.	679.		75.	754.
796	ADMIN RENOVATION - RUGS	06/30/17	200DB	5.00	MQ17	1,784.				1,784.	1,505.		203.	1,708.
797		06/30/17	SL	39.00	MM17	4,321.				4,321.	393.		111.	504.
798	SECURITY CAMERA ADDITIONS AND UPGRADES	07/31/17	200DB	7.00	MQ17	7,489.				7,489.	5,053.		696.	5,749.
799	CLUBHOUSE WINDOW REPLACEMENT	07/31/17	SL	39.00	MM17	6,194.				6,194.	550.		159.	709.
800	HVAC - GOLF SHOP	07/31/17	SL	39.00	MM17	8,844.				8,844.	785.		227.	1,012.
801	CHINA GLASS AND SILVER	08/31/17	200DB	7.00	MQ17	10,499.				10,499.	7,083.		976.	8,059.
802	DELL OPTIPLEX 3040 - BOB	09/30/17	200DB	5.00	MQ17	1,198.				1,198.	978.		135.	1,113.
803	SALAMANDER BROILER	09/30/17	200DB	7.00	MQ17	2,101.				2,101.	1,417.		195.	1,612.
804	BOATS	09/30/17	200DB	5.00	MQ17	10,999.				10,999.	8,980.		1,242.	10,222.
805	TENNIS - HM	12/31/17	150DB	15.00	MQ17	29,203.				29,203.	8,180.		2,102.	10,282.
806	SPEED DISPLAY SIGN	12/31/17	150DB	15.00	MQ17	2,839.				2,839.	795.		204.	999.
807	SECURITY VEHICLE #2	12/31/17	200DB	5.00	MQ17	23,431.				23,431.	18,623.		2,564.	21,187.
808	GATEHOUSE - HM	12/31/17	SL	39.00	MM17	23,022.				23,022.	1,795.		590.	2,385.
809	SECURITY VEHICLE #1	12/31/17	200DB	5.00	MQ17	23,431.				23,431.	18,623.		2,564.	21,187.
810	PRINTER - LC	12/31/17	200DB	5.00	MQ17	477.				477.	379.		52.	431.
811	SERVER	12/31/17	200DB	5.00	MQ17	873.				873.	694.		95.	789.
812	DESKTOP PC - ASHLEY	12/31/17	200DB	5.00	MQ17	1,315.				1,315.	1,046.		143.	1,189.

128111 04-01-21

(D) - Asset disposed

OTHER DEPRECIATION

OTHER I	DEPRECIATION						OTHER							
Asset No.	Description	Date Acquired	Method	Life	C o n v	ine Unadjusted ^{Io.} Cost Or Basis	Bus % Excl	Section 179 Expense	* Reduction In Basis	Basis For Depreciation	Beginning Accumulated Depreciation	Current Sec 179 Expense	Current Year Deduction	Ending Accumulated Depreciation
813	DESKTOP PC - TENNIS	12/31/17	200DB	5.00	MQ1	7 1,138.				1,138.	905.		124.	1,029.
814	CLOUD MANAGED SECURITY APPLIANCE	12/31/17	200DB	5.00	MQ1	7 4,865.				4,865.	3,867.		532.	4,399.
815	PWC DOCKS	12/31/17	150DB	15.00	MQ1	7 24,750.				24,750.	6,933.		1,782.	8,715.
816	PERIMETER FENCING - HM	12/31/17	150DB	15.00	MQ1	7 3,280.				3,280.	919.		236.	1,155.
817	REMEDIATION - HM	12/31/17	150DB	15.00	MQ1	7 429,103.				429,103.	120,198.		30,891.	151,089.
818	LAGOON ENGINEERING STUDY	12/31/17	150DB	15.00	MQ1	7 9,125.				9,125.	2,556.		657.	3,213.
819	GOLF COURSE - HM	12/31/17	150DB	15.00	MQ1	7 206,242.				206,242.	57,771.		14,847.	72,618.
820	TIRES - DUMP TRUCK	12/31/17	200DB	5.00	MQ1	7 911.				911.	724.		100.	824.
821	TRUCK BED FABRICATE AND SPRAY	12/31/17	200DB	5.00	MQ1	7 6,315.				6,315.	5,020.		691.	5,711.
822	KUBOTA TRACTOR	12/31/17	200DB	3.00	MQ1	7 24,910.				24,910.	24,910.		0.	24,910.
823	SPREADER	12/31/17	200DB	7.00	MQ1	7 4,553.				4,553.	2,953.		457.	3,410.
824	SNACK BAR CABINETS	12/31/17	200DB	7.00	MQ1	7 1,970.				1,970.	1,278.		198.	1,476.
825	AREA RUG	12/31/17	200DB	7.00	MQ1	7 3,472.				3,472.	2,252.		349.	2,601.
826	CHRISTMAS DECORATIONS	12/31/17	200DB	7.00	MQ1	7 9,967.				9,967.	6,464.		1,001.	7,465.
827	PRESSURE WASHER AND TRAILER	12/31/17	200DB	5.00	MQ1	7 11,837.				11,837.	9,408.		1,295.	10,703.
828	NEW PATIO FURNITURE	12/31/17	200DB	7.00	MQ1	7 5,870.				5,870.	3,807.		589.	4,396.
829	ADMIN. RENOVATION	12/31/17	200DB	5.00	MQ1	7 182.				182.	145.		20.	165.
830	CLUBHOUSE - HM	12/31/17	SL	39.00	MM1	7 539,348.				539,348.	42,063.		13,829.	55,892.

128111 04-01-21

(D) - Asset disposed

OTHER I	DEPRECIATION							OTHER							
Asset No.	Description	Date Acquired	Method	Life	C o n v	Line No.	Unadjusted Cost Or Basis	Bus % Excl	Section 179 Expense	* Reduction In Basis	Basis For Depreciation	Beginning Accumulated Depreciation	Current Sec 179 Expense	Current Year Deduction	Ending Accumulated Depreciation
831	FIRE PIT	12/31/17	SL	39.00	MM	17	14,275.				14,275.	1,113.		366.	1,479.
837	CLUBHOUSE RAIN GUTTERS	12/31/18	SL	39.00	MM	17	2,343.				2,343.	123.		60.	183.
838	CLUBHOUSE RAILINGS	12/31/18	SL	39.00	MM	17	8,340.				8,340.	437.		214.	651.
839	AUDIO MATRIX	12/31/18	200DB	5.00	НУ	17	3,191.				3,191.	2,272.		368.	2,640.
840	HOSTESS STATION LAPTOP	12/31/18	200DB	5.00	ну	17	1,879.				1,879.	1,338.		216.	1,554.
841	PROJECTOR UPGRADES	12/31/18	200DB	5.00	НУ	17	1,612.				1,612.	1,148.		186.	1,334.
842	CHINA GLASS AND SILVER	12/31/18	200DB	7.00	ну	17	6,157.				6,157.	3,465.		769.	4,234.
843	GOLF COURSE RE-DESIGN 2018	12/31/18	SL	39.00	MM	17	2,520,169.				2,520,169.	131,933.		64,620.	196,553.
844	LANDSCAPE REMEDIATION #6 AND #7	12/31/18	SL	39.00	MM	17	9,070.				9,070.	476.		233.	709.
845	ROADS 2018	12/31/18	SL	39.00	MM	17	270,902.				270,902.	14,181.		6,946.	21,127.
846	WATER FOUNTAINS	12/31/18	SL	39.00	MM	17	3,638.				3,638.	190.		93.	283.
847	CAPITAL RESERVE STUDY	10/31/18	SL	39.00	MM	17	13,987.				13,987.	793.		359.	1,152.
848	PRO SHOP RENOVATION	10/31/18	SL	39.00	MM	17	6,663.				6,663.	378.		171.	549.
849	#16 RESTROOM	10/31/18	SL	39.00	MM	17	2,744.				2,744.	155.		70.	225.
850	GRILL ROOM SKYLIGHTS	10/31/18	SL	39.00	MM	17	3,038.				3,038.	172.		78.	250.
851	GRILL ROOM PAINTING	10/31/18	SL	39.00	MM	17	648.				648.	38.		17.	55.
852	LADIES LOCKER ROOM COMPRESSOR	10/31/18	SL	39.00	MM	17	3,158.				3,158.	179.		81.	260.
853	PRO LANDSCAPE SOFTWARE UPGRADE	10/31/18	200DB	5.00	НҮ	17	915.				915.	652.		105.	757.

128111 04-01-21

(D) - Asset disposed

OTHER DEPRECIATION

OTHER I	DEPRECIATION						OTHER							
Asset No.	Description	Date Acquired	Method	Life	C Lin o No v	e Unadjusted · Cost Or Basis	Bus % Excl	Section 179 Expense	* Reduction In Basis	Basis For Depreciation	Beginning Accumulated Depreciation	Current Sec 179 Expense	Current Year Deduction	Ending Accumulated Depreciation
854	CLUBHOUSE PATIO FURNITURE SANDBLAST	10/31/18	200DB	7.00	HY17	4,186.				4,186.	2,355.		523.	2,878.
855	CLUBHOUSE CHAIR CUSHIONS	10/31/18	200DB	7.00	HY17	1,860.				1,860.	1,046.		233.	1,279.
856	CLUBHOUSE MAIN STAIRCASE CARPET RUN	10/31/18	200DB	7.00	HY17	2,226.				2,226.	1,252.		278.	1,530.
857	SPEED QUEEN DRYER	10/31/18	200DB	5.00	HY17	902.				902.	642.		104.	746.
858	GOLF COURSE WATER COOLERS	10/31/18	200DB	5.00	HY17	12,656.				12,656.	9,011.		1,458.	10,469.
859	LAGOON FOUNTAINS REPAIRS	10/31/18	SL	39.00	MM17	2,785.				2,785.	157.		71.	228.
860	(D)LAGOON ENGINEERING STUDY 2018	10/31/18	SL	39.00	MM17	51,268.				51,268.	2,904.		1,260.	4,164.
861	PRO SHOP FIXTURES	10/31/18	200DB	7.00	HY17	8,381.				8,381.	4,716.		1,047.	5,763.
862	ROOF - TEACHING CENTER	09/30/18	SL	39.00	MM17	3,820.				3,820.	225.		98.	323.
863	LAND SURVEY - PLAYGROUND/FARM AREA	09/30/18	200DB	5.00	HY17	6,300.				6,300.	4,486.		726.	5,212.
864	WALKING CARTS	09/30/18	200DB	5.00	HY17	2,340.				2,340.	1,666.		270.	1,936.
865	CLUBHOUSE PARKING LOT	09/30/18	SL	39.00	MM17	141,288.				141,288.	8,303.		3,623.	11,926.
866	PICKLEBALL COURTS 2018	09/30/18	SL	39.00	MM17	204,032.				204,032.	11,990.		5,232.	17,222.
867	#6 RESTROOM	08/31/18	SL	39.00	MM17	8,773.				8,773.	534.		225.	759.
868	LCC REALTY OFFICE SPACE	08/31/18	SL	39.00	MM17	40,000.				40,000.	2,437.		1,026.	3,463.
869	COMPUTER MONITOR - SECURITY	08/31/18	200DB	5.00	HY17	233.				233.	166.		27.	193.
870	SOLSTICE FRYER SYSTEM	08/31/18	200DB	5.00	HY17	16,114.				16,114.	11,473.		1,856.	13,329.
871	ICE MAKER #1	08/31/18	200DB	5.00	HY17	7,488.				7,488.	5,332.		862.	6,194.

128111 04-01-21

(D) - Asset disposed

OTHER I	DEPRECIATION						OTHER							
Asset No.	Description	Date Acquired	Method	Life	C Li o N v	ne Unadjusted ^{5.} Cost Or Basis	Bus % Excl	Section 179 Expense	* Reduction In Basis	Basis For Depreciation	Beginning Accumulated Depreciation	Current Sec 179 Expense	Current Year Deduction	Ending Accumulated Depreciation
872	ICE MAKER #2	08/31/18	200DB	5.00	НУ1	7 7,488.				7,488.	5,332.		862.	6,194.
873	ICE MAKER #3	08/31/18	200DB	5.00	НУ1	7 7,488.				7,488.	5,332.		862.	6,194.
874	WORKMAN GTX #4	08/31/18	200DB	5.00	НУ1	7,417.				7,417.	5,281.		854.	6,135.
875	WORKMAN GTX #1	08/31/18	200DB	5.00	НУ1	9,808.				9,808.	6,983.		1,130.	8,113.
876	WORKMAN MDX CARRYALL	08/31/18	200DB	5.00	HY1	10,735.				10,735.	7,643.		1,237.	8,880.
877	WORKMAN GTX #3	08/31/18	200DB	5.00	НУ1	7,417.				7,417.	5,281.		854.	6,135.
878	WORKMAN GTX #2	08/31/18	200DB	5.00	HY1	7,417.				7,417.	5,281.		854.	6,135.
879	WORKMAN GTX #5	08/31/18	200DB	5.00	HY1	6,579.				6,579.	4,684.		758.	5,442.
880	PICKER	08/31/18	200DB	5.00	HY1	1,895.				1,895.	1,349.		218.	1,567.
881	AGRIMETAL BLOWER	08/31/18	200DB	5.00	HY1	7,150.				7,150.	5,091.		824.	5,915.
882	CLUBHOUSE PHONE	08/31/18	200DB	7.00	HY1	1,954.				1,954.	1,100.		244.	1,344.
883	CART BARN	07/31/18	SL	39.00	MM1'	1,927.				1,927.	120.		49.	169.
884	DOG WATERING STATION	07/31/18	200DB	5.00	HY1	2,295.				2,295.	1,634.		264.	1,898.
885	GRASS AREA NEXT TO CLUBHOUSE	07/31/18	SL	39.00	MM1	26,808.				26,808.	1,689.		687.	2,376.
886	(D)POOL CHLORINATOR	06/30/18	200DB	5.00	HY1'	6,644.				6,644.	4,731.		383.	5,114.
887	PUMP HOUSE AC UNIT	06/30/18	200DB	5.00	HY1'	36,005.				36,005.	25,636.		4,148.	29,784.
888	CHINA GLASS AND SILVER	05/31/18	200DB	7.00	HY1	949.				949.	534.		119.	653.
889	LIGHTNING DETECTION SYSTEM	05/31/18	200DB	5.00	HY1	2,256.				2,256.	1,606.		260.	1,866.

128111 04-01-21

(D) - Asset disposed

OTHER I	DEPRECIATION						OTHER							
Asset No.	Description	Date Acquired	Method	Life	C Li o n v	ne Unadjusted ^{o.} Cost Or Basis	Bus % Excl	Section 179 Expense	* Reduction In Basis	Basis For Depreciation	Beginning Accumulated Depreciation	Current Sec 179 Expense	Current Year Deduction	Ending Accumulated Depreciation
890	AED	05/31/18	200DB	5.00	HY1	7 3,962.				3,962.	2,821.		456.	3,277.
891	FORD F150 - HAROLD	04/30/18	200DB	5.00	HY1	7 30,141.				30,141.	21,460.		3,472.	24,932.
892	FORD F150 - ASHLEY	04/30/18	200DB	5.00	HY1	7 27,410.				27,410.	19,516.		3,158.	22,674.
893	CHRISTMAS DECORATIONS	04/30/18	200DB	7.00	ну1	7 11,185.				11,185.	6,294.		1,397.	7,691.
894	LAPTOP - GOLF OUTSIDE ACCESS	04/30/18	200DB	5.00	HY1	7 3,631.				3,631.	2,585.		418.	3,003.
895	BOOM LIFT	04/30/18	200DB	5.00	HY1	7 31,305.				31,305.	22,289.		3,606.	25,895.
896	DELL OPTIPLEX 3050 - WILLIE	04/30/18	200DB	5.00	HY1	7 893.				893.	636.		103.	739.
897	DELL OPTIPLEX 3050 - LEON	04/30/18	200DB	5.00	ну1	7 1,008.				1,008.	718.		116.	834.
898	TENNIS IRRIGATION	04/30/18	SL	39.00	MM1	7 3,167.				3,167.	219.		81.	300.
899	FIREWALL	03/31/18	200DB	5.00	HY1	7 704.				704.	501.		81.	582.
900	BALL MACHINE	03/31/18	200DB	5.00	HY1	7 6,147.				6,147.	4,377.		708.	5,085.
901	UPS BATTERY	06/30/19	200DB	5.00	MQ1	7 1,335.				1,335.	734.		240.	974.
902	COMPUTER AND PRINTER - GM	06/30/19	200DB	5.00	MQ1	7 3,272.				3,272.	1,800.		589.	2,389.
903	CLUBHOUSE DESKTOP	06/30/19	200DB	5.00	MQ1	7 968.				968.	532.		174.	706.
904	SERVER	06/30/19	200DB	5.00	MQ1	7 24,374.				24,374.	13,406.		4,387.	17,793.
905	ADMIN ROOF	06/30/19	SL	39.00	MM1	7 19,616.				19,616.	775.		503.	1,278.
906	HVAC – GATEHOUSE	08/31/19	SL	39.00	MM1	7 4,812.				4,812.	169.		123.	292.
907	CLUBHOUSE WINDOW REPLACEMENT	08/31/19	SL	39.00	MM1	7 9,834.				9,834.	347.		252.	599.

128111 04-01-21

(D) - Asset disposed

OTHER I	DEPRECIATION						OTHER							
Asset No.	Description	Date Acquired	Method	Life	C o Lir n No v	unadjusted Cost Or Basis	Bus % Excl	Section 179 Expense	* Reduction In Basis	Basis For Depreciation	Beginning Accumulated Depreciation	Current Sec 179 Expense	Current Year Deduction	Ending Accumulated Depreciation
908	CLUBHOUSE LIFT	12/31/19	150DB	15.00	MQ17	10,873.				10,873.	1,210.		966.	2,176.
909	WORKMAN HDX 2WD	06/30/19	200DB	7.00	MQ17	8,740.				8,740.	3,612.		1,465.	5,077.
910	SIGNS	10/31/19	150DB	15.00	MQ17	12,498.				12,498.	1,390.		1,111.	2,501.
911	MASTER PLAN - 2019	12/31/19	SL	39.00	MM17	88,367.				88,367.	2,360.		2,266.	4,626.
912	CLUBHOUSE PLAQUE	06/30/19	200DB	7.00	MQ17	3,870.				3,870.	1,599.		649.	2,248.
913	MIXER	06/30/19	200DB	7.00	MQ17	10,684.				10,684.	4,415.		1,791.	6,206.
914	CHRISTMAS DECORATIONS	06/30/19	200DB	7.00	MQ17	75.				75.	31.		13.	44.
915	BARSTOOLS REUPHOLSTERY	06/30/19	200DB	7.00	MQ17	2,244.				2,244.	928.		376.	1,304.
916	BANQUET GRILL	08/31/19	200DB	7.00	MQ17	1,012.				1,012.	366.		185.	551.
917	AUTO FLUSH - CLUBHOUSE	08/31/19	200DB	7.00	MQ17	997.				997.	361.		182.	543.
918	REACH IN REFRIGERATOR	08/31/19	200DB	7.00	MQ17	3,722.				3,722.	1,348.		678.	2,026.
919	CLUBHOUSE CARPET	08/31/19	200DB	5.00	MQ17	24,328.				24,328.	11,921.		4,963.	16,884.
920	GLASS WASHER	10/31/19	200DB	7.00	MQ17	7,310.				7,310.	2,275.		1,439.	3,714.
921	CLUBHOUSE EQUIPMENT	10/31/19	200DB	7.00	MQ17	37,090.				37,090.	11,544.		7,299.	18,843.
922	CHINA GLASS AND SILVER	10/31/19	200DB	7.00	MQ17	12,089.				12,089.	3,763.		2,379.	6,142.
923	BANQUET EQUIPMENT	12/31/19	200DB	7.00	MQ17	15,644.				15,644.	4,869.		3,079.	7,948.
924	REPAIRS TO LIGHTNING DETECTION SYSTEM	08/31/19	150DB	15.00	MQ17	2,100.				2,100.	281.		182.	463.
925	DRINK HOLDERS	08/31/19	200DB	7.00	MQ17	1,975.				1,975.	716.		360.	1,076.

128111 04-01-21

(D) - Asset disposed

OTHER DEPRECIATION

OTHER I	DEPRECIATION							OTHER							
Asset No.	Description	Date Acquired	Method	Life	C o n v	Line No.	Unadjusted Cost Or Basis	Bus % Excl	Section 179 Expense	* Reduction In Basis	Basis For Depreciation	Beginning Accumulated Depreciation	Current Sec 179 Expense	Current Year Deduction	Ending Accumulated Depreciation
926	PUMP STATION VFD	10/31/19	150DB	15.00	MQ	17	8,104.				8,104.	901.		720.	1,621.
927	PUMP HOUSE MOTOR	10/31/19	150DB	15.00	MQ	17	6,459.				6,459.	719.		574.	1,293.
928	REPLACEMENT OF #18 BRIDGE	10/31/19	150DB	15.00	MQ	17	40,000.				40,000.	4,450.		3,555.	8,005.
929	GOLF TEACHING FACILITY - 2019	12/31/19	150DB	15.00	MQ	17	8,285.				8,285.	922.		736.	1,658.
930	BCPSD MITIGATION	06/30/19	150DB	15.00	MQ	17	3,104.				3,104.	485.		262.	747.
931	LEISURE PATH - 2019	12/31/19	150DB	15.00	MQ	17	35,350.				35,350.	3,933.		3,142.	7,075.
932	LAGOON ENGINEERING STUDY - 2019	12/31/19	SL	39.00	MM	17	530,831.				530,831.	14,178.		13,611.	27,789.
933	PWC DOCKS	06/30/19	150DB	15.00	MQ	17	15,000.				15,000.	2,344.		1,266.	3,610.
934	MARINA PARTY PLATFORM	12/31/19	150DB	15.00	MQ	17	5,750.				5,750.	640.		511.	1,151.
935	MARINA DECKING	12/31/19	150DB	15.00	MQ	17	68,993.				68,993.	7,675.		6,132.	13,807.
936	PUSH CARTS	12/31/19	200DB	5.00	MQ	17	1,950.				1,950.	839.		444.	1,283.
937	PRINTER - MATT	08/31/19	200DB	7.00	MQ	17	1,027.				1,027.	372.		187.	559.
938	OFFICE 365 MIGRATION	08/31/19	200DB	3.00	MQ	17	6,250.				6,250.	4,688.		1,041.	5,729.
939	PC REPLACEMENT - DIANE	08/31/19	200DB	5.00	MQ	17	1,094.				1,094.	536.		223.	759.
940	PC REPLACEMENT - LINDSAY	08/31/19	200DB	5.00	MQ	17	1,094.				1,094.	536.		223.	759.
941	PC REPLACEMENT - HAROLD	08/31/19	200DB	5.00	мç	17	1,344.				1,344.	659.		274.	933.
942	SWITCH	08/31/19	200DB	7.00	MQ	17	919.				919.	333.		167.	500.
943	MERAKI LICENSE	12/31/19	200DB	7.00	MQ	17	4,280.				4,280.	1,332.		842.	2,174.

128111 04-01-21

(D) - Asset disposed

OTHER DEPRECIATION

OTHER I	DEPRECIATION						OTHEF							
Asset No.	Description	Date Acquired	Method	Life	C o n v	^{ine} Unadjusted ^{Io.} Cost Or Bas	s Bus % Excl	Section 179 Expense	* Reduction In Basis	Basis For Depreciation	Beginning Accumulated Depreciation	Current Sec 179 Expense	Current Year Deduction	Ending Accumulated Depreciation
944	PARKING LOT RE-SEAL	08/31/19	150DB	15.00	MQ1	7 36,449				36,449.	4,875.		3,157.	8,032.
945	ROADS - 2019	09/30/19	150DB	15.00	MQ1	7 54,584				54,584.	7,301.		4,728.	12,029.
946	MAIN GATE GENERATOR	06/30/19	200DB	7.00	MQ1	7 5,150				5,150.	2,128.		863.	2,991.
947	ADDITIONS TO SECURITY EQUIPMENT	06/30/19	200DB	7.00	MQ1	7 2,198				2,198.	909.		368.	1,277.
948	AED - PICKELBALL COURT	08/31/19	150DB	15.00	MQ1	7 3,046				3,046.	407.		264.	671.
949	TENNIS CARRYALL	06/30/19	200DB	7.00	MQ1	7 7,150				7,150.	2,955.		1,199.	4,154.
950	OUTDOOR TENNIS FURNITURE	07/31/19	200DB	7.00	MQ1	7 20,067				20,067.	7,269.		3,657.	10,926.
951	POOL UMBRELLAS	08/31/19	200DB	7.00	MQ1	7 2,375				2,375.	861.		433.	1,294.
952	BOCCE BALL COURTS 2019	10/31/19	150DB	15.00	MQ1	7 81,369				81,369.	9,052.		7,232.	16,284.
953	HURRICANE RELATED EXEPENSES	01/01/19	L			86,939				86,939.			0.	
954	WINE CELLAR COOLING UNIT	06/30/20	200DB	7.00	HY1	7 5,263				5,263.	752.		1,289.	2,041.
955	CLUBHOUSE HVAC	06/30/20	SL	39.00	MM1	7 7,552				7,552.	105.		194.	299.
956	CLUBHOUSE HVAC UNITS	09/30/20	SL	39.00	MM1	7 2,400				2,400.	18.		62.	80.
957	CLUBHOUSE WINDOW REPLACEMENT	10/31/20	SL	39.00	MM1	7 39,750				39,750.	212.		1,019.	1,231.
958	COVID-19 RESTROOM FIXTURES	12/31/20	SL	39.00	MM1	7 13,339				13,339.	14.		342.	356.
959	EMPLOYEE CAFETERIA	12/31/20	SL	39.00	MM1	7 26,632				26,632.	28.		683.	711.
960	HVAC STUDY	12/31/20	SL	39.00	MM1	7 6,700				6,700.	7.		172.	179.
961	UTILITY TRAILER	06/30/20	200DB	7.00	HY1	7 1,511				1,511.	216.		370.	586.

128111 04-01-21

(D) - Asset disposed

OTHER I	DEPRECIATION							OTHER	-	-	-	-	-	-	
Asset No.	Description	Date Acquired	Method	Life	C ∟ n r v	_ine No.	Unadjusted Cost Or Basis	Bus % Excl	Section 179 Expense	* Reduction In Basis	Basis For Depreciation	Beginning Accumulated Depreciation	Current Sec 179 Expense	Current Year Deduction	Ending Accumulated Depreciation
962	#16 RESTROOM	08/31/20	200DB	7.00	HY1	L7	11,299.				11,299.	1,614.		2,767.	4,381.
963	MASTER PLAN - 2020	12/31/20	SL	39.00	MM1	L7	18,968.				18,968.	20.		486.	506.
964	SIGNAGE	12/31/20	200DB	7.00	HY1	L7	738.				738.	106.		181.	287.
965	COMBI OVEN	05/31/20	200DB	7.00	HY1	L7	36,479.				36,479.	5,212.		8,933.	14,145.
966	ICE MACHINE	05/31/20	200DB	7.00	HY1	L7	10,991.				10,991.	1,570.		2,692.	4,262.
967	TAYLOR ICE CREAM MACHINE	07/31/20	200DB	7.00	HY1	L7	2,477.				2,477.	354.		607.	961.
968	OUTDOOR FURNITURE- CLUBHOUSE	08/31/20	200DB	7.00	HY1	L7	5,092.				5,092.	728.		1,247.	1,975.
969	ICE CREAM MACHINE	09/30/20	200DB	7.00	HY1	L7	3,230.				3,230.	462.		791.	1,253.
970	ARTWORK	09/30/20	200DB	7.00	HY1	L7	11,650.				11,650.	1,665.		2,853.	4,518.
971	BARSTOOLS FOR BOCCE COURT	12/31/20	200DB	7.00	HY1	L7	958.				958.	137.		235.	372.
972	CHRISTMAS DECORATIONS	12/31/20	200DB	7.00	HY1	L7	728.				728.	104.		178.	282.
973	DROP CURTAINS- BAG DROP	05/31/20	200DB	7.00	HY1	L7	5,304.				5,304.	758.		1,299.	2,057.
974	GOLF ICE CHESTS	05/31/20	200DB	7.00	HY1	L7	1,879.				1,879.	269.		460.	729.
975	BANK MOWER	05/31/20	200DB	7.00	HY1	L7	44,485.				44,485.	6,355.		10,894.	17,249.
976	GREENS GROOMER	05/31/20	200DB	7.00	HY1	L7	3,790.				3,790.	542.		928.	1,470.
977	REEL MOWER	05/31/20	200DB	7.00	HY1	L7	54,654.				54,654.	7,808.		13,385.	21,193.
978	REEL MOWER	05/31/20	200DB	7.00	HY1	L7	38,115.				38,115.	5,445.		9,334.	14,779.
979	CLUB CLEANERS	06/30/20	200DB	7.00	HY1	L7	2,088.				2,088.	299.		511.	810.

128111 04-01-21

(D) - Asset disposed

OTHER I	DEPRECIATION							OTHER							
Asset No.	Description	Date Acquired	Method	Life	C l n v	Line No.	Unadjusted Cost Or Basis	Bus % Excl	Section 179 Expense	* Reduction In Basis	Basis For Depreciation	Beginning Accumulated Depreciation	Current Sec 179 Expense	Current Year Deduction	Ending Accumulated Depreciation
980	TOP DRESSER	08/31/20	200DB	7.00	нү	17	10,561.				10,561.	1,509.		2,586.	4,095.
981	PUSH CARTS	12/31/20	200DB	7.00	HYI	17	2,005.				2,005.	287.		491.	778.
982	WORKMAN #1	12/31/20	200DB	5.00	HY	17	8,025.				8,025.	1,605.		2,568.	4,173.
983	WORKMAN #2	12/31/20	200DB	5.00	HY1	17	8,025.				8,025.	1,605.		2,568.	4,173.
984	WORKMAN #3	12/31/20	200DB	5.00	HYI	17	9,963.				9,963.	1,993.		3,188.	5,181.
985	WORKMAN #4	12/31/20	200DB	5.00	HYI	17	9,963.				9,963.	1,993.		3,188.	5,181.
986	DRAINAGE #4, 7, 12 AND 16	10/31/20	150DB	15.00	HY	17	56,730.				56,730.	2,837.		5,389.	8,226.
987	LAGOON ENGINEERING STUDY	05/31/20	SL	39.00	MM	17	91,193.				91,193.	1,461.		2,338.	3,799.
988	HATTERAS LIGHTS	06/30/20	200DB	7.00	HY	17	1,791.				1,791.	256.		439.	695.
989	DOCK ICE MACHINE	06/30/20	200DB	7.00	HYI	17	20,951.				20,951.	2,993.		5,131.	8,124.
990	DOCK WHEELS	12/31/20	150DB	15.00	HYI	17	1,214.				1,214.	61.		115.	176.
991	DOCK PILE EXTENSION	12/31/20	150DB	15.00	HYI	17	6,500.				6,500.	325.		618.	943.
992	DOCK PILE EXTENSION	12/31/20	150DB	15.00	HYI	17	5,079.				5,079.	254.		483.	737.
993	KAYAK LAUNCH WINDOWS 7 REPLACEMENT	12/31/20	150DB	15.00	HYI	17	10,729.				10,729.	537.		1,019.	1,556.
994	PROJECT 2020 POS ONLINE CREDIT CARD	05/31/20	200DB	3.00	HYI	17	29,725.				29,725.	9,909.		13,211.	23,120.
995	INTERFACE	05/31/20	200DB	5.00	HYI	17	2,440.				2,440.	488.		781.	1,269.
996	NEW PHONE SWITCH	06/30/20	200DB	5.00	HYI	17	9,150.				9,150.	1,830.		2,928.	4,758.
997	MARKETING LAPTOP	07/31/20	200DB	5.00	HY	17	1,986.				1,986.	397.		636.	1,033.

128111 04-01-21

(D) - Asset disposed

OTHER 1	DEPRECIATION						OTHER							
Asset No.	Description	Date Acquired	Method	Life	C o Line n No. v	Unadjusted Cost Or Basis	Bus % Excl	Section 179 Expense	* Reduction In Basis	Basis For Depreciation	Beginning Accumulated Depreciation	Current Sec 179 Expense	Current Year Deduction	Ending Accumulated Depreciation
998	CONFERENCE CALL LINE	08/31/20	200DB	7.00	HY17	2,367.				2,367.	338.		580.	918.
999	LAPTOP	08/31/20	200DB	5.00	HY17	1,075.				1,075.	215.		344.	559.
1000	2 DESKTOPS	09/30/20	200DB	5.00	HY17	2,201.				2,201.	440.		704.	1,144.
1001	TOUCHPADS	05/31/21	200DB	5.00	MQ191	3,433.				3,433.			858.	858.
1002	SECURITY PC	05/31/21	200DB	5.00	MQ191	1,052.				1,052.			263.	263.
1003	SPEED HUMPS	12/31/21	150DB	15.00	MQ191	5,108.				5,108.			64.	64.
1004	FARM	12/31/21	150DB	15.00	MQ191	37,004.				37,004.			463.	463.
1005	KITCHEN FREEZER	05/31/21	200DB	7.00	MQ190	2,249.				2,249.			402.	402.
1006	FREEZER	05/31/21	200DB	7.00	MQ190	3,955.				3,955.			706.	706.
1007	нот вох	05/31/21	200DB	7.00	MQ190	5,555.				5,555.			992.	992.
1008	PATIO UMBRELLAS	05/31/21	200DB	7.00	MQ190	2,247.				2,247.			401.	401.
1009	JFB TVS (2)	12/31/21	200DB	7.00	MQ190	681.				681.			24.	24.
1010	SNACK BAR ICE MACHINE	12/31/21	200DB	7.00	MQ190	7,376.				7,376.			263.	263.
1011	2021 LAGOON ENGINEERING STUDY COSTS	12/31/21	150DB	15.00	MQ191	61,324.				61,324.			767.	767.
1012	GATEHOUSE SWITCH	12/31/21	200DB	7.00	MQ190	2,160.				2,160.			77.	77.
1013	NEW MONITOR FOR SUSIE	12/31/21	200DB	7.00	MQ190	282.				282.			10.	10.
1014	GENERAL IT	12/31/21	200DB	7.00	MQ190	812.				812.			29.	29.
1015	TENNIS COURT RESURFACING	12/31/21	150DB	15.00	MQ191	27,000.				27,000.			338.	338.

128111 04-01-21

(D) - Asset disposed

OTHER DEPRECTATION

OTHER I	DEPRECIATION						OTHER							
Asset No.	Description	Date Acquired	Method	Life	C Lin o No v	 Unadjusted Cost Or Basis 	Bus % Excl	Section 179 Expense	* Reduction In Basis	Basis For Depreciation	Beginning Accumulated Depreciation	Current Sec 179 Expense	Current Year Deduction	Ending Accumulated Depreciation
	REPAIRED GARAGE DOORS AT													
1016	MAINTENANCE SHOP	05/31/21	SL	39.00	MM19	1 4,001.				4,001.			64.	64.
1017	CLUBHOUSE WINDOW REPLACEMENT	12/31/21	SL	39.00	MM19	I 4,650.				4,650.			5.	5.
1018	COMMUNITY SERVICES WORKMAN	05/31/21	150DB	15.00	MQ19	E 22,031.				22,031.			1,377.	1,377.
1019	CHLORINATOR	12/31/21	200DB	5.00	MQ19	B 6,715.				6,715.			336.	336.
1020	REACH-IN REFRIGERATOR	12/31/21	200DB	7.00	MQ19	2,834.				2,834.			101.	101.
1021	STEAMER	12/31/21	200DB	7.00	MQ19	c 722.				722.			26.	26.
1022	RADIOS	05/31/21	200DB	7.00	MQ19	c 2,578.				2,578.			461.	461.
1023	POLE BARN	05/31/21	200DB	7.00	MQ19	c 23,783.				23,783.			4,247.	4,247.
1024	GOLF SHOP DISPLAY LIGHTS	12/31/21	200DB	7.00	MQ19	c 386.				386.			14.	14.
1025	NEW BAG ROOM	12/31/21	200DB	7.00	MQ19	3,262.				3,262.			117.	117.
1026	TRACTOR	12/31/21	200DB	7.00	M Q19	c 17,770.				17,770.			635.	635.
1027	WEIR OUTFALL	12/31/21	150DB	15.00	MQ19	E 2,260.				2,260.			28.	28.
1028	DOCK CHAIRS	05/31/21	200DB	7.00	MQ19	3,728.				3,728.			666.	666.
1029	DOCK	12/31/21	200DB	7.00	MQ19	c 57,849.				57,849.			2,066.	2,066.
1030	PUSH CARTS	12/31/21	200DB	7.00	MQ19	c 5,191.				5,191.			185.	185.
1031	SURFACE TABLET	12/31/21	200DB	5.00	MQ19	E 2,093.				2,093.			105.	105.
1032	GOLF SHOP COMPUTERS	12/31/21	200DB	5.00	MQ19	B 2,725.				2,725.			136.	136.
1033	TIMEPILOT	12/31/21	200DB	7.00	MQ19	c 1,974.				1,974.			71.	71.

128111 04-01-21

(D) - Asset disposed

OTHER DEPRECIATION

OTHER I	DEPRECIATION						OTHER							
Asset No.	Description	Date Acquired	Method	Life	C o Line n No. v	Unadjusted Cost Or Basis	Bus % Excl	Section 179 Expense	* Reduction In Basis	Basis For Depreciation	Beginning Accumulated Depreciation	Current Sec 179 Expense	Current Year Deduction	Ending Accumulated Depreciation
1034	SECURITY PC	12/31/21	200DB	5.00	MQ191	1,052.				1,052.			53.	53.
1035	DOCKMASTER SURFACE TABLET	12/31/21	200DB	5.00	MQ191	1,533.				1,533.			77.	77.
1036	HARD DRIVE FOR NAS	12/31/21	200DB	5.00	MQ191	235.				235.			12.	12.
1037	TENNIS NETWORK ISSUE FIX	12/31/21	200DB	7.00	MQ190	430.				430.			15.	15.
1038	BOB PATTON PRINTER	12/31/21	200DB	5.00	MQ191	g 405.				405.			20.	20.
1039	ADOBE ACROBAT LICENSE	12/31/21	150DB	15.00	MQ191	962.				962.			12.	12.
1040	ADMIN BUILDING RENO	12/31/21	200DB	7.00	MQ190	28,053.				28,053.			1,002.	1,002.
1041	2021 MASTER PLAN	12/31/21	150DB	15.00	MQ191	74,252.				74,252.			928.	928.
1042	#3 BRIDGE	12/31/21	150DB	15.00	MQ191	51,474.				51,474.			643.	643.
1043	RANGE PICKER SLED	12/31/21	200DB	7.00	MQ190	4,380.				4,380.			156.	156.
1044	TEE MARKERS	05/31/21	200DB	7.00	MQ190	4,998.				4,998.			893.	893.
1045	CLUBHOUSE HVAC	12/31/21	SL	39.00	MM19 :	I 30,081.				30,081.			32.	32.
1046	POOL DECK RESURFACE/STAIN	12/31/21	150DB	15.00	MQ191	825.				825.			10.	10.
1047	WASHING MACHINE	12/31/21	200DB	7.00	MQ190	1,136.				1,136.			41.	41.
1048	CLUBHOUSE HVAC	12/31/21	SL	39.00	MM 19:	I 25,777.				25,777.			28.	28.
1049	ROADS	12/31/21	150DB	15.00	MQ191	,				677,820.			8,473.	8,473.
1050	SPEED SIGN	05/31/21		15.00						4,990.			312.	312.
	CAMERAS					14,184.				14,184.			709.	709.

128111 04-01-21

(D) - Asset disposed

OTHER I	DEPRECIATION							OTHER							
Asset No.	Description	Date Acquired	Method	Life	C o n v	Line No.	Unadjusted Cost Or Basis	Bus % Excl	Section 179 Expense	* Reduction In Basis	Basis For Depreciation	Beginning Accumulated Depreciation	Current Sec 179 Expense	Current Year Deduction	Ending Accumulated Depreciation
1052	TENNIS FURNITURE	05/31/21	200DB	7.00	MQ	190	23,227.				23,227.			4,148.	4,148.
1053	TENNIS LIGHTS	12/31/21	150DB	15.00	MQ	19E	153,286.				153,286.			1,916.	1,916.
1054	TENNIS COURT LIFTS	12/31/21	150DB	15.00	MQ	19E	27,615.				27,615.			345.	345.
1055	TENNIS WINDSCREENS	12/31/21	150DB	15.00	MQ:	19E	10,497.				10,497.			131.	131.
1056	TENNIS COURT ROLLER	12/31/21	150DB	15.00	MQ	19E	8,693.				8,693.			109.	109.
1057	(D)LAGOON ENGINEERING STUDY 2014	12/31/14	150DB	15.00	MQ:	17	21,019.				21,019.	10,003.		1,086.	11,089.
	* OTHER TOTAL OTHER						20462800.				20462800.	5,210,339.		891,919.	7,102,258.
	BUILDINGS														
27	CLUBHOUSE IMPROVMENTS	06/30/87	L				824,796.				824,796.			0.	
28	MAINTENANCE BUILDING	06/30/87	L				161,349.				161,349.			0.	
29	HALFWAY HOUSE	06/30/87	L				20,000.				20,000.			٥.	
30	PUMP HOUSE	06/30/87	L				4,000.				4,000.			0.	
31	POOL AND BUILDING	06/30/87	L				91,458.				91,458.			٥.	
32	PUMP HOUSE GOLF COURSE	06/30/87	L				4,000.				4,000.			0.	
33	ADMINISTRATION BUILDING	12/01/93	SL	39.00		16	193,090.				193,090.	134,092.		4,951.	139,043.
34	CLUBHOUSE RENOVATIONS	10/31/96	SL	39.00		16	533,241.				533,241.	331,046.		13,673.	344,719.
35	POOL IMPROVEMENTS	05/18/98	SL	39.00		16	32,658.				32,658.	18,869.		837.	19,706.
36	ATTIC IMPROVEMENTS	04/29/98	SL	39.00		16	11,759.				11,759.	6,857.		302.	7,159.

128111 04-01-21

(D) - Asset disposed

OTHER DEPRECTATION

OTHER I	DEPRECIATION						OTHE	2		-		-		
Asset No.	Description	Date Acquired	Method	Life	C o ⊾ n v	^{ne} Unadjus ^{lo.} Cost Or B	ed Bus asis % Excl	Section 179 Expense	* Reduction In Basis	Basis For Depreciation	Beginning Accumulated Depreciation	Current Sec 179 Expense	Current Year Deduction	Ending Accumulated Depreciation
38	TENNIS PRO-SHOP RENOVATION	11/30/01	SL	39.00	1	6 283,78	5.			283,785.	139,173.		7,277.	146,450.
39	GREENHOUSE	03/20/98	200DB	7.00	HY1	7 1,81	9.			1,819.	1,671.		0.	1,671.
42	GOLF SHOP DOORS	04/15/03	150DB	15.00	HY1	7 1,80	0.			1,800.	1,800.		٥.	1,800.
43	PANEL DRIVEWAY CEILINGS	04/15/03	150DB	15.00	HY1	7 7,24	9.			7,249.	7,249.		٥.	7,249.
49	PAINT EXTERIOR TRIM-ADMIN OFFICE	01/12/05	200DB	7.00	HY1	7 3,50	0.			3,500.	3,500.		٥.	3,500.
50	PAINT INTERIOR WALLS	03/28/05	200DB	7.00	HY1	7 6,49	5.			6,495.	6,495.		٥.	6,495.
51	SEATH PUMP ROOM WALLS	12/31/05	200DB	7.00	HY1	7 2,70	0.			2,700.	2,700.		٥.	2,700.
52	ICE MAKER	05/24/06	200DB	7.00	HY1	7 1,00	0.			1,000.	1,000.		٥.	1,000.
53	SIGNAGE	05/24/06	200DB	7.00	HY1	7 42	9.			429.	429.		٥.	429.
54	GOLF TEACHING FACILITY	06/30/06	SL	39.00	1	6 94,93	9.			94,939.	35,394.		2,434.	37,828.
55	EXPAND STORAGE IN GOLF SHOP	06/30/06	200DB	7.00	HY1	7 6,19	0.			6,190.	6,190.		٥.	6,190.
56	MAINTENANCE FACILITY	04/25/06	SL	39.00	1	6 429,48	0.			429,480.	161,968.		11,012.	172,980.
57	POOLHOUSE BATHROOM RENOVATION	07/31/06	SL	39.00	1	6 36,75	5.			36,755.	13,620.		942.	14,562.
59	SECURITY GATEHOUSE	12/31/06	SL	39.00	1	6 210,69	5.			210,695.	75,855.		5,402.	81,257.
60	GATEHOUSE LIGHTS	11/15/06	200DB	7.00	HY1	7 3,90	0.			3,900.	3,900.		٥.	3,900.
61	CONTRETE PATIO AT TENNIS CENTER	05/08/07	SL	39.00	1	6 7,50	0.			7,500.	2,616.		192.	2,808.
63	TENNIS STORAGE	03/17/07	SL	39.00	1	6 22,25	4.			22,254.	7,875.		571.	8,446.
67	REPLACE COMMUNITY SIGNAGE	01/31/08	200DB	7.00	HY1	7 3,21	1.			3,211.	3,211.		0.	3,211.

128111 04-01-21

(D) - Asset disposed

OTHER DEPRECTATION

OTHER I	DEPRECIATION							OTHER							
Asset No.	Description	Date Acquired	Method	Life	C o n v	Line No.	Unadjusted Cost Or Basis	Bus % Excl	Section 179 Expense	* Reduction In Basis	Basis For Depreciation	Beginning Accumulated Depreciation	Current Sec 179 Expense	Current Year Deduction	Ending Accumulated Depreciation
68	POOL HOUSE ROOF REPLACEMENT	06/18/08	SL	39.00		16	11,600.				11,600.	3,725.		297.	4,022.
69	NEW POOL RILTER SYSTEM 2008 ADDITION TO TENNIS PRO	03/12/08	150DB	15.00	нү	17	14,690.				14,690.	12,606.		834.	13,440.
70	SHOP	12/31/08	SL	39.00		16	123,439.				123,439.	38,112.		3,165.	41,277.
456	FENCES	02/27/09	150DB	15.00	НУ	17	30,425.				30,425.	24,137.		1,797.	25,934.
457	BUILDING	06/30/09	SL	39.00	ММ	17	1,995.				1,995.	589.		51.	640.
	* OTHER TOTAL BUILDINGS						3,182,201.				3,182,201.3	1,044,679.		53,737.	1,098,416.
	FURNITURE & FIXTURES														
114	PATIO FURNITURE	09/30/06	200DB	7.00	нү	17	13,000.				13,000.	13,000.		0.	13,000.
116	OFFICE FURNITURE * OTHER TOTAL FURNITURE &	12/18/06	200DB	7.00	нү	17	6,179.				6,179.	6,179.		0.	6,179.
	FIXTURES						19,179.				19,179.	19,179.		0.	19,179.
	MACHINERY & EQUIPMENT														
422	IRRIGATION SYSTEM	07/19/99	150DB	15.00	НУ	17	66,048.				66,048.	66,048.		0.	66,048.
423	GOLF IRRIGATION SYSTEM	11/30/01	SL	39.00		16	887,494.				887,494.	435,204.		22,756.	457,960.
425	TURBINE PUMP STATION	04/20/06	150DB	15.00	НҮ	17	74,769.				74,769.	72,591.		2,178.	74,769.
426	IRRIGATION	10/19/06	150DB	15.00	нү	17	25,450.				25,450.	24,669.		781.	25,450.
431	TENNIS STORAGE SHED	08/31/96	150DB	15.00	НХ	17	13,377.				13,377.	13,377.		0.	13,377.
432	RACQUET RE-STRINGER MACHINE	03/10/99	200DB	7.00	НҮ	17	1,179.				1,179.	1,095.		0.	1,095.
435	SERVICE ACE ALLOY	01/21/00	200DB	7.00	НУ	17	8,750.				8,750.	8,039.		0.	8,039.

128111 04-01-21

(D) - Asset disposed

OTHER DEPRECTATION

OTHER I	DEPRECIATION						OTHER							
Asset No.	Description	Date Acquired	Method	Life	C Lin o No v	e Unadjusted · Cost Or Basis	Bus % Excl	Section 179 Expense	* Reduction In Basis	Basis For Depreciation	Beginning Accumulated Depreciation	Current Sec 179 Expense	Current Year Deduction	Ending Accumulated Depreciation
436	(D)TENNIS FURNITURE	08/04/00	200DB	7.00	HY17	5,089.				5,089.	4,675.		0.	4,675.
437	TENNIS FURNITURE-24	07/10/02	200DB	7.00	HY17	2,766.				2,766.	2,766.		0.	2,766.
438	TENNIS FURNITURE- 6 TABLES	07/10/02	200DB	7.00	HY17	1,407.				1,407.	1,407.		0.	1,407.
442	TENNIS KIOCKS	06/10/04	200DB	7.00	HY17	17,467.				17,467.	17,467.		0.	17,467.
443	240 LINEAR FEET OF CHANNEL DRAIN	05/31/05	200DB	7.00	HY17	4,318.				4,318.	4,318.		٥.	4,318.
445	2-TON TRANE	02/23/06	200DB	7.00	HY17	30,595.				30,595.	30,595.		0.	30,595.
446	FENCING ON COURTS	02/28/06	150DB	15.00	HY17	3,797.				3,797.	3,741.		56.	3,797.
447	6 WINDS SCREENS	04/30/06	200DB	7.00	HY17	57,280.				57,280.	57,280.		0.	57,280.
448	(D)POOL DECK REPAIR	04/19/06	150DB	15.00	HY17	1,422.				1,422.	1,399.		23.	1,422.
450	(D)COURT PAC ROLLER '48	01/31/07	200DB	5.00	HY17	6,495.				6,495.	6,495.		٥.	6,495.
453	TROPITONE LOUNGE CHAIRS (20)	04/07/08	200DB	7.00	HY17	3,327.				3,327.	3,327.		0.	3,327.
455	POOL DECK REPAIR	04/19/06	150DB	15.00	HY17	5,750.				5,750.	5,582.		168.	5,750.
470	EAST COAST EQUIPMENT	04/30/09	150DB	7.00	HY17	26,750.				26,750.	26,750.		0.	26,750.
475	SHOWTURF	07/13/09	150DB	7.00	HY17	5,800.				5,800.	5,800.		0.	5,800.
484	TENNIS AND POOL EQUIPMENT	07/17/09	150DB	7.00	HY17	3,483.				3,483.	3,483.		٥.	3,483.
487	TENNIS EQUIPMENT * OTHER TOTAL MACHINERY &	03/31/09	150DB	7.00	HY17	22,057.				22,057.	22,057.		0.	22,057.
	EQUIPMENT					1,274,870.				1,274,870.	818,165.		25,962.	844,127.
	LAND													

128111 04-01-21

OTHER DEPRECTATION

OTHER I	DEPRECIATION							OTHER							
Asset No.	Description	Date Acquired	Method	Life	C o n v	Line No.	Unadjusted Cost Or Basis	Bus % Excl	Section 179 Expense	* Reduction In Basis	Basis For Depreciation	Beginning Accumulated Depreciation	Current Sec 179 Expense	Current Year Deduction	Ending Accumulated Depreciation
8	STORM DRAINAGE	06/30/87	L				174,000.				174,000.			٥.	
9	SIDEWALKS	06/30/87	L				5,000.				5,000.			0.	
10	RETAINING WALLS	06/30/87	L				70,000.				70,000.			0.	
11	LAND ALONG HIGHWAY 278	11/02/99	L				310,000.				310,000.			0.	
12	TENNIS COURTS	10/30/01	SL	39.00		16	91,488.				91,488.	45,063.		2,346.	47,409.
13	IRRIGATION SYSTEM TENNIS COURTS	07/18/02	150DB	15.00	НҮ	17	13,045.				13,045.	13,045.		0.	13,045.
14	GRADING-TENNIS COURTS	09/30/02	150DB	15.00	НУ	17	8,642.				8,642.	8,642.		0.	8,642.
15	BOOSTER WATERPUMP	07/19/02	150DB	15.00	НҮ	17	1,064.				1,064.	1,064.		0.	1,064.
16	NURSERY GREEN	07/30/03	150DB	15.00	НҮ	17	3,700.				3,700.	3,700.		٥.	3,700.
17	DEER FENCE	03/31/06	150DB	15.00	НҮ	17	1,500.				1,500.	1,457.		43.	1,500.
18	EMERGENCY ENTERANCE	04/30/06	150DB	15.00	НУ	17	4,720.				4,720.	4,582.		138.	4,720.
19	STORMWATER DRAINAGE	12/31/06	SL	25.00	НҮ	17	27,075.				27,075.	15,297.		1,083.	16,380.
20	NEW SURFACE ON COURTS #7 AND #8	01/31/07	150DB	15.00	НҮ	17	11,995.				11,995.	10,932.		709.	11,641.
21	70-IRRIGATION ADDITION	05/31/07	150DB	15.00	НУ	17	95,074.				95,074.	86,653.		5,614.	92,267.
23	TENNIS VIEWING AREA AT #7 AND #8	06/12/07	150DB	15.00	НҮ	17	7,615.				7,615.	6,941.		449.	7,390.
24	TENNIS COURT #9 AND #10	09/22/07	150DB	15.00	НУ	17	52,691.				52,691.	48,024.		3,111.	51,135.
25	STORMWATER DRAINAGE	09/26/07	150DB	15.00	НУ	17	6,118.				6,118.	5,576.		361.	5,937.
26	LIFT TENNIS COURTS #5 & 6	01/28/08	150DB	15.00	НҮ	17	17,500.				17,500.	15,019.		992.	16,011.

128111 04-01-21

(D) - Asset disposed

OTHER I	DEPRECIATION							OTHER							
Asset No.	Description	Date Acquired	Method	Life	C l n v	Line No.	Unadjusted Cost Or Basis	Bus % Excl	Section 179 Expense	* Reduction In Basis	Basis For Depreciation	Beginning Accumulated Depreciation	Current Sec 179 Expense	Current Year Deduction	Ending Accumulated Depreciation
189	LANDSCAPING	06/30/87	L				362,000.				362,000.			٥.	
190	FARM LAND	06/30/87	L				2,800.				2,800.			٥.	
191	FENCES	06/30/87	L				37,000.				37,000.			٥.	
192	TENNIS COURTS	06/30/87	L				130,000.				130,000.			٥.	
193	CURBS AND GUTTERS	06/30/87	L				24,000.				24,000.			٥.	
194	LIGHTING AND ELECTRICAL IMPROVEMENTS	06/30/87	L				60,000.				60,000.			٥.	
195	SIGNAGE	06/30/87	L				25,000.				25,000.			٥.	
755	(D)REFRIGERATED CHEF BASE	10/31/16	200DB	7.00	HYI	17	9,441.				9,441.	7,335.		421.	7,756.
	* OTHER TOTAL LAND						1,551,468.				1,551,468.	273,330.		15,267.	288,597.
	ROADS AND BRIDGES														
205	ROADS	06/30/87	L				1,428,570.				1,428,570.			٥.	
206	PARKING LOT IMPROVEMENTS	06/30/87	L				50,000.				50,000.			0.	
207	(D)BRIDGES	06/30/87	L				19,000.				19,000.			٥.	
208	PARKING LOT IMPROVEMENTS	06/30/94	150DB	15.00	ну	17	16,608.				16,608.	16,608.		0.	16,608.
209	PARKING LOT IMPROVEMENTS	01/24/97	150DB	15.00	HY	17	50,026.				50,026.	50,026.		٥.	50,026.
210	(D)ROAD IMPROVEMENTS	07/16/98	150DB	15.00	HYI	17	217,309.				217,309.	217,309.		0.	217,309.
211	(D)ROAD IMPROVEMENTS	11/17/99	150DB	15.00	ну	17	87,721.				87,721.	87,721.		Ο.	87,721.
212	PARKING LOT IMPROVEMENTS	01/23/01	150DB	15.00	HY	17	76,288.				76,288.	76,288.		٥.	76,288.

128111 04-01-21

(D) - Asset disposed

OTHER I	DEPRECIATION							OTHER							
Asset No.	Description	Date Acquired	Method	Life	C o n v	Line No.	Unadjusted Cost Or Basis	Bus % Excl	Section 179 Expense	* Reduction In Basis	Basis For Depreciation	Beginning Accumulated Depreciation	Current Sec 179 Expense	Current Year Deduction	Ending Accumulated Depreciation
213	PAVING SAND STORAGE AREA	08/30/01	150DB	15.00	ну	17	23,827.				23,827.	23,827.		0.	23,827.
214	LANDSCAPING	07/30/02	150DB	15.00	НҮ	17	2,044.				2,044.	2,044.		0.	2,044.
215	PARKING RENOVATIONS	08/12/02	150DB	15.00	НУ	17	53,452.				53,452.	53,452.		0.	53,452.
216	TENNIS PARKING LOT	02/14/03	200DB	5.00	НҮ	17	3,315.				3,315.	3,315.		0.	3,315.
217	(D)RESUFACING OF ROADS	09/10/03	150DB	15.00	НУ	17	99,985.				99,985.	99,985.		0.	99,985.
218	WALKWAY REPAIRS	06/18/03	150DB	15.00	НҮ	17	4,053.				4,053.	4,053.		0.	4,053.
219	TENNIS PARKING LOT LIGHTING	01/15/04	150DB	15.00	НУ	17	13,353.				13,353.	13,353.		0.	13,353.
220	DOCK PARKING PAD	08/11/04	150DB	15.00	НУ	17	12,000.				12,000.	12,000.		0.	12,000.
221	STREET RESURFACING	09/30/04	150DB	15.00	НУ	17	111,706.				111,706.	111,706.		0.	111,706.
222	TENNIS CART PATH RELOCATION	08/31/05	150DB	15.00	НУ	17	6,969.				6,969.	6,969.		0.	6,969.
223	LANDSCAPE UPGRADES	03/31/06	150DB	15.00	ну	17	38,904.				38,904.	37,807.		1,097.	38,904.
224	SEAL COAT, POOL PARKING	08/31/06	150DB	15.00	НУ	17	20,030.				20,030.	19,431.		599.	20,030.
225	FRONT ENTRANCE WIDEN EGRESS	04/30/07	150DB	15.00	ну	17	162,233.				162,233.	148,790.		8,962.	157,752.
226	FRONT GATE	04/30/07	150DB	15.00	НУ	17	11,614.				11,614.	10,586.		685.	11,271.
227	SEAL COAT ADMIN OFFICE	04/23/07	150DB	15.00	НУ	17	2,600.				2,600.	2,370.		153.	2,523.
228	CONCREATE SLAB	04/20/07	150DB	15.00	НҮ	17	12,410.				12,410.	11,311.		733.	12,044.
229	LONG COVE TURNBRIGDE DR LANDSCAPE UPGRADES	01/18/07	150DB	15.00	НУ	17	1,528.				1,528.	1,392.		91.	1,483.
230	HILTON HEAD SIGNAGE	02/28/07	150DB	15.00	НҮ	17	352.				352.	321.		21.	342.

128111 04-01-21

(D) - Asset disposed

OTHER I	DEPRECIATION						OTHER							
Asset No.	Description	Date Acquired	Method	Life	C on v	ne Unadjusted ^{o.} Cost Or Basis	Bus % Excl	Section 179 Expense	* Reduction In Basis	Basis For Depreciation	Beginning Accumulated Depreciation	Current Sec 179 Expense	Current Year Deduction	Ending Accumulated Depreciation
	* OTHER TOTAL - ROADS AND BRIDGES					2,525,897.				2,525,897.	.,010,664.		12,341.	1,023,005.
	COMMUNITY SERVICE ASSETS													
234	FUEL TANK	06/30/94	200DB	7.00	HY1'	7 7,310.				7,310.	7,310.		٥.	7,310.
235	HOOVER MAINTENANCE SHED	09/20/95	150DB	15.00	HY1'	16,197.				16,197.	16,197.		٥.	16,197.
236	2 SECTIONAL STEEL DOORS	01/24/96	200DB	7.00	HY1'	7 1,250.				1,250.	1,165.		٥.	1,165.
237	GROUNDS EQUIPMENT	03/22/96	200DB	7.00	HY1'	7 2,600.				2,600.	2,422.		0.	2,422.
241	CHARLESTON FORD TRACTOR	02/06/01	200DB	7.00	HY1'	16,536.				16,536.	15,192.		٥.	15,192.
245	2004 FORD RANGER TRUCK	01/02/04	200DB	5.00	HY1'	7 17,649.				17,649.	17,649.		٥.	17,649.
249	CARLTON MODEL 2012 CHIPPER AND STUMP GRINDER	03/17/05	200DB	5.00	HY1	37,707.				37,707.	37,707.		٥.	37,707.
255	CARGO TRAILER	09/08/05	200DB	5.00	HY1'	4,161.				4,161.	4,161.		0.	4,161.
258	2 TURF II 2007 E250 CARGO ECONOLINE	02/23/06	200DB	7.00	HY1	7 13,621.				13,621.	13,621.		٥.	13,621.
259	VAN	01/16/07	200DB	5.00	HY1'	24,047.				24,047.	24,047.		0.	24,047.
261	TURF II 11HP	02/08/07	200DB	5.00	HY1	7 7,623.				7,623.	7,623.		٥.	7,623.
262	ROTARY TILLER FOR THE TRACTOR	04/12/07	200DB	5.00	НУ1	3,531.				3,531.	3,531.		0.	3,531.
	* OTHER TOTAL - COMMUNITY SERVICE ASSETS					152,232.				152,232.	150,625.		٥.	150,625.
	LAGOON IMPROVEMENTS													
268	LAGOON IMPROVEMENTS	12/31/03	150DB	15.00	HY1	31,036.				31,036.	31,036.		٥.	31,036.
269	DRAINAGE IMPROVEMENTS	12/31/04	150DB	15.00	HY1	7 5,035.				5,035.	5,035.		٥.	5,035.

128111 04-01-21

(D) - Asset disposed

OTHER	DEPRECIATION	
-------	--------------	--

OTHER I	DEPRECIATION							OTHER						-	
Asset No.	Description	Date Acquired	Method	Life	C l n v	Line No.	Unadjusted Cost Or Basis	Bus % Excl	Section 179 Expense	* Reduction In Basis	Basis For Depreciation	Beginning Accumulated Depreciation	Current Sec 179 Expense	Current Year Deduction	Ending Accumulated Depreciation
270	LAGOON PUMP	12/30/04	150DB	15.00	ну	17	25,004.				25,004.	25,004.		٥.	25,004.
271	DRAINAGE IMPROVEMENTS	11/17/05	150DB	15.00	HYI	17	31,725.				31,725.	31,725.		0.	31,725.
272	AIR DUFUSSER SYSTEM	05/18/06	200DB	7.00	HY	17	7,126.				7,126.	7,126.		٥.	7,126.
273	LAGOON PIPING BETWEEN #8, #9	12/21/07	150DB	15.00	HY1	17	13,598.				13,598.	12,394.		803.	13,197.
274	ENGINEERING STUDY OF RESTORATION OF LAGOON	12/31/08	150DB	15.00	HY1	17	292,057.				292,057.	247,241.		17,926.	265,167.
500	LAGOON IMPROVEMENTS	12/23/09	150DB	15.00	HY1	17	58,311.				58,311.	46,259.		3,443.	49,702.
	* OTHER TOTAL - LAGOON IMPROVEMENTS						463,892.				463,892.	405,820.		22,172.	427,992.
	CLUBHOUSE EQUIPMENT														
279	CUSTOM PORTABLE BAR	06/30/04	200DB	7.00	HY1	17	6,294.				6,294.	6,294.		٥.	6,294.
289	SET SILVER CHAFER PANS	07/31/08	200DB	7.00	HYI	17	6,342.				6,342.	6,342.		0.	6,342.
464	(D)CLUBHOUSE EQUIPMENT	02/28/09	150DB	7.00	HY1	17	4,519.				4,519.	4,519.		٥.	4,519.
	* OTHER TOTAL - CLUBHOUSE EQUIPMENT						17,155.				17,155.	17,155.		٥.	17,155.
	GOLF COURSE IMPROVEMENTS														
292	GOLF COURSE IMPROVEMENTS	06/30/87	L				933,000.				933,000.			0.	
303	FERTILIZATION SYSTEM	12/31/94	150DB	15.00	HY1	17	6,000.				6,000.	6,000.		Ο.	6,000.
305	GOLF MAINTENANCE LOCKER	04/29/98	150DB	15.00	HYI	17	5,268.				5,268.	5,268.		0.	5,268.
309	GOLF COURSE IMPROVEMENTS	06/30/89	150DB	15.00	HY	17	16,537.				16,537.	14,957.		Ο.	14,957.
321	PRATICE FACILITY UPGRADES	09/15/04	150DB	15.00	HY	17	22,030.				22,030.	22,030.		0.	22,030.

128111 04-01-21

OTHER DEPRECIATION

OTHER I	R DEPRECIATION OTHER														
Asset No.	Description	Date Acquired	Method	Life	C o n ⊾ v	_ine No. (Unadjusted Cost Or Basis	Bus % Excl	Section 179 Expense	* Reduction In Basis	Basis For Depreciation	Beginning Accumulated Depreciation	Current Sec 179 Expense	Current Year Deduction	Ending Accumulated Depreciation
323	CABINETS FOR #16 RESTROOM	08/31/05	200DB	7.00	HY1	L7	1,030.				1,030.	1,030.		٥.	1,030.
324	GOLF COURSE BRIDGE HANDRAILS	05/18/06	150DB	15.00	НУ1	L7	11,500.				11,500.	11,165.		335.	11,500.
325	CROSSTIE CURBING - CART PATHS	07/31/06	150DB	15.00	HY1	L7	35,063.				35,063.	34,014.		1,049.	35,063.
326	RESTROOM RENOVATION	07/31/06	SL	39.00	1	L6	143,643.				143,643.	53,250.		3,683.	56,933.
331	REFURBISH #15 HALFWAY HOUSE	08/31/07	200DB	7.00	HY1	L7	7,800.				7,800.	7,800.		0.	7,800.
495	GOLF COURSE IRRIGATION SYSTEM	08/27/09	150DB	15.00	HY1	L7	10,216.				10,216.	8,104.		603.	8,707.
497	RENOVATION OF WASTE BUNKERS	09/18/09	SL	15.00	HY1	L7	94,986.				94,986.	72,818.		6,332.	79,150.
498	DOG PARK	12/09/09	150DB	15.00	HY1	L7	8,125.				8,125.	6,447.		479.	6,926.
	* OTHER TOTAL - GOLF COURSE IMPROVEMENTS					L,	295,198.				1,295,198.	242,883.		12,481.	255,364.
	GOLF AND OUTDOOR EQUIPMENT														
333	2 GRINDING MACHINES	02/28/95	200DB	7.00	HY1	L7	21,033.				21,033.	20,229.		0.	20,229.
334	6 BELVEDERE 5 BENCHES	02/26/97	200DB	7.00	НУ1	L7	2,694.				2,694.	2,475.		0.	2,475.
335	RYAN MATTAWAY & SOD CUTTER	05/31/99	200DB	5.00	HY1	L7	5,906.				5,906.	5,562.		0.	5,562.
337	DEREK WEAVER GOLF LIFT	01/17/01	200DB	7.00	HY1	L7	5,445.				5,445.	5,002.		0.	5,002.
338	JACOBSEN TRIKING	09/30/01	200DB	7.00	HY1	L7	6,000.				6,000.	5,512.		0.	5,512.
341	DITCH WITCH	01/30/91	200DB	7.00	НУ1	L7	8,200.				8,200.	8,200.		0.	8,200.
344	COMPRESSOR	06/30/03	200DB	5.00	HY1	L7	1,975.				1,975.	1,975.		٥.	1,975.
356	VERMEER ROOT	10/22/04	200DB	5.00	HY1	L7	9,000.				9,000.	9,000.		0.	9,000.

128111 04-01-21

(D) - Asset disposed

(

OTHER I	DEPRECIATION						OTHER							
Asset No.	Description	Date Acquired	Method	Life	C o Line n No. v	Unadjusted Cost Or Basis	Bus % Excl	Section 179 Expense	* Reduction In Basis	Basis For Depreciation	Beginning Accumulated Depreciation	Current Sec 179 Expense	Current Year Deduction	Ending Accumulated Depreciation
359	PLANETAIR TOW AREATOR	03/23/05	200DB	5.00	HY17	22,575.				22,575.	22,575.		٥.	22,575.
361	TORO TOPDRESSER 1800	04/08/05	200DB	5.00	HY17	4,903.				4,903.	4,903.		0.	4,903.
365	DUMP TRUCK	06/28/05	200DB	5.00	HY17	26,854.				26,854.	26,854.		٥.	26,854.
371	2 TORO VERTICAL MOWER ATTACHEMENTS	07/31/05	200DB	5.00	HY17	8,606.				8,606.	8,606.		0.	8,606.
375	8-TRAILERS	09/30/05	200DB	5.00	HY17	3,984.				3,984.	3,984.		0.	3,984.
376	PRO CORE 648	03/02/06	200DB	7.00	HY17	20,233.				20,233.	20,233.		0.	20,233.
379	14 RINOWOOD 10 GAL TRASH ENCLOSURES	06/30/06	200DB	7.00	HY17	3,628.				3,628.	3,628.		0.	3,628.
380	14 RINOWOOD 10 GAL TRASH ENCLOSURES	06/30/06	200DB	7.00	HY17	2,076.				2,076.	2,076.		٥.	2,076.
381	RINOWOOD TAIL DIVOT MIZ CONTAINER	06/30/06	200DB	7.00	HY17	1,037.				1,037.	1,037.		0.	1,037.
382	RINOWOOD TAIL DIVOT MIZ BOXES	11/12/06	200DB	7.00	HY17	1,891.				1,891.	1,891.		٥.	1,891.
383	RM 3100-D SIDEWINDER	10/26/06	200DB	7.00	HY17	5,250.				5,250.	5,250.		0.	5,250.
388	9-BALL WASHER ASSEMBLIES	01/31/07	200DB	5.00	НҮ17	3,509.				3,509.	3,509.		٥.	3,509.
389	2007 4X2 ZL CAB RANGER	01/16/07	200DB	5.00	HY17	16,876.				16,876.	16,876.		0.	16,876.
390	WATER COOLER ON PRACTICE RANGE	02/28/07	200DB	5.00	НҮ17	2,519.				2,519.	2,519.		٥.	2,519.
391	8 BAG STANDS FOR PRATICE RANGE AND 2 BENCHES	02/28/07	200DB	5.00	HY17	4,951.				4,951.	4,951.		Ο.	4,951.
393	1 TRU SURFACE VIBE V VIBRATOR	03/14/07	200DB	5.00	HY17	7,376.				7,376.	7,376.		0.	7,376.
396	TORO 648 AERIFIER	03/08/07	200DB	5.00	HY17	21,232.				21,232.	21,232.		0.	21,232.
397	1-500 GAL FLAT BOTTOM FERTIGATION TANK	05/31/07	200DB	5.00	HY17	700.				700.	700.		0.	700.

128111 04-01-21

(D) - Asset disposed

OTHER DEPRECTATION

OTHER DEPRECIATION OTHER														
Asset No.	Description	Date Acquired	Method	Life	C Lin o No v	e Unadjusted · Cost Or Basis	Bus % Excl	Section 179 Expense	* Reduction In Basis	Basis For Depreciation	Beginning Accumulated Depreciation	Current Sec 179 Expense	Current Year Deduction	Ending Accumulated Depreciation
	4WD TRACTOR W/FRONT END													
398	LOADER	09/14/07	200DB	5.00	HY17	16,377.				16,377.	16,377.		0.	16,377.
399	PICKER, 3 GANG SPLIT HI-RISE	10/26/07	200DB	5.00	HY17	1,776.				1,776.	1,776.		0.	1,776.
400	TRUTURF RS 48 ROLLER/SPIKER	05/05/08	200DB	5.00	HY17	14,710.				14,710.	14,710.		0.	14,710.
406	DAKOTA 410	07/01/08	200DB	5.00	HY17	10,651.				10,651.	10,651.		0.	10,651.
	* OTHER TOTAL - GOLF AND OUTDOOR EQUIPMENT					261,967.				261,967.	259,669.		0.	259,669.
	SECURITY AND GOLF CARTS													
421	GASESURE PASS SOFTWARE	12/31/08		36M	43	26,904.				26,904.	26,904.		0.	26,904.
478	SECURITY EQUIPMENT	02/05/09	150DB	7.00	HY17	1,745.				1,745.	1,745.		0.	1,745.
479	SECURITY EQUIPMENT	04/13/09	150DB	7.00	HY17	26,370.				26,370.	26,370.		٥.	26,370.
480	SECURITY EQUIPMENT	04/24/09	150DB	7.00	HY17	632.				632.	632.		0.	632.
481	SECURITY EQUIPMENT	04/30/09	150DB	7.00	HY17	1,122.				1,122.	1,122.		0.	1,122.
482	SECURITY EQUIPMENT	05/31/09	150DB	7.00	HY17	1,303.				1,303.	1,303.		0.	1,303.
483	SECURITY EQUIPMENT	06/01/09	150DB	7.00	HY17	6,146.				6,146.	6,146.		0.	6,146.
	* OTHER TOTAL - SECURITY AND GOLF CARTS					64,222.				64,222.	64,222.		0.	64,222.
501	DOCK	01/31/09	150DB	15.00	HY17	548.				548.	434.		33.	467.
502	DOCK IMPROVEMENT	01/06/09	150DB	15.00	HY17	191,533.				191,533.	151,950.		11,309.	163,259.
503	DOCK IMPROVEMENT	01/21/09	150DB	15.00	HY17	1,771.				1,771.	1,405.		105.	1,510.
504	DOCK IMPROVEMENT	01/26/09	150DB	15.00	HY17	162,845.				162,845.	129,191.		9,615.	138,806.

128111 04-01-21

(D) - Asset disposed

OTHER	DEPRECIATION	
-------	--------------	--

OTHER I	THER DEPRECIATION OTHER														
Asset No.	Description	Date Acquired	Method	Life	C o n v	Line No.	Unadjusted Cost Or Basis	Bus % Excl	Section 179 Expense	* Reduction In Basis	Basis For Depreciation	Beginning Accumulated Depreciation	Current Sec 179 Expense	Current Year Deduction	Ending Accumulated Depreciation
505	DOCK IMPROVEMENT	02/27/09	150DB	15.00	НУ	17	243,594.				243,594.	193,250.		14,384.	207,634.
506	DOCK IMPROVEMENT	03/31/09	150DB	15.00	нү	17	243,262.				243,262.	192,989.		14,364.	207,353.
507	DOCK IMPROVEMENT	04/20/09	150DB	15.00	НҮ	17	13,808.				13,808.	10,954.		815.	11,769.
508	DOCK IMPROVEMENT	06/30/09	150DB	15.00	НУ	17	800.				800.	634.		47.	681.
509	DOCK IMPROVEMENT	06/30/09	150DB	15.00	нү	17	1,860.				1,860.	1,477.		109.	1,586.
	* OTHER TOTAL - SECURITY AND GOLF CARTS						860,021.				860,021.	682,284.		50,781.	733,065.
	MARINA AND DOCKS														
72	SEWER LINE	02/05/93	200DB	7.00	НҮ	17	7,738.				7,738.	7,738.		٥.	7,738.
75	KAYAK STORAGE SHED	12/31/01	150DB	15.00	НУ	17	15,686.				15,686.	15,686.		٥.	15,686.
76	IRRIGATION SYSTEM DOCKS	12/31/01	150DB	15.00	НУ	17	17,000.				17,000.	17,000.		٥.	17,000.
81	DOCK RESTROOM	07/31/06	SL	39.00		16	192,097.				192,097.	71,222.		4,926.	76,148.
	* OTHER TOTAL - MARINA AND DOCKS						232,521.				232,521.	111,646.		4,926.	116,572.
	PLAYGROUND AND EQUIPMENT														
133	BASKETBALL COURT	06/07/93	150DB	15.00	нү	17	4,362.				4,362.	3,710.		٥.	3,710.
134	WATER COOLER	11/30/94	200DB	7.00	нү	17	1,533.				1,533.	1,533.		٥.	1,533.
135	PLAYGROUND EQUIPMENT	08/16/02	200DB	7.00	НУ	17	10,026.				10,026.	10,026.		٥.	10,026.
137	PERGOLAS AND SIGNAGE	04/30/06	150DB	15.00	НУ	17	10,075.				10,075.	9,782.		293.	10,075.
138	IRRIGATION SYSTEM	05/31/06	150DB	15.00	НҮ	17	3,600.				3,600.	3,495.		105.	3,600.

128111 04-01-21

(D) - Asset disposed

OTHER DEPRECTATION

OTHER I	DEPRECIATION							OTHER							
Asset No.	Description	Date Acquired	Method	Life	C o n v	Line No.	Unadjusted Cost Or Basis	Bus % Excl	Section 179 Expense	* Reduction In Basis	Basis For Depreciation	Beginning Accumulated Depreciation	Current Sec 179 Expense	Current Year Deduction	Ending Accumulated Depreciation
139	36-STOP SIGN POST	01/22/07	150DB	15.00	НҮ	17	597.				597.	544.		35.	579.
	* OTHER TOTAL - PLAYGROUND AND EQUIPMENT						30,193.				30,193.	29,090.		433.	29,523.
	COMMUNICATION SYSTEMS														
143	AUDIO/VISUAL EQUIPMENT CLUBHOUSE	11/19/03	200DB	5.00	НҮ	17	2,940.				2,940.	2,940.		0.	2,940.
496	TELEPHONE	01/30/09	150DB	7.00	НҮ	17	1,836.				1,836.	1,836.		Ο.	1,836.
	* OTHER TOTAL - COMMUNICATION SYSTEMS						4,776.				4,776.	4,776.		0.	4,776.
	OFFICE FURNISHINGS														
149	LIGHT FIXTURES	11/10/93	200DB	7.00	НУ	17	881.				881.	881.		0.	881.
150	OFFICE FURNITURE	10/31/02	200DB	7.00	ну	17	1,449.				1,449.	1,449.		0.	1,449.
151	JONAS SOFTWARE	10/22/02	200DB	5.00	НУ	17	52,629.				52,629.	48,809.		٥.	48,809.
153	COMPUTER EQUIPMENT	12/16/02	200DB	5.00	ну	17	1,558.				1,558.	1,437.		0.	1,437.
157	GROUP III ADMIN FURNITURE	05/22/03	200DB	7.00	НҮ	17	310.				310.	310.		٥.	310.
159	CONFERENCE ROOM FURNITURE	09/24/03	200DB	7.00	нү	17	9,890.				9,890.	9,890.		٥.	9,890.
160	GM OFFICE FURNITURE	01/18/04	200DB	7.00	НҮ	17	2,252.				2,252.	2,252.		٥.	2,252.
162	(D)JONAS PAP MODULE	03/01/04	200DB	5.00	НҮ	17	1,575.				1,575.	1,575.		٥.	1,575.
163	LANDSCAPE SOFTWARE AND PRINTER	06/30/04	200DB	5.00	НҮ	17	3,594.				3,594.	3,594.		0.	3,594.
168	VECTORPRO	05/31/06		60M		43	2,995.				2,995.	2,995.		0.	2,995.
	* OTHER TOTAL - OFFICE FURNISHINGS						77,133.				77,133.	73,192.		0.	73,192.

128111 04-01-21

(D) - Asset disposed

OTHER I	THER DEPRECIATION OTHER													
Asset No.	Description	Date Acquired	Method	Life	C Li o N v	ne Unadjusted ^{5.} Cost Or Basis	Bus % Excl	Section 179 Expense	* Reduction In Basis	Basis For Depreciation	Beginning Accumulated Depreciation	Current Sec 179 Expense	Current Year Deduction	Ending Accumulated Depreciation
	ROADS AND BRIDGES													
202	DESK & SHELVES	04/07/04	200DB	7.00	НУ1	2,138.				2,138.	2,138.		0.	2,138.
204	VARIOUS DISPLAY RACKS	06/30/08	200DB	7.00	НУ1	6,872.				6,872.	6,872.		٥.	6,872.
488	CART PATH REPAVING	07/17/09	150DB	15.00	HY1	1,520.				1,520.	1,207.		89.	1,296.
489	CART PATH REPAVING	07/28/09	150DB	15.00	HY1'	1,177.				1,177.	934.		69.	1,003.
490	CART PATH REPAVING	07/31/09	150DB	15.00	HY1'	2,116.				2,116.	1,680.		125.	1,805.
491	CART PATH PAVING	08/27/09	150DB	15.00	HY1'	6,216.				6,216.	4,931.		367.	5,298.
492	CART PATH PAVING	09/09/09	150DB	15.00	HY1'	4,202.				4,202.	3,332.		249.	3,581.
493	CART PATH PAVING	09/18/09	150DB	15.00	ну1	242,128.				242,128.	192,087.		14,297.	206,384.
494	CART PATH PAVING	10/22/09	150DB	15.00	ну1	4,300.				4,300.	3,413.		253.	3,666.
	* OTHER TOTAL - ROADS AND BRIDGES					270,669.				270,669.	216,594.		15,449.	232,043.
	* GRAND TOTAL OTHER DEPR & AMORT					32746394.				32746394.	11634312.		1,105,468.	12739780.
	CURRENT YEAR ACTIVITY													
	BEGINNING BALANCE					31275699.		0.	0.	31275699.	11634312.			12703418.
	ACQUISITIONS					1,470,695.		0.	0.	1,470,695.	0.			36,362.
	DISPOSITIONS/RETIRED					658,837.		0.	٥.	658,837.	526,599.			534,102.
	ENDING BALANCE					32087557.		0.	0.	32087557.	11107713.			12205678.

128111 04-01-21

Form	4797
Departm	ent of the Treasury
Internal F	Revenue Service

Sales of Business Property

(Also Involuntary Conversions and Recapture Amounts Under Sections 179 and 280F(b)(2))

Attach to your tax return.

► Go to www.irs.gov/Form4797 for instructions and the latest information.

OMB No. 1545-0184
0004
2021
Attachment
Sequence No. 27

Name(s) shown on return	Identifying numb	er
LONG COVE CLUB OWNER'S ASSOCIATION INC.	**_**	2304
1a Enter the gross proceeds from sales or exchanges reported to you for 2021 on Form(s) 1099-B or 1099-S (or substitute statement) that you are including on line 2, 10, or 20	1a	
b Enter the total amount of gain that you are including on lines 2, 10, and 24 due to the partial dispositions of MACRS assets	1b	
c Enter the total amount of loss that you are including on lines 2 and 10 due to the partial dispositions of MACRS assets	10	

Part I Sales or Exchanges of Property Used in a Trade or Business and Involuntary Conversions From Other Than Casualty or Theft - Most Property Held More Than 1 Year (see instructions)

2	(a) Description of property	(b) Date acquired (mo., day, yr.)	(C) Date sold (mo., day, yr.)	(d) Gross sales price	(e) Depreciation allowed or allowable since acquisition (f) Cost or other basis, plus improvements and expense of sale			(g) Gain or (loss) Subtract (f) from the sum of (d) and (e)
	STATEMENT 16				88,540.	213,27	75.	-124,735.
3	Gain, if any, from Form 4684, line 39 $_{\odot}$						3	
4	Section 1231 gain from installment sale	s from Form 6	6252, line 26 o	or 37			4	
5	Section 1231 gain or (loss) from like-kir	nd exchanges	from Form 88	24			5	
6	Gain, if any, from line 32, from other tha	6						
7	Combine lines 2 through 6. Enter the ga		7	-124,735.				
	Partnerships and S corporations. Repo line 10, or Form 1120-S, Schedule K, lin	0	()	0	rm 1065, Schedule K,			
	Individuals, partners, S corporation sh from line 7 on line 11 below and skip lin 1231 losses, or they were recaptured in the Schedule D filed with your return an							
8	Nonrecaptured net section 1231 losses	8						
9	Subtract line 8 from line 7. If zero or les line 9 is more than zero, enter the amou capital gain on the Schedule D filed with		9					

Part II Ordinary Gains and Losses (see instructions)

10	Ordinary gains and losses not included on lines 11 through 16 (include property held 1 year or less):		
11	Loss, if any, from line 7	11	(124,735.)
12	Gain, if any, from line 7 or amount from line 8, if applicable	12	
13	Gain, if any, from line 31	13	
14	Gain, if any, from line 31	14	
15	Ordinary gain from installment sales from Form 6252, line 25 or 36	15	
16	Ordinary gain or (loss) from like-kind exchanges from Form 8824	16	
17	Combine lines 10 through 16	17	-124,735.
18	For all except individual returns, enter the amount from line 17 on the appropriate line of your return and skip lines		
	a and b below. For individual returns, complete lines a and b below.		
а	If the loss on line 11 includes a loss from Form 4684, line 35, column (b)(ii), enter that part of the loss here. Enter the		
	loss from income-producing property on Schedule A (Form 1040), line 16. (Do not include any loss on property used		
	as an employee.) Identify as from "Form 4797, line 18a." See instructions	18a	
k	Redetermine the gain or (loss) on line 17 excluding the loss, if any, on line 18a. Enter here and on Schedule 1		
	(Form 1040), Part I, line 4	18b	

Form 4797 (2021)

Page **2**

Pa	ITT III Gain From Disposition of Property Under Sectio	ns 124	15, 1250, 1252, 1254, ar	nd 1255 (see instru	iction	s)			0			
							(b) Date	acquired	(c) Date sold			
19 (;	a) Description of section 1245, 1250, 1252, 1254, or 1255 g	oroper	tv:				(mo.,	day, yr.)	(mo., day, yr.)			
	CLUBHOUSE EQUIPMENT		-/-				02	2809	123121			
	2 WHEEL DRIVE KUBOTA TRACT	OR						1510	060421			
	JONAS PAP MODULE	011						0104				
	DELL OPTIPLEX							3114				
							12	2773	005021			
	These columns relate to the properties on		Property A	Property B		Property C		Dro	operty D			
	lines 19A through 19D.		Froperty A	Froperty D		Froperty C						
20	Gross sales price (Note: See line 1a before completing.)	20	4 510			1 57	7 5		1 (- 0			
21	Cost or other basis plus expense of sale	21	4,519.	20,59		1,5	/5.		1,659.			
22	Depreciation (or depletion) allowed or allowable	22	4,519.	20,59		1,5			1,659.			
23	Adjusted basis. Subtract line 22 from line 21	23	0.		0.		0.		0.			
					_				_			
24	Total gain. Subtract line 23 from line 20	24	0.		0.		0.		0.			
25	If section 1245 property:											
а	Depreciation allowed or allowable from line 22	25a	4,519.	20,59	98.	1,5	75.		1,659.			
b	Enter the smaller of line 24 or 25a	25b										
26	If section 1250 property: If straight line depreciation											
	was used, enter -O- on line 26g, except for a corporation											
	subject to section 291.											
-	Additional depreciation after 1975	26a										
	Applicable percentage multiplied by the smaller of	200										
D		001										
	line 24 or line 26a	26b										
С	Subtract line 26a from line 24. If residential rental											
	property or line 24 isn't more than line 26a, skip lines											
	26d and 26e	26c										
	Additional depreciation after 1969 and before 1976	26d										
	Enter the smaller of line 26c or 26d	26e										
f	Section 291 amount (corporations only)	26f										
g	Add lines 26b, 26e, and 26f	26g										
27	If section 1252 property: Skip this section if you didn't											
	dispose of farmland or if this form is being completed for											
	a partnership.											
а	Soil, water, and land clearing expenses	27a										
	Line 27a multiplied by applicable percentage	27b										
	Enter the smaller of line 24 or 27b	27c										
	If section 1254 property:	210										
	Intangible drilling and development costs, expenditures											
a	for development of mines and other natural deposits,											
		00-										
	mining exploration costs, and depletion	28a 28b										
	Enter the smaller of line 24 or 28a	280										
	If section 1255 property:											
а	Applicable percentage of payments excluded from											
	income under section 126	29a										
	Enter the smaller of line 24 or 29a	29b										
Sun	mary of Part III Gains. Complete property colur	nns A	through D through line 2	9b before going to l	ine 30).						
30	Total gains for all properties. Add property columns A thro	ough D	, line 24				30					
31	Add property columns A through D, lines 25b, 26g, 27c, 2	8b, an	d 29b. Enter here and on	line 13			31					
32												
		-		-			32					
Pa	irt IV Recapture Amounts Under Section	ons	179 and 280F(b)(2	2) When Busi	nes	s Use Drops	to 50)% or L	ess			
	(see instructions)			,								
								/L-)	Section			
						(a) Section 179			Section 0F(b)(2)			
~~	Contine 170 pupping deduction of descention allowed the	n n			00				·- //=/			
33	Section 179 expense deduction or depreciation allowable i				33							
34	Recomputed depreciation. See instructions				34							

35	Recapture amount. Subtract line 34 from line 33. See the instructions for where to report	
33		

35

Page 2

				,	,	(b) Date	acquired	(c) Date sold
10/	a) Description of section 1245, 1250, 1252, 1254, or 1255 g	oronerty.				1	day, yr.)	(mo., day, yr.)
	DELL OPTIPLEX 3020 (KRIS						3115	063021
	DELL OPTIPLEX 3020	U• /					3115	063021
	DELL OPTIPLEX 3020 (PRO	CUOD	1			_	3115	063021
	•		•				3015	063021
		<u> 06 61</u>	TIWARE				2012	003021
	These columns relate to the properties on		Drenerty A	Dranautr D	Droporte	<u> </u>	Dee	
	lines 19A through 19D.		Property A	Property B	Property	6	Pro	operty D
20	Gross sales price (Note: See line 1a before completing.)	20	600	<u> </u>		0.0		0 01 0
21	Cost or other basis plus expense of sale	21	689.	689		89.		2,212.
22	Depreciation (or depletion) allowed or allowable	22	689.	689		89.		2,212.
23	Adjusted basis. Subtract line 22 from line 21	23	0.	0	•	0.		0.
24	Total gain. Subtract line 23 from line 20	24	0.	0	•	0.		0.
25	If section 1245 property:							
а	Depreciation allowed or allowable from line 22	25a	689.	689	. 6	89.		2,212.
b	Enter the smaller of line 24 or 25a	25b						
26	If section 1250 property: If straight line depreciation							
	was used, enter -0- on line 26g, except for a corporation							
	subject to section 291.							
а	Additional depreciation after 1975	26a						
	Applicable percentage multiplied by the smaller of							
	line 24 or line 26a	26b						
с	Subtract line 26a from line 24. If residential rental							
-	property or line 24 isn't more than line 26a, skip lines							
	26d and 26e	26c						
d	Additional depreciation after 1969 and before 1976	26d						
	Enter the smaller of line 26c or 26d	26e						
	Section 291 amount (corporations only)	26f						
		26g						
		209						
21	If section 1252 property: Skip this section if you didn't							
	dispose of farmland or if this form is being completed for							
_	a partnership.	07-						
	Soil, water, and land clearing expenses	27a						
	Line 27a multiplied by applicable percentage	27b						
-	Enter the smaller of line 24 or 27b	27c						
	If section 1254 property:							
а	Intangible drilling and development costs, expenditures							
	for development of mines and other natural deposits,							
	mining exploration costs, and depletion	28a						
b	Enter the smaller of line 24 or 28a	28b						
29	If section 1255 property:							
а	Applicable percentage of payments excluded from							
	income under section 126	29a						
	Enter the smaller of line 24 or 29a	29b						
Sun	nmary of Part III Gains. Complete property colur	nns A thr	ough D through line 29	9b before going to line	30.			
30	Total gains for all properties. Add property columns A thro	ough D, lir	ne 24			30		
31	Add property columns A through D, lines 25b, 26g, 27c, 2	8b, and 2	9b. Enter here and on I	line 13		31		
32	Subtract line 31 from line 30. Enter the portion from casual	alty or the	ft on Form 4684, line 3	33. Enter the portion				
	from other than casualty or theft on Form 4797, line 6	<u></u>				32		
Pa	art IV Recapture Amounts Under Section	ons 17	9 and 280F(b)(2	?) When Busine	ess Use Drops	to 50)% or L	ess
	(see instructions)							
					(a) Sectio	n		Section
					179		28	0F(b)(2)
33	Section 179 expense deduction or depreciation allowable i	n prior ye	ars	3	3			

34 Recomputed depreciation. See instructions **35** Recapture amount. Subtract line 34 from line 33. See the instructions for where to report

34

35

Part III Gain From Disposition of Property Under Sections 1245, 1250, 1252, 1254, and 1255 (see instructions)

Pa	ge	2

art III Gain From Disposition of Property Under Sectio						1 · ·		(c) Date sol
(a) Description of section 1245, 1250, 1252, 1254, or 1255	propert	y:				L		(mo., day, y
A POOL DECK REPAIR								12312
B COURT PAC ROLLER '48								12312
C ROAD IMPROVEMENTS								12312
ROAD IMPROVEMENTS			[11:	1799	12312
These columns relate to the properties on lines 19A through 19D.		Property A	Property B		Property (b	Prop	erty D
Gross sales price (Note: See line 1a before completing.)	20							
Cost or other basis plus expense of sale	21	1,422.	6,495	5.	217,3	09.	8	7,721
Depreciation (or depletion) allowed or allowable	22	1,422.	6,495	5.	217,3	09.	8	7,721
Adjusted basis. Subtract line 22 from line 21	23	0.	0).		0.		(
,								
Total gain. Subtract line 23 from line 20	24	0.	0).		0.		
If section 1245 property:								
a Depreciation allowed or allowable from line 22	25a	1,422.	6,495	.	217,3	09.	8	7,721
b Enter the smaller of line 24 or 25a	25b							
If section 1250 property: If straight line depreciation								
was used, enter -0- on line 26g, except for a corporation								
subject to section 291.								
a Additional depreciation after 1975	26a							
b Applicable percentage multiplied by the smaller of								
line 24 or line 26a	26b							
c Subtract line 26a from line 24. If residential rental								
property or line 24 isn't more than line 26a, skip lines								
26d and 26e	26c							
d Additional depreciation after 1969 and before 1976	26d							
e Enter the smaller of line 26c or 26d	26e							
f Section 291 amount (corporations only)	26f							
g Add lines 26b, 26e, and 26f	26g							
If section 1252 property: Skip this section if you didn't	3							
dispose of farmland or if this form is being completed for								
a partnership.								
a Soil, water, and land clearing expenses	27a							
b Line 27a multiplied by applicable percentage	27b							
c Enter the smaller of line 24 or 27b	27c							
If section 1254 property:								
a Intangible drilling and development costs, expenditures								
for development of mines and other natural deposits,								
mining exploration costs, and depletion	28a							
b Enter the smaller of line 24 or 28a	28b			+				
If section 1255 property:	200							
a Applicable percentage of payments excluded from	T I							
income under section 126	29a							
	29a							
b Enter the smaller of line 24 or 29a mmary of Part III Gains. Complete property colur		brough D through line 0	 Oh hafara gaing ta ling	20				
	IIIIS A I			; 30.				
Total gains for all properties. Add property columns A thro	ough D,	line 24				30		
	06	100h Enter have and	line 10					
Add property columns A through D. Harr OCh. 00- 07 0						31		
Add property columns A through D, lines 25b, 26g, 27c, 2	utu or t	neπ on Form 4684, line 3	33. Enter the portion					
Subtract line 31 from line 30. Enter the portion from casua	ally of t	-						
Subtract line 31 from line 30. Enter the portion from casual from other than casualty or theft on Form 4797. line 6) Mhan Dusi-		o Drono	32	0/ 64 -	~~
Subtract line 31 from line 30. Enter the portion from casua from other than casualty or theft on Form 4797, line 6 Part IV Recapture Amounts Under Section			2) When Busine	ess Us	e Drops	to 50	% or Le	SS
Subtract line 31 from line 30. Enter the portion from casual from other than casualty or theft on Form 4797. line 6			2) When Busine	ess Us		to 50		
Subtract line 31 from line 30. Enter the portion from casua from other than casualty or theft on Form 4797, line 6 Part IV Recapture Amounts Under Section			2) When Busine	ess Us	e Drops (a) Section 179	to 50	(b) S	SS ection F(b)(2)

34	Recomputed deprecia	tion. See	e instructions	 	 	 	

<u>34</u> 35

10 (Nonovision of postion 1945, 1950, 1959, 1954, or 1955	oronort					e acquired day, yr.)	(c) Date sold (mo., day, yr.)
	a) Description of section 1245, 1250, 1252, 1254, or 1255 (RESUFACING OF ROADS	propert	y:				1003	123121
	RESURACING OF ROADS					- 09	1003	123121
<u> </u>						_		
<u> </u>								
	These columns relate to the properties on							
	lines 19A through 19D.		Property A	Property B	Propert	v C	Pro	operty D
20	Gross sales price (Note: See line 1a before completing.)	20	Tropolity A	Troporty D		<u>, </u>		
	Cost or other basis plus expense of sale	20	99,985.					
21	Depreciation (or depletion) allowed or allowable	21	99,985.					
22			0.		-	<u> </u>		
23	Adjusted basis. Subtract line 22 from line 21	23	0.					
~ ~	Tatal asia, Oshbarat lina 00 (sam lina 00		0.					
24	Total gain. Subtract line 23 from line 20	24	0.					
25	1 1 3		00 005					
	Depreciation allowed or allowable from line 22	25a	99,985.					
	Enter the smaller of line 24 or 25a	25b						
26	If section 1250 property: If straight line depreciation							
	was used, enter -0- on line 26g, except for a corporation							
	subject to section 291.							
	Additional depreciation after 1975	26a						
b	Applicable percentage multiplied by the smaller of							
	line 24 or line 26a	26b						
С	Subtract line 26a from line 24. If residential rental							
	property or line 24 isn't more than line 26a, skip lines							
	26d and 26e	26c						
d	Additional depreciation after 1969 and before 1976	26d						
е	Enter the smaller of line 26c or 26d	26e						
f	Section 291 amount (corporations only)	26f						
g	Add lines 26b, 26e, and 26f	26g						
27	If section 1252 property: Skip this section if you didn't							
	dispose of farmland or if this form is being completed for							
	a partnership.							
а	Soil, water, and land clearing expenses	27a						
	Line 27a multiplied by applicable percentage	27b						
	Enter the smaller of line 24 or 27b	27c						
	If section 1254 property:							
	Intangible drilling and development costs, expenditures							
	for development of mines and other natural deposits,							
	mining exploration costs, and depletion	28a						
b	Enter the smaller of line 24 or 28a	28b						
29	If section 1255 property:							
	Applicable percentage of payments excluded from	ΤI						
u	income under section 126	29a						
h	Enter the smaller of line 24 or 29a	29b						
	mary of Part III Gains. Complete property colur		hrough D through line 20	h hefore going to lin	e 30		1	
				before going to int	0.00.			
30	Total gains for all properties. Add property columns A thro	uuah D	line 24			30		
30	Total gains for an properties. Add property columns A unc	Jugii D,	IIIIC 24			30		
04	Add property columns A through D lines 25h 26g 27g 2	Oh one	100h Enter here and an	line 10		24		
31	Add property columns A through D, lines 25b, 26g, 27c, 2					. 31		
32	Subtract line 31 from line 30. Enter the portion from casua	alty of t	nent on Form 4684, line a	33. Enter the portion				
Do	rt IV Recapture Amounts Under Section	one 1	79 and 280E/h)/2) When Busin	aee Hea Drar	32 32 50 50	l No ar l	220
P a		0115	1 3 anu 2007(D)(2		292 026 DIO	13 10 31	J∕0 UI L	.699
	(see instructions)							• •
					(a) Sect 179	ion	(b) 29	Section 0F(b)(2)
				Г			20	
- 33	Section 179 expense deduction or depreciation allowable i	in prior	vears		33			

34 Recomputed depreciation. See instructions

35 Recapture amount. Subtract line 34 from line 33. See the instructions for where to report

34

35

120421 11-02-21

Credit for Employer Social Security and Medicare Taxes Paid on Certain Employee Tips

Attach to your tax return.

Go to www.irs.gov/Form8846 for the latest information.

Name(s) shown on return

LONG COVE CLUB OWNER'S ASSOCIATION INC.

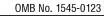
Note: Claim this credit only for employer social security and Medicare taxes paid by a food and beverage employer where tipping is customary for providing food or beverages. See the instructions for line 1.

1	Tips received by employees for services on which you paid or incurred employer social security and Medicare taxes during the tax year (see instructions)	1	10,130.
2	Tips not subject to the credit provisions (see instructions)	2	
3	Creditable tips. Subtract line 2 from line 1	3	10,130.
4	Multiply line 3 by 7.65% (0.0765). If you had any tipped employees whose wages (including tips) exceeded		
	\$142,800, see instructions and check here	4	775.
5	Credit for employer social security and Medicare taxes paid on certain employee tips from partnerships		
	and S corporations	5	
6	Add lines 4 and 5. Partnerships and S corporations, report this amount on Schedule K. All others, report this amount on		
	Form 3800, Part III, line 4f	6	775.
LHA	For Paperwork Reduction Act Notice, see instructions.		Form 8846 (2021)

Department of the Treasury Internal Revenue Service

38

Form



Attachment

Sequence No. 846

-2304

Identifying number

Supplemental Attachment to Schedule M-3

Attach to Schedule M-3 for Form 1065, 1120, 1120-L, 1120-PC, or 1120-S.
 Go to www.irs.gov/Form1120 for the latest information.

OMB No. 1545-0123

LONG COVE CLUB OWNER'S ASSOCIATION INC.

Name of subsidiary

Part I Cost of Goods Sold

	Cost of Goods Sold Items	(a) Expense per Income Statement	(b) Temporary Difference	(c) Permanent Difference	(d) Deduction per Tax Return
1	Amounts attributable to cost flow assumptions				
2	Amounts attributable to:				
a	Stock option expense				
b	Other equity-based compensation				
C	Meals and entertainment				
d	Parachute payments				
e	Compensation with section 162(m) limitation				
f	Pension and profit sharing				
	Other post-retirement benefits				
h	Deferred compensation				
	Reserved				
	Amortization				
	Depletion				
	Depreciation				
	Corporate-owned life insurance premiums				
	Other section 263A costs				
3	Inventory shrinkage accruals				
4	Excess inventory and obsolescence reserves				
5	Lower of cost or market write-downs				
6	Other items with differences (attach statement) SEE STATEMENT 18				
7	Other items with no differences	1,184,807.			1,184,807.
8	Total cost of goods sold. Add lines 1 through				
	7 in columns a, b, c, and d. Enter totals on the applicable Schedule M-3. See instructions	1,184,807.			1,184,807.
	apprivable optication in 0. Ope instructions				

LHA For Paperwork Reduction Act Notice, see instructions.

Employer identification number

-2304

Employer identification number

Form 8916-A
Form OJ IU-A
(Rev. November 2019)
Department of the Treasury Internal Revenue Service

Name of common parent

Form 8916-A (Rev. 11-2019) LONG COVE CLUB OWNER'S ASSOCIATION INC.

		(a)	(b)	(c) Permanent	(d)
	Interest Income Item	(a) Income (Loss) per Income Statement	(b) Temporary Difference	Permanent Difference	(d) Income (Loss) per Tax Return
	Tax-exempt interest income				
	Interest income from hybrid securities				
	Sale/lease interest income				
a	Intercompany interest income - From outside tax affiliated group				
b	Intercompany interest income - From tax affiliated group				
	Other interest income STMT 19	23,284.			23,284
	Total interest income. Add lines 1 through 5				
	in columns a, b, c, and d. Enter total on				
	the applicable Schedule M-3.				
	See instructions.	23,284.			23,284
Pa	art III Interest Expense	()			
	Interest Expense Item	(a) Expense per Income Statement	(b) Temporary Difference	(c) Permanent Difference	(d) Deduction per Tax Return
	Interest expense from hybrid securities				
	Lease/purchase interest expense				
a	Intercompany interest expense - Paid to outside tax affiliated group				
b	Intercompany interest expense - Paid to tax affiliated group				
	Other interest expense				
	Total interest expense. Add lines 1 through 4				
	in columns a, b, c, and d. Enter total on				
	the applicable Schedule M-3.				
	See instructions.				

Election Not to Claim the Additional First Year Depreciation Allowable Under IRC Sec. 168(k)

Long Cove Club Owner's Association Inc. 399 Long Cove Dr Hilton Head Island, SC 29928-6152

Employer Identification Number: **-***2304

For the Year Ending December 31, 2021

Long Cove Club Owner's Association Inc., hereby elects, pursuant to IRC Sec. 168(k)(7), not to claim the additional depreciation allowable under IRC Sec. 168(k) for the following qualifying property placed in service during the tax year ending December 31, 2021.

All property in the 3 year class. All property in the 5 year class. All property in the 7 year class. All property in the 15 year class.

See attached Form 4562.

Section 1.263(a)-1(f) De Minimis Safe Harbor Election

Long Cove Club Owner's Association Inc. 399 Long Cove Dr Hilton Head Island, SC 29928-6152

Employer Identification Number: **-***2304

For the Year Ending December 31, 2021

Long Cove Club Owner's Association Inc. is making the de minimis safe harbor election under Reg. Sec. 1.263(a)-1(f).

-2304

FORM 1120	INTEREST INCOME		STATEMENT 1
DESCRIPTION		US	OTHER
INTEREST INCOME SCBT INTEREST			3,643. 19,641.
TOTAL TO FORM 1120, LINE 5			23,284.
FORM 1120	OTHER INCOME		STATEMENT 2
DESCRIPTION			AMOUNT
MEMBERSHIP ASSESSMENTS ARCHITECHTURAL REVIEW BOARD COMMUNITY SERVICES OTHER INCOME TENNIS FEES GOLF ACTIVITIES			6,731,712. 74,150. 495,858. 32,361. 22,854. 803,427.
TOTAL TO FORM 1120, LINE 10			8,160,362.
FORM 1120	TAXES AND LICENSES		STATEMENT 3
DESCRIPTION			AMOUNT
REAL ESTATE TAXES			64,758.
TOTAL TO FORM 1120, LINE 17			64,758.

=

FORM 1120	OTHER DEDUCTIONS	STATEMENT 4

DESCRIPTION	AMOUNT
277 DEFERRED DEDUCTION	-1,625,643.
AMORTIZATION	527.
ARCHITECHURAL REVIEW BOARD	31,149.
BAD DEBT	-12,921.
CLUBHOUSE	411,481.
COMMUNITY SERVICE	914,331.
FOOD & BEVERAGE	165,242.
GENERAL & ADMINISTRATIVE	663,282.
GOLF	97,263.
GOLF COURSE MAINTENANCE	548,374.
INSURANCE	327,029.
INTEREST EXPENSE	37,297.
OPERATING LEASE	366,897.
SECURITY	40,823.
TENNIS	38,159.
TOTAL TO FORM 1120, LINE 26	2,003,290.

	DEDUCTION	STATEMENT 5		
TAX YEAR	LOSS SUSTAINED	LOSS PREVIOUSLY APPLIED	LOSS REMAINING	AVAILABLE THIS YEAR
12/31/01 12/31/02 12/31/03 12/31/04 12/31/05 12/31/06 12/31/07 12/31/08 12/31/09 12/31/10 12/31/10 12/31/11 12/31/12 12/31/13 12/31/14	30,924. 111,164. 20,199. 304,876. 454,564. 542,596. 567,662. 517,766. 4,185. 114,689. 118,332. 283,641. 151,907. 291,623.		30,924. 111,164. 20,199. 304,876. 454,564. 542,596. 567,662. 517,766. 4,185. 114,689. 118,332. 283,641. 151,907. 291,623.	30,924. 111,164. 20,199. 304,876. 454,564. 542,596. 567,662. 517,766. 4,185. 114,689. 118,332. 283,641. 151,907. 291,623.
12/31/15 12/31/16 12/31/17 12/31/18 12/31/19 12/31/20	282,828. 158,000. 13,032. 78,382. 41,713. 36,480. BLE THIS YEAR		282,828. 158,000. 13,032. 78,382. 41,713. 36,480. 4,124,563.	282,828. 158,000. 13,032. 78,382. 41,713. 36,480. 4,124,563.

304,225.208,000.

512,225.

SCHEDULE L	OTHER CURRENT ASSETS		STATEMENT 6
DESCRIPTION		BEGINNING OF TAX YEAR	END OF TAX YEAR
PREPAID EXPENSES RENOVATION ASSESSMENTS RECEI	VABLE	71,657. 132,661.	25,925. 0.
TOTAL TO SCHEDULE L, LINE 6		204,318.	25,925.
SCHEDULE L	OTHER ASSETS		STATEMENT 7
DESCRIPTION		BEGINNING OF TAX YEAR	END OF TAX YEAR
CONSTRUCTION IN PROGRESS RENOVATION ASSESSMENTS RECEI	VABLE	22,253.	239,689.
TOTAL TO SCHEDULE L, LINE 14		22,253.	239,689.
SCHEDULE L C	THER CURRENT LIABILIT	IES	STATEMENT 8
DESCRIPTION		BEGINNING OF TAX YEAR	END OF TAX YEAR

ACCRUEL	EXPENSES
ESCROW	DEPOSITS

TOTAL TO SCHEDULE L, LINE 18

237,752. 110,250.

348,002.

)0	
	0

0

CARRYOVER OF GENERAL BUSINESS CREDITS

STATEMENT 9

YEAR	TYPE OF CREDIT	ORIGINAL CREDIT	PREVIOUSLY APPLIED		AVAILABLE THIS YEAR
2014	EMPLOYER SOCIAL SECURITY - POST 2006	897.	0.	897.	897.
2015	EMPLOYER SOCIAL SECURITY - POST 2006	1,142.	-	1,142.	
2016	EMPLOYER SOCIAL SECURITY - POST 2006	703.		703.	703.
2017	EMPLOYER SOCIAL SECURITY - POST 2006	812.	0.	812.	812.
2018	EMPLOYER SOCIAL SECURITY - POST 2006	751.	0.	751.	751.
	EMPLOYER SOCIAL SECURITY - POST 2006	817.	0.	817.	817.
2020	EMPLOYER SOCIAL SECURITY - POST 2006	343.	0.	343.	343.
	TOTALS	5,465.	0.	5,465.	5,465.
	LESS TO FORM 4255, LINE 12				0.
	TOTAL				5,465.

SCHEDULE M-3 (OTHER INCO	OME (LOSS) ITH	EMS WITH DIFF	ERENCES	STATEMENT 10
DESCRIPTION		INCOME (LOSS) PER INCOME STATEMENT	TEMPORARY DIFFERENCE	PERMANENT DIFFERENCE	
GROSS RECEIPTS OR SA	ALES	2,146,638	. 1,566.	0	. 2,148,204.
TOTAL TO M-3, PART 1	II, LINE 2	2,146,638	1,566.	0	. 2,148,204.

SCHEDULE M-3	OTHER INCOME (LOSS) AND EXPENS ITEMS WITH NO DIFFERE	- ,	TATEMENT 11
DESCRIPTION		INCOME (LOSS) PER INCOME STATEMENT	INCOME (LOSS) PER TAX RETURN
	S) - SEE STATEMENT EDUCTION - SEE STATEMENT		8,160,362. -4,584,688.
TOTAL TO SCHEDULE	M-3, PART II, LINE 28	3,575,674.	3,575,674.

SCHEDULE M-3 O'	THER INCOME	(LOSS) IT	EMS WITH NC	DIFFERENCES	STATEMENT 1	.2
-----------------	-------------	-----------	-------------	-------------	-------------	----

DESCRIPTION	INCOME (LOSS) PER INCOME STATEMENT	INCOME (LOSS) PER TAX RETURN
ARCHITECHTURAL REVIEW BOARD COMMUNITY SERVICES	74,150. 495,858.	74,150. 495,858.
GOLF ACTIVITIES	803,427.	•
MEMBERSHIP ASSESSMENTS	6,731,712.	
OTHER INCOME	32,361.	32,361.
TENNIS FEES	22,854.	22,854.
TOTAL TO SCHEDULE M-3, PART II, LINE 28	8,160,362.	8,160,362.

SCHEDULE M-3	OTHER	EXPENSE	DEDUCTION	ITEMS	WITH	DIFFERENCES	STATEMENT 1	.3

DESCRIPTION	EXPENSE/ DEDUCTION PER INCOME STATEMENT	TEMPORARY DIFFERENCE	PERMANENT DIFFERENCE	EXPENSE/ DEDUCTION PER TAX RETURN
277 DEFERRED DEDUCTION BAD DEBT GOLF SALARIES AND WAGES	0. 0. 98,503. 4,765,297.	-1,625,643. -12,921.	0. -1,240.	-1,625,643. -12,921. 97,263. 4,764,522.
TOTAL TO M-3, PART III, LINE 38	3 4,863,800.	-1,638,564.	-2,015.	3,223,221.

SCHEDULE M-3

OTHER EXPENSE/DEDUCTION ITEMS WITH NO DIFFERENCES

STATEMENT 14

DESCRIPTION	EXPENSE/ DEDUCTION PER INCOME STATEMENT	EXPENSE/ DEDUCTION PER TAX RETURN
ARCHITECHURAL REVIEW BOARD	31,149.	31,149.
CLUBHOUSE	411,481.	411,481.
COMMUNITY SERVICE	914,331.	914,331.
EMPLOYEE BENEFIT PROGRAMS	975,866.	975,866.
FOOD & BEVERAGE	165,242.	165,242.
GENERAL & ADMINISTRATIVE	663,282.	663,282.
GOLF COURSE MAINTENANCE	548,374.	548,374.
INSURANCE	327,029.	327,029.
INTEREST EXPENSE	37,297.	37,297.
OPERATING LEASE	366,897.	366,897.
REAL ESTATE TAXES	64,758.	64,758.
SECURITY	40,823.	40,823.
TENNIS	38,159.	38,159.
TOTAL TO SCHEDULE M-3, PART II, LINE 28	4,584,688.	4,584,688.

FORM 4562, PART III NONRESI	DENTIAL REA	AL PROPERTY	S	TATEMENT 15
(A) DESCRIPTION OF PROPERTY	(B) MO/YR	(C) BASIS	(D) PERIOD	(G) DEDUCTION
REPAIRED GARAGE DOORS AT MAINTENANCE SHOP CLUBHOUSE WINDOW REPLACEMENT CLUBHOUSE HVAC CLUBHOUSE HVAC	/ 5 21 12/21 12/21 12/21 12/21	4,001. 4,650. 30,081. 25,777.	39.0 YRS 39.0 YRS	64. 5. 32. 28.
TOTAL TO FORM 4562, PART III, LIN	E 19I	64,509.		129.

FORM 4797 SALES OF PROPERTY USED IN A TRADE OR BUSINESS STATEMENT 16	FORM 4797	SALES OF	PROPERTY	USED	IN A	TRADE	OR BUSINESS	STATEMENT 10
--	-----------	----------	----------	------	------	-------	-------------	--------------

DESCRIPTION OF PROPERTY	DATE ACQUIRED	DATE SOLD	SALES PRICE	DEPR ALLOWED	COST OR BASIS	GAIN OR LOSS
POOL CHLORINATOR	06/30/18	12/31/21		5,114.	6,644.	-1,530.
REFRIGERATED CHEF BASE	10/31/16	12/31/21		7,756.	9,441.	-1,685.
SNACK SHOP ICE MACHINE	04/30/17	12/31/21		4,354.	5,594.	-1,240.
WASHING MACHINES -	06/30/17	12/31/21				
CLUBHOUSE				754.	969.	-215.
GOLF RANGE EQUIPMENT	10/31/15	12/31/21		3,453.	7,369.	-3,916.
BRIDGES	06/30/87	12/31/21				-19,000.
TENNIS FURNITURE	08/04/00	12/31/21		4,675.		
TENNIS COURTS	01/27/12	12/31/21				
REVITALIZATION				17,703.	25,655.	-7,952.
TENNIS COURT RESURFACING	05/31/14	12/31/21		·		·
2014				11,143.	20,000.	-8,857.
LAGOON ENGINEERING STUDY	09/30/15	12/31/21		11,728.	25,029.	-13,301.
LAGOON ENGINEERING STUDY	12/31/16	12/31/21				·
2016				6,607.	16,198.	-9,591.
LAGOON ENGINEERING STUDY	10/31/18	12/31/21				·
2018				4,164.	51,268.	-47,104.
LAGOON ENGINEERING STUDY	12/31/14	12/31/21				·
2014				11,089.	21,019.	-9,930.
TOTALS TO FORM 4797, LIN	Ξ 2			88,540.	213,275.	-124735.

= =

= =

= =

FORM	4797			SECTI	ON I	1231	LOSSE	S FROM	PRIOR	YEARS	STATEMENT 17
						LOS	S SUS'	FAINED		LOSS PREVIOUSLY RECAPTURED	LOSS REMAINING
			YEAR YEAR				44	14,633			 444,633
			YEAR	-				28,694			28,694
			YEAR YEAR					24,552 L3,551			24,552 13,551
TOTA	AL REM	IAINI	NG SI	ECTION	123	l LOS	SES FI	ROM PR	IOR YE	ARS	511,430

FORM 8916-A	OTHER ITEMS WITH	NO DIFFERENC	ES ST	TATEMENT 18
DESCRIPTION			PER INCOME STATEMENT	PER TAX RETURN
BEGINNING INVENTORY ENDING INVENTORY PURCHASES			171,250. -172,573. 1,186,130.	-172,573.
TOTAL TO LINE 7			1,184,807.	1,184,807.
FORM 8916-A	OTHER INTERE	ST INCOME	SI	FATEMENT 19
DESCRIPTION	PER INCOME STATEMENT	TEMPORARY DIFFERENCE	PERMANENT DIFFERENCE	PER TAX RETURN
INTEREST INCOME SCBT INTEREST	3,643. 19,641.		0. 0.	3,643. 19,641.
TOTAL TO PART II, LINE 5	23,284.	0.	0.	23,284.

Electronic Filing PDF Attachment

Long Cove Club Owners Assoc. December 31, 2021 Section 277 tax accrual

This column should tie to the

	_		Club activities		Total Club	Total Book		
ccount		Member	Non Member	%	Book Income	Income	M-1s	Taxable Incom
EMBERSHIP ASSESSMENTS	401.01.04.01	6,731,712			6,731,712	6,731,712		6,731,71
OOD & BEVERAGE DLF ACTIVITIES	401.01.02.02, 401.01.02.03 401.01.03	1,536,512 779,792	- 23,635	0.00% 2.94%	1,536,512 803,427	1,536,512 803,427		1,536,51 803,42
DLF MERCHANDISE	401.01.03	599,507	23,035	2.9470	599,507	599,507	1,566	601,07
INNIS	401.01.24	33,473			33,473	33,473	,	33,4
RCHITECHTURAL REVIEW BOARD	401.01.32 401.01.31	74,150	495,858	100.00%	74,150 495,858	74,150 495,858		74,1
THER INCOME	401.01.31 F/S, p 3	- 32,361	495,656	100.00 %	495,858 32,361	495,858 32,361		495,8
RDINARY INTEREST INCOME		19,641		0.00%	19,641	19,641		19,6
ARIUS RUCKER EVENT 99 INTEREST INCOME	401.01.04.08	-	3,643		- 3,643	3,643		3,6
URRICANE MATTHEW SPECIAL ASSESSMENTS		-			-	-	· ·	
AIN/(LOSS) ON DISPOSAL	F/S, p 4	(70,202)	-		(70,202)	(70,202)	(54,533)	(124,7
Income	-	9,736,946	523,136	5.10%	10,260,082	10,260,082	(52,967)	10,207,1
DS: Food and Bev COS	502.07.02, 502.07.03	(743,246)	-	0.00%	(743,246)	(743,246)		(743,2
Golf COS	502.14	(433,082)	-	0.00%	(433,082)	(433,082)		(433,0
Tennis COS	502.15	(8,479)	-	0.00%	(8,479)	(8,479)		(8,4
Total COS	-	(1,184,807)		0.00%	(1,184,807)	(1,184,807)	-	(1,184,8
ross Profit	-	8,552,139	523,136	5.76%	9,075,275	9,075,275	(52,967)	9,022,3
ood and beverage - S&W, CC ood and beverage - other ex	601.01.01 601.01.03	(1,600,379) (165,242)	-	0.00% 0.00%	(1,600,379) (165,242)	(1,600,379) (165,242)	775	(1,599,60 (165,24
olf Operations - S&W, CC	601.03.01	(718,249)	(38,589)	5.10%	(756,838)	(756,838)		(756,83
olf Operations - other expe	601.03.05	(93,481)	(5,022)	5.10%	(98,503)	(98,503)	1,240	(97,26
ubhouse - S&W	601.14.01	- (179,106)	(9,623)	5.10%	(188,729)	(188,729)		(188,7
lubhouse- Other lubhouse - Equipment Rental	601.14.03 622.01	(390,501)	(20,980)	5.10% 5.10%	(411,481)	(411,481)		(411,4
ecurity - S&W	601.08.01	(329,776)	(164,864)	33.33%	(494,640)	(494,640)		(494,6
ecurity - other	601.08.03	(27,217)	(13,606)	33.33%	(40,823)	(40,823)		(40,8
ennis - S&W ennis - Other	601.04.01 601.04.03	(283,237) (38,159)		0.00% 0.00%	(283,237) (38,159)	(283,237) (38,159)		(283,2 (38,1
ommunity Services - S&W ommunity Services - Other	601.06.01 601.06.03	(339,650) (914,331)		0.00% 0.00%	(339,650) (914,331)	(339,650) (914,331)		(339,65 (914,33
olf Course Maintenance - S&W olf Course Maintenance - Ot	601.15.01 601.15.03	(1,149,010) (546,858)	(3,186) (1,516)	0.28% 0.28%	(1,152,196) (548,374)	(1,152,196) (548,374)		(1,152,19 (548,37
rchitechure Review - S&W, CC	F/S, p 13		· ·	0.00%				
rchitechure Review - Other	601.18.03	(31,149)	-	0.00%	(31,149)	(31,149) -		(31,14
alaries - G&A	601.13.01	(878,305)	(47,189)	5.10%	(925,494)	(925,494)	-	(925,4
her - G&A perating Leases	601.13.03 F/S, p 5	(629,463) (366,897)	(33,819)	5.10% 0.00%	(663,282) (366,897)	(663,282) (366,897)		(663,2 (366,8
ad Debt epreciation and Amortization	F/S, p 4	(1,459,764)	(78,429)	5.10%	(1,538,193)	- (1,538,193)	12,921 433,252	12,9 (1,104,9
nortization			-		-		(527)	(5
surance E Taxes - G&A	730.19	(310,355) (61,456)	(16,674) (3,302)	5.10% 5.10%	(327,029) (64,758)	(327,029) (64,758)		(327,0 (64,7
terest Expense	730.13 F/S, p 13	(5,034)	(3,302) (270)	5.10%	(5,304)	(5,304)	-	(5,3
terest Expense	F/S, p 5	(31,993)	-		(31,993)	(31,993)		(31,9
arius Rucker Event	730.22	-	-	0.00%	-	-		
urriance Related Expenses tate Taxes		-			-	-	-	
Sec 277 Deferral (Utilization)							1,625,643	1,625,6
ook Income (Loss)	-	(1,997,472)	86,066		(1,911,406)	(1,911,406)	2,020,337	108,9
<u>-1s:</u> State Income Tax								
Hurricane Matthew Capital Assessments		-	-		-	-		
Capitalized Hurricane Expenses		-	-		-	-		
Deferred Compensation		-	80	5 400/	4 500	4 500		
Gift Certificates Gain/(Loss) on Disposal		1,486 (54,533)	80	5.10%	1,566 (54,533.00)	1,566 (54,533)		
Depreciation		411,162	22,090	5.10%	433,252	433,252		
Amortization		(500)	(27)	5.10%	(527)	(527)		
Bad Debt Renovation Assessments		12,262	659	5.10%	12,921	12,921		
FICA Tip Credit		- 775	-	-	775	775		
Fuels Tax Credit Capital Funds used for operations		1,177	63	5.10%	1,240	1,240		
Taxable Income		- (1,625,643)	- 108,931		(1,516,712)	(1,516,712)		
		(1,020,043)	100,931		(1,010,/12)	(1,510,712)		
on-Member Loss offset to Member Income		-	-		-	-		
7 deferred deduction generated (utilized)		1,625,643			1,625,643	1,625,643		

NOL CARRYOVER GENERATED (UTILIZED)		08,931)	(108,931)	(108,931)	
TAXABLE INCOME	-	-	(0)	(0) V	wp 7501.1

Long Cove Club Owners Assoc. December 31, 2021 Section 277 Carryforward

wp 7501.8

Sec. 277 Carryforward -- Note -- Carryforwards do not expire

Year Ending	Amount Generated	Amount Utilized	Carryforward
4000	140,000	0	1 40 000
1999	149,000	0	149,000
2000	187,829	0	187,829
2001	452,677	0	452,677
2002	35,157	0	35,157
2003	293,311	0	293,311
2004	219,246	0	219,246
2005	184,893	0	184,893
2006	452,266	0	452,266
2007	124,387	0	124,387
2008	179,196	0	179,196
2009	1,110,103	0	1,110,103
2010	690,801	0	690,801
2011	651,027	0	651,027
2012	555,546	0	555,546
2013	2,177,402	0	2,177,402
2014	1,176,004		1,176,004
2015	984,642		984,642
2016	1,126,341		1,126,341
2017	1,119,884		1,119,884
2018	1,537,474		1,537,474
2019	1,374,197		1,374,197
2020	1,928,612		1,928,612
2021	1,625,643		1,625,643
	.,		.,0_0,0.0
	18,335,638		18,335,638

18,335,638

18,335,638

Y Available 12/31/2021

18,335,638

2021 TAX RETURN FILING INSTRUCTIONS

SOUTH CAROLINA FORM SC1120

FOR THE YEAR ENDING

December 31, 2021

Prepared For:

Long Cove Club Owner's Association Inc. 399 Long Cove Dr Hilton Head Island, SC 29928-6152

Prepared By:

RSM US LLP 1555 Palm Beach Lakes Blvd., Suite 700 West Palm Beach, FL 33401

To Be Signed and Dated By:

The appropriate corporate officer(s).

Amount of Tax:

Total tax	\$ 25
Less: payments and credits	\$ 25
Plus: other amount	\$ 0
Plus: interest and penalties	\$ 0
No payment required	\$

Overpayment:

Not applicable

Make Check Payable to:

Not applicable

Mail Tax Return and Check (if applicable) to:

This return has qualified for electronic filing. After you have reviewed your return for accuracy, please sign, date and return Form SC8453C to our office. We will then transmit your return to the SCDOR. Do not mail a copy of the return.

Return Must be Mailed On or Before:

Return Form SC8453C to us by October 17, 2022.

Special Instructions:

ŀ	0	ŀ	9

STATE OF SOUTH CAROLINA DEPARTMENT OF REVENUE CORPORATE INCOME TAX DECLARATION FOR ELECTRONIC FILING

SC84530

(Rev. 8/3/21) 3415

aor.	.sc.gov				
	Name of corporation LONG COVE CLUB OW	NER'S ASSOCIATION 1	INC.	FEIN **-***2304	1
Print or type	Mailing address (number and stre 399 LONG COVE DR	et, PO Box)		Phone number	
	City	State	ZIP	Tax Year	
	HILTON HEA	SC	29928	2021	
	[20			
Part I	Information from your	Corporation Income Tax Ret	turn		
1. Federal	taxable income from X SC112	20 (line 1) or SC1120S (line	ə 1)	1	00
2. Tax (SC	1120, line 7 or SC1120S, line 10)				00
		1120, line 15 or SC1120S, line 14)			00
Part II	Bank information for R				
4. Routing	number (RTN)		9 digits. The first two numbe t be 01 through 12 or 21 thro		
5. Bank ad	ccount number (BAN)		-17 digits		
Type of	account: Checking	Savings			
For balance	e due:				
7. Paymer	nt Withdrawal Date	Payment With	drawal Amount \$		
Part III	Declaration of Taxpaye	r/Corporation Officer			
8.	a. I consent for my refund to be di	rectly deposited as designated in Pa	rt II. I declare that the informa	tion on line 1 through line 3	3 is correct.
	b Lauthorizo the South Carolina F	Constraint of Poyonus (SCDOP) and	tite designated agents to initi	ato an ACH Dobit request t	o my book

b. I authorize the South Carolina Department of Revenue (SCDOR) and its designated agents to initiate an ACH Debit request to my bank account, provided in Part II, for payment of the South Carolina taxes I owe. I authorize my bank to debit my account for the requested funds and consent to the sharing of financial information between institutions for the purpose of resolving issues related to my payment.

If the SCDOR does not receive full and timely payment of the tax liability, I understand that I am responsible for the balance due, including all penalties and interest.

I declare that I am an officer of the corporation listed above. I have compared the information on the corporate return with the information I provided to my ERO. To the best of my knowledge, this return and all attachments are true, correct, and complete. I consent to allow my ERO to send my return to the IRS and the IRS to send my return to the SCDOR.

Sign	Signature	Date
Here	Title CFO	Check here if the SCDOR may discuss the return with the preparer shown below.

Part IV Declaration of Electronic Return Originator (ERO) and Paid Preparer

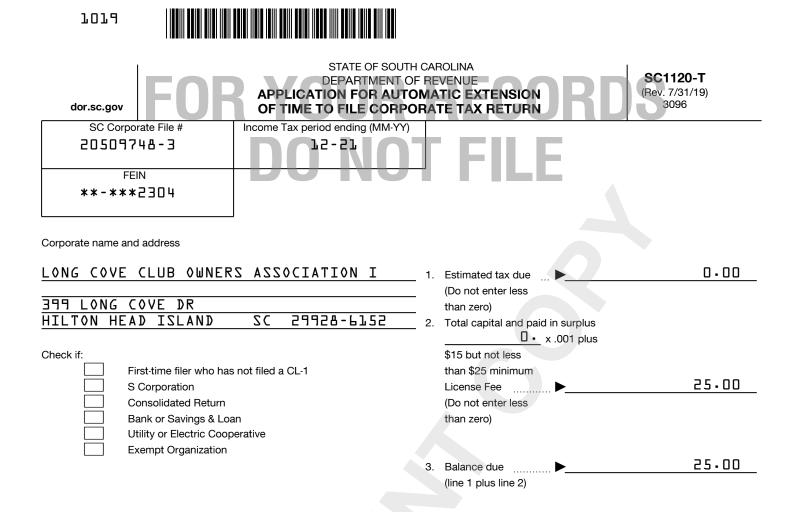
I declare that I have reviewed the above corporation's return and to the best of my knowledge and belief, the information on this South Carolina Corporate Income Tax Return is true, correct, and complete.

I obtained the corporate officer's signature on the SC8453C before submitting the Corporate Income Tax return to the SCDOR. I provided the taxpayer with a copy of all forms and information to be filed with the IRS and the SCDOR, and have followed all requirements specified by the IRS and the SCDOR. If I am the preparer, I declare that I have examined the above taxpayer's return and accompanying schedules and statements, and to the best of my knowledge, they are true and complete. This declaration is based on all information of which I have knowledge.

ERO's Use	ERO signature RSM US LLP					Date	Check if also paid preparer		Check if self employ		PT	ĨN
• •	Firm name (or yours if self-employed),	RSM (JS LLE	þ					FEIN	**_*	**4325	
Cimy	and address, ZIP	1555	PALM	BEACH	LAKES	BLVD	SUITE	W	Phone	561-'	712-4808	3

Paid Preparer's	Preparer signature						Date	Chec if sel employ	f	PTIN P01877773	
Use		RSM (JS LLE	2				FEIN	4207	14325	
Only	and address, ZIP	1555	PALM	BEACH	LAKES	BLVD.,	SUI	Phone	5617	124808	
177741 10 04 01											

177741 10-04-21



INSTRUCTIONS

Save time and paper! Request your extension to file by paying your balance due on our free tax portal, MyDORWAY, at **dor.sc.gov/ pay.** Select Business Income Tax Payment to get started. Your payment on MyDORWAY automatically submits your filing extension request. No additional form or paperwork is required.

To request a six month extension to file, complete the following on or before the original Corporate Tax return due date:

- 1. submit an SC1120-T
- 2. pay ALL of the Corporate Income Tax due
- 3. pay ALL of the Corporate License Fee due

If the corporation has not fulfilled its filing requirements for any previous period, we cannot grant an extension, and the return will be delinquent if it was not filed by the original due date. We will not send notice of the invalid extension. If you do not anticipate owing tax, and you requested a federal extension of time to file your federal Income Tax return, we will accept a copy of the properly filed federal extension as long as the Corporate return is received within the extended time allowed by the IRS.

Only one SC1120-T is needed to extend a South Carolina consolidated Corporate Tax return. A single payment may be made for the entire consolidated group. You do not need to list each member included in the consolidated return. We will accept a federal extension if all corporations in the consolidated group have filed or are included in a federal extension.

An underpayment penalty will apply if the extension payment is less than 90% of the actual amount due for the period. The penalty is based on the difference between the amount paid and the amount due. This penalty applies from the date the tax was due until you pay in full.

Mail to: SCDOR, Corporate Voucher, PO Box 100153, Columbia SC 29202. Include Business Name and FEIN on the form and in the memo of the check. 177601 01-28-22



do	or.sc	c.gov	TION IN		X RETURN	year.		SC 1 (Rev. 9/2 309	23/20)	
SC	file #				counties in SC whe		locate	ed		
		Tax period ending DECEMBER 31, 2021								
Lic	ense	Fee period ending DECEMBER 31, 2022			on: Street address					
	INI *	**-**2304		City	LONG COVE	DRIVE	64	tate	ZIP	
		LONG COVE CLUB OWNER'S ASSOCI	A	Oity			3	lale		
	· · · · -	address 399 LONG COVE DR		HILT	ON HEAD I	SLAND	Ę	SC 2	29928	
				Audit conta				Phone numb		
Cit	у_ Н	IILTON HEAD State SC ZIP 2992	28-							
Ch	ange	e of ▶		MATI	HEW RAMSE	Y	8	343 686	1073	3
		Officers		Is the corpo	pration included in	a consolidate	d fede	ral return?		
				Yes	X No					
X	Che	eck if you filed a federal or state extension		Name of fee	deral parent compa	any				
			Complete							
Che		□ Initial Return ► L Consolidated Return s	chedule M)							
		Amended Return 🕨 🛄 Includes Disregarded LLC(s) So	chedule L)	FEIN of fed	eral parent compa	лу				
Che	ck if									
		Aerged 🕨 🥅 Reorganized 🕨 🦳 Final		Attack som						
		Aerged L Reorganized L Final Doss receipts Total cost of depreciable personal propert	in SC	Attach com	plete copy of fede	rai return				
			y 11 30							
						•	1.		0	00
		Net adjustment from Schedule A and B, line 12					2.	108	3,931	00
	3.	Total net income as reconciled (add line 1 and line 2)				•••••	3.		3,931	
		If multi-state corporation, enter amount from Schedule G, line 6					4.		3,931	
		South Carolina net operating loss carryover, if applicable					5.	< 4,127	,305	00>
		South Carolina net income subject to tax (subtract line 5 from I					6.	-4,018		
		Tax (multiply line 6 by 5%)					7.		0	
┢	8.	Tax deferred on income from foreign trade receipts (see instruct	tions)			►	8.	<		00>
LIABILITY		Balance (subtract line 8 from line 7)					9.			00
₽		Nonrefundable credits (enter amount from Schedule C, line 5)					10.	<		00>
Ŧ		Balance of tax (subtract line 10 from line 9 and enter the difference)					11.		f	00
₹	12.	Interest on DISC-deferred tax liability	UU or f	oreign trade de	eferred tax					00
₩	10						12.			00
ĔŜ	13.	Total tax and/or interest (add line 11 and line 12)Payments:(a) Tax withheld (attach 1099s, I-290)					13. 14a.			00
COMPUTATION OF INCOME T	14. 1	(b) Paid by declaration					14b.			00
₫		(c) Paid with extension					14c.			00
ğ		(d) Credit from line 29b					14d.			00
∃	I	Refundable Credits: (e) Ammonia Additive					14e.			00
∄		(f) Milk Credit				•	14f.			00
₹ S		(g) Motor Fuel Income Tax Credit					14g. [00
Ŷ	15.	Total payments and refundable credits (add line 14a through lin					15.			00
	16.	Balance of tax and/or interest (subtract line 15 from line 13)				Þ	16.			00
	17.	(a) Interest 00 (b) Late file	e/pay pena			00				
		(c) Declaration penalty (attach SC2220)		00						
		Total (add line 17a through line 17c) See penalty and interest in		structions .			17.			00
		Total Income Tax, interest, and penalty (add line 16 and line 17				NCE DUE	18.			00
		Overpayment (subtract line 13 from line 15)			pplied as follows:		▶ □		<u> </u>	00
		(a) Estimated Tax PART II COMPUTATION OF LIC	icense Fee			(c) REFUND				00
					LUCLES A, D, ANI					

|--|

SC1	120								F	Page 2
	20.	Total capital and paid in surplus (multi-state corporations see Schedule	E) _					20.	0	00
	21.	License Fee: multiply line 20 by .001 then add \$15 (Fee cannot be less	than	\$25 per tax	kpayer)			21.	25	00
	22.	Credit taken this year from SC1120TC, Part II, Column C			-		🕨 :	22. <		00>
Щ	23.	Balance (subtract line 22 from line 21)						23.	25	00
Ž	24.	Payments: (a) Paid with extension						4a.	25	00
_0		(b) Credit from line 19b						4b. 📃		00
	25.	Total payments (add line 24a and line 24b)						25.	25	00
AB AB	26.	Balance of License Fee (subtract line 25 from line 23)						26.	0	00
COMPLITATION OF LICENSE	27.	(a) Interest 00 (b) Late file/pay pe	enalt	у		00				
Ē		Total (add line 27a and line 27b) See penalty and interest in SC1120 Ins	tructi	ons				27.		00
	28.	Total License Fee, interest, and penalty (add line 26 and line 27)			BA	LANCE	DUE	28.	0	00
Ę	29.	Overpayment (subtract line 23 from line 25)		00 To be	e applied as follow			_		
	[(a) Estimated Tax (b) Income	Tax			00 (c) RE	FUND		•	00
		GRAND TOTAL: INCOME TAX and LICENSE FEE DUE (add line 18 and I						30.	0	00
		OPTIONS (select one; subject to program limitations)			rect Deposit		Paper			
		ect Direct Deposit, choose the account type (US accounts only)			necking] Saving	IS		
	ount	Routing Must be 9 digi				Account				I- 1 7
		Number (RTN) of the RTN mu OULE A AND B ADDITIONS TO FEDE			1.1611116	er (BAN) ▶ ⊏				digits
						=				
		on or measured by income				108,	931			
		al net operating loss			23.					
٥. ۵										
5.	Other	additions (attach schedule)								
		additions (add line 1 through line 5)						6.	108,93	31.
		DEDUCTIONS FROM FE	DE	RAL TA	XABLE INC				•	
7.	Intere	st on US obligations			7.					
8.		-			8					
9.										
10.	Other	deductions (attach schedule)								
11.	Total	deductions (add line 7 through line 10)						11		
		djustment (subtract line 11 from line 6) Also enter on SC1120, Part I, line	2.					12.	108,93	<u>31.</u>
		OULE C SUMMARY OF INCOME TA			•					
		carryover from previous year's SC1120, Schedule C (should match SC1								
		total credits from SC1120TC, Column B, line 13 (attach SC1120TC and ta								
		credits (add line 1 and line 2)						3		
4.	Tax fr	om SC1120, Part I, line 9						4		
		r of line 3 or line 4 (enter on SC1120, Part I, line 10; should match SC112								
		credits lost due to statute (should match SC1120TC, Column D, line 13)						6		
1.		carryover (subtract line 5 and line 6 from line 3; should match SC1120T								
0:		Under penalty of law, I certify that I have examined this return, including true and complete to the best of my knowledge.	accor	npanying a	innual report, state	ments, and	schedule	s, and h	[IS	
Sign Here			CE	70		1	MRAI	NGEN	@LONGCOVE	гст.
	<u></u>	gnature of officer		cer's title			Email		elonocovi	
		ATTHEW RAMSEY	UIII	001 3 1110				-686	5-1073	
		int officer's name	Dat	e			Phone n			
			X		Print preparer's	name	1 Hono H			
		eturn, attachments, and related tax matters with the preparer.			CHRIST		CECI	ΓL		
Paid		Preparer's			Date	Check if			Preparer's phone nu	mber
Prep	arer's	signature				self-emplo			561-712-48	
Use	Only	Firm's name (or RSM US LLP					PTIN or F	EIN PC)1877773	
		yours if self-employed) 1555 PALM BEACH LAKE			, SUITE	700				
		WEST PALM BEACH, FL					ZIP	334		
lf thi	s is a	corporation's final return, signing here authorizes the SCDOR to disclose	that	informatior	n to the South Car	olina Secret	ary of Sta	te (SCS	0S).	

You must close with the SCSOS and the SCDOR.



	1120								Page 3
S	CHEDULE D	ANNUAL REPORT TO BE C	OMPLE	TED BY	ALL CO	ORPORAT	IONS		
1.		UB OWNER'S ASSOCIA	TION	INC.					
2.	Incorporated under the laws of the s	state of SOUTH CAROLINA							
3.	Location of the registered office of t	he corporation in South Carolina	3.	99 LOI	NG CO	VE DRIV	JΈ		
	In the city of HILTON HEA	D Registered agent at this	address	DAVII	D LOA	N CCM			
4.	Principal office address 399	LONG COVE DR HILTO	ON HEA	D ISL	AND,	SC 29	928-615	2	
	Nature of principal business in Sout	th Carolina HOMEOWNERS AS	SSOCIA	ATI					
5.	Total number of authorized shares	of capital stock, itemized by class and se	eries, if any,	within each	ı class:				
	Number of	shares	Class				9	Series	
		<u>NONE</u>				0			
6.	Total number of issued and outstar	nding shares of capital stock itemized by	/ class and s	series, if any	, within ea	ch class:			
	Number of	shares	Class					Series	
		NONE				0			
7.	Names and business addresses of t	he directors (or individuals functioning a	s directors)	and princip	al officers i	n the corporat	tion:		
	Attach separate schedules if you ne	ed more space.							
	Name	Title			Βι	siness addres	S		
_	ILL MCGLOCKLIN	PRESIDENT					HILTON		ISLAND
	ICK SNYDER	VICE PRESIDENT					HILTON		ISLAND
_	OB NAVARRE	TREASURER					HILTON		ISLAND
R/	ANDY CLARK	SECRETARY	399	LONG	COVE	DRIVE	HILTON	HEAD	ISLAND
	Date incorporated 04/14/19		iness in Sou	th Carolina			14/1981	+0204	
	Date of this report DECEMBER					FE	IN <u>**-**</u>	*2304	
	• • • •	ified to do business in South Carolina							
	. Was the name of the corporation ch		Previous	name					
12.		care of MATTHEW RAMSEY							
		LONG COVE DRIVE, H				ND, SC	29928		
		attach Schedule J for each corporation in	ncluded in t	ne consolida	ation.				
14.	. Total amount of stated capital per b				•				
	A. Total paid in capital stock (can		\$	<u> </u>					
	B. Total paid in capital surplus (ca		T	<u>,667,3</u>					
	C. Total amount of stated capital ((cannot be a negative amount)	\$ 13	,667,3	505.				

Attach a complete copy of your federal return.

File electronically using Modernized Electronic Filing (MeF).

Payments: Pay online using our free tax portal, MyDORWAY, at **dor.sc.gov/pay.** Select **Business Income Tax Payment** to get started.

If you pay by check, make your check payable to SCDOR, and include your name, FEIN, tax year, and SC1120 in the memo.

Mail Balance Due returns to: SCDOR Corporate Taxable PO Box 100151 Columbia, SC 29202

Mail Refund or Zero Tax returns to: SCDOR Corporate Refund

PO Box 125 Columbia, SC 29214-0032

177411 01-28-22 PFX

NET OPERATING LOSS DEDUCTION SC1120/SC1120U LOSS PREVIOUSLY LOSS DATE LOSS SUSTAINED APPLIED REMAINING 12/31/01 30,924. 0. 30,924. 12/31/02 111,164. 0. 111,164. 20,199. 0. 20,199. 12/31/03 12/31/04 304,876. 304,876. 0. 454,564. 454,564. 12/31/05 Ο. 12/31/06 542,596. 0. 542,596. 567,662. 567,662. 12/31/07 0. 517,766. 517,766. 12/31/08 0. 4,185. 4,185. 12/31/09 0. 114,689. 114,689. 12/31/10 0. 12/31/11 118,332. 0. 118,332. 12/31/12 283,641. 283,641. Ο. 12/31/13 151,907. 151,907. 0. 292,520. 292,520. 12/31/14 0. 12/31/15 283,970. 283,970. 0. 158,703. 158,703. 12/31/16 Ο. 13,032. 13,032. 12/31/17 0. 78,382. 78,382. 12/31/18 0. 41,713. 12/31/19 41,713. 0. 36,480. 36,480. 12/31/20 0.

TOTAL NOL CARRYOVER AVAILABLE THIS YEAR

4,127,305.

STATEMENT 1

STATEMENT(S) 1

Long Cove Club Owners' Association, Inc. Darius Rucker Intercollegiate Executive Committee Monday, August 28, 2023 9:00 AM | Admin Conference Room

MINUTES

Executive Committee Members: Rob Ryan (Chair), Staunton Oppenheimer (Fundraising Chair), Nannette Hoadley, Roy Bowen, Mario Campuzano (General Manager), Bob Patton (Director of Golf), Lindsay Finger (Director of Marketing & Communications), and Christy Cohen (Managing Director, Darius Rucker Intercollegiate)

Guest: Dave Onuscheck (Fundraising Committee)

Unable to Attend: Bob Patton, Staunton Oppenheimer

- 1. Call to Order at 8:59 am.
- 2. Review of 2024 ATAX Application Christy Cohen
 - a. Minor changes were suggested by the Committee and pending those changes, a motion was made to submit the application.

Vote to Approve 2024 ATAX Application and authorize Christy Cohen to submit to the Town of Hilton Head Island by the deadline:

Motion made by N. Hoadley Seconded by R. Bowen Passed Unanimously

- **3. Old Business** There was no old business discussed.
- **4.** New Business There was no new business discussed.
- **5.** Adjourn Meeting adjourned at 10:05 am.

2023 Darius Rucker Intercollegiate

Objective:

To increase the number of spectators that attend the DRI and drive tourism to Hilton Head Island.

Results:

2,784 physical spectators attended the tournament, including 1,565 tourists from over 50 miles away, 433 visitors from less than 50 miles and 786 island residents (excluding any Long Cove Club members).

In 2023 there were 79% more tourists who came to the tournament from over 50 miles away than in 2022.

30 hours of Golf Channel live television and re-air coverage reached 772,000 unique viewers. There were 3.9 million social media impressions and 1.5 million video views across Golf Channel & NBC Sports web platforms around the world.

CATEGORY	COMPANY	ACTUAL SPENT	DISTRIBUTION/REACH
----------	---------	--------------	--------------------

<u>Out-of-Area</u> Print Mar	Out-of-Area Print Marketing & Advertising to Increase Attendance									
Magazine Advertising	Georgia Golf Association - January/February Edition - Full Page Ad	\$4,500	Distribution of 6,073 magazines.							
Magazine Advertising	Palmetto Golfer Spring 2023 Issue. Full page ads in both print and digital editions.	\$1,750	36,000 copies printed for distribution at local businesses. Direct mailed to all individual members and 270 member clubs.							
	Total	\$6,250								

Local Print Marketing &	& Advertising to Increase Attend	ance	
Magazine Advertising	Local Life Magazine - Full Page Ad in February 2023	\$2,052	Distribution of 35,000 copies.
Magazine Advertising	CH2 Magazine - Full Page Ad in February 2023	\$1,670	Distribution of 34,000 printed magazines and 20,000 digital magazines.
Magazine Advertising	Island Events - Two Page Spread in January/February issue	\$1,998	Free publication available at more than 350 locations and online.
Magazine Advertising	Anthem Media Group - Hilton Head Magazine - Full Page Ad in April 2023	\$1,919.20	Distribution of 24,000 copies.
Magazine Advertising	LGCOA Guide to Golf - Fall/ Winter Issue	\$3,550	Full page ad plus Editorial Feature and Cover Mention
Newspaper Advertising	Hilton Head Sun - Full Page Ad on Sunday, February 1, 2023	\$752	Distrubution to 12,672 homes.
Newspaper Advertising	Bluffton Sun - Full Page Ad on Tuesday, February 14, 2023	\$564	Distrubution to 12,414 homes.

ATAX EFFECTIVENESS MEASUREMENT

CATEGORY	COMPANY	ACTUAL SPENT	DISTRIBUTION/REACH
Newspaper Advertising	Island Packet - Various Ads in advance of the tournament.	\$4,500	7 total ads: 5 Half Page Ads, 2 Full Page Ads. Total distribution is 10,000 subscribers.
Newspaper Advertising	Island Packet - Ad Notes (Front of Newspaper Sticker) on 2/26 and 3/1	\$821.40	Total distribution = 13,690 Sunday 2/6 - 7,220 stickers on front page Wednesday 3/1 - 6,470 stickers on front page
	Total	\$17,826.60	

Digital Marketing to Increase Attendance			
E-Newsletter Ad	Carolinas Golf Association - EXPRESS ePublication - Two Page Spread/3 months (Dec/Jan/Feb)	\$2,000	December: 1,538 page views with 689 unique views and 68 total clicks. January: 101 page views, 30 unique page views and 1 click thru. February: 1,249 page views with 612 unique views and 42 total clicks.
Dedicated Eblast	Carolinas Golf Association - Eblast advertisement sent on January 17th	\$3,250	Distributed to 181,757 email addresses. Opened by 94,504 with a 53% open rate. 1,344 unique click thrus.
E-Newsletter Ad	Georgia Golf Association - Golf Georgia PLUS ePublication - Two Page Spread/2 months (Jan/Feb)	\$2,000	January: 66,265 delivered, 39,781 opened with 825 unique clicks and 1,038 total clicks - 60% open rate. February: 65,493 delivered, 38,404 opened with 647 unique clicks and 834 total clicks - 59% open rate.
Digital Marketing	Island Packet - Homepage Takeover	\$500	54,874 total impressions. 116 clicks to www.longcoveclub.com 0.21% Click Thru Rate
Facebook Marketing	WHHI-TV/Byrne Digital Marketing	\$1,900	Facebook advertising from 1/15 to 2/28. Ads included call to action video by Darius Rucker. Resulted in 221,393 impressions. 2,517 visits to the website or a 1.14% click thru rate. Ads reached 58,345 unique people.
Geofencing Campaign	WHHI-TV/Bryne Digital Marketing	Included above.	Campaign generated 19,976 impressions and 25 visits to the website, resulting in a .13% CTR which is 44% better than the industry average CTR of .09%. A total of 18 conversions were tracked at LCC from consumers that were previously shown an ad.
Website SEO	Coastal Marketing Strategies SEO Campaign for www.LongCoveDRI.com, Google Ad Words and Digital Retargeting Ads	\$2,375	From 2/17 to 3/4 - 62,000 page views with 19,549 oranic users. 4,982 users from Google Ads. This year there was an increase from all competing college websites with Duke sending the most traffic. Traffic visits increased by almost 20% compared to the same dates in 2022. There was a 29% increase from February 2022 to February 2023.
	Total	\$12,025	

ATAX EFFECTIVENESS MEASUREMENT

CATEGORY	COMPANY	ACTUAL SPENT	DISTRIBUTION/REACH
----------	---------	--------------	--------------------

Airport Advertising	Airport Advertising		
	Digital Kiosks and Delta Video Wall in Concourse and Baggage Carousel video ads	\$2,608	239,000 passengers through airport in February.
Hilton Head Airport (HHH)	Digital Billboards, Two Boulevard Banners and Brochures/Flyers in Terminal		Approximately 30,000 passengers in the terminal during the month of February. Cost includes banner printing.
	Total	\$4,199.10	

Arts Center of Coastal Carolina Advertising Package			
OnCenter Magazine	Full Page Ad and Editorial (article about the tournament)	\$1,500	Distribution during two fall shows including Guess Who's Coming for Dinner and A Christmas Story estimating a distribution of 11,000 magazines.
Digital Marketing	Delivered two eblasts leading up to the tournament to the Arts Center mailing list. Website homepage banner that re-directed back to the DRI website.	\$1,700	Delivered and retargeted to 17,321 people with 3,006 emails opened for a 17% open rate.
Signage	Marquee located on Hwy 278. Ourdoor building sign.	\$800	Marquee on 278 for 9 days leading up to tournament. Poster near Will-Call during Guess Who's Coming for Dinner in February.
Total		\$4,000	

Advertising Design Services			
Design Services	Lindsay Finger Graphics Design Service	\$800	Design of all print advertisements.
Total		\$800	

Advertising Materials/Photography			
Sponsor Posters	Accurate Lithography	\$254.40	On-site signage for spectators.
Team Scroll	Island Printer	\$38.16	
Parking Signs	Half Priced Banners.com	\$124.09	On-site signage to allow spectators to easily find parking and shuttle.
Parking Signs	Half Priced Banners.com	\$108.15	Additional parking signs.

ATAX EFFECTIVENESS MEASUREMENT

CATEGORY	COMPANY	ACTUAL SPENT	DISTRIBUTION/REACH
Photography	Willie J. Rice Photography	\$1,300	Photographs to use in advertising.
Photography Props	Uprinting	\$373.72	Step & Repeat
Phography Props	Etsy	\$115.54	
Photography Props	Ceremonial Supplies	\$120.54	
	Total	\$2,434.60	

Hilton Head Island - Bluffton Chamber of Commerce Promotion			
Digital Marketing	DRI representation on Chamber run digital assets and social media.		Connect Calendar event listing, Social Media posts, Chamber Monday Briefing eblast, Lowcountry Lowcown eblast. Sponsored Instagram posts led the Chamber's social media platforms with a 4.6% engagement rate and the most clicks thru to the DRI website.
Total		\$0.00	

Total Actual Spent	\$47,535.30	
Total ATAX Grant Received for 2023	\$48,000.00	
Remaining 2023 Grant Funds	\$464.70	To confirm: This balance will not be used.

IRS Form 990 or 990-T

We are unable to provide the ATAX Committee with Form 990 or 990-T.

Long Cove Club Owners Association, Inc. is a taxable corporation and files IRS Form 1120.

We are classified by the State of South Carolina as a Nonprofit corporate entity type. We are nonprofit, just not tax exempt.

The Darius Rucker Intercollegiate golf tournament is run separately from the Long Cove Club Owners Association, Inc. No member dues or Club revenue is used to fund the tournament, as you will see in our financial statements.

In addition, the Darius Rucker Intercollegiate is not a stand-alone taxable entity and does not file federal or state taxes. The DRI revenue/expenses do not appear on the Long Cove Club P&L or in the annual budget.

From our Accounting Firm:

Jackie Sullivan, CPA RSM US LLP 5551 Ridgewood Drive, Suite 401, Naples, FL, 34108

(239) 513-6583 jackie.sullivan@rsmus.com <u>www.rsmus.com</u>

Legally, Long Cove Club is organized as a non-profit organization under the statutes of SC law. However, just because legally the club is organized as a non-profit does not necessarily mean that the Club is tax exempt for IRS purposes. Because the Club is a CIRA (Property Owners Association), it does not qualify to apply for tax exempt status from the IRS. But does have non-profit legal status.