

contents





Hurricanes	5
Evacuation Information	6
Earthquakes	7
Tornadoes	8
Floods & Tsunamis	9
Fires	10
Emergency Supply Checklist	11
Additional Items to Consider	12
mportant Documents	13
Communication Plan	14
Evacuation Destinations	17
Pets + Service Animals Supply List	18
Emergency Numbers + Sources	19
Quick Refernce Guide	21



HURRICANES EARTHQUAKES TORNADOES FLOODS



The Lowcountry is vulnerable to a variety of hazards including hurricanes, tornadoes, flooding, earthquakes, wildfires, hazardous materials incidents, terrorism, power outages, and resource shortages.

In your planning, you should assume that basic services such as electricity,

water, gas, and telephones may not be available for some time. This is why it is critical for everyone to:



GET A KIT, MAKE A PLAN, AND STAY INFORMED.

The Town of Hilton Head Island's Emergency Management Division developed this Field Guild to help you prepare for all kinds of emergencies. You can use this guide to make an emergency plan based on your personal needs or situation. It includes helpful checklists and sections for you to fill in with your individualized plan information.

WHAT YOU SHOULD KNOW AND DO BEFORE A DISASTER STRIKES

Learn the threats that we face on Hilton Head Island.
Know what actions and precautions YOU should
take before, during, and after an emergency.
Use common sense, follow official instructions and stay informed
Take a first aid and CPR course.
Build an emergency kit.
Use this Field Guide to Make a Plan



By knowing your vulnerability, developing an emergency plan and keeping an emergency kit, you can reduce the effects of a hurricane's impact on you or your family.

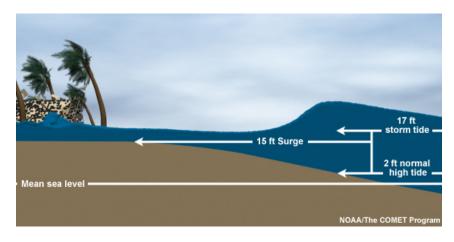
Storm surge, heavy rainfall, inland flooding, high winds, tornadoes, and rip currents are hazards associated with hurricanes. Of these, storm surge has the most potential for loss of life on the coast.

Hurricane categories do not account for storm surge.

Category Wind Speed (mph) Damage

1	74 - 95	Very dangerous winds will produce some damage
2	96 - 110	Extremely dangerous winds will cause extensive damage
3	111 - 129	Devastating damage will occur
4	130 - 156	Catastrophic damage will occur
5	> 156	Catastrophic damage will occur

Storm surge is an abnormal rise in sea level accompanying a hurricane or other intense storm. This advancing surge combines with the normal tides and increases the water level to heights that will impact roads, homes, and other critical infrastructure. This rise of water can cause severe flooding in coastal areas, particularly when the storm tide coincides with the normal high tide.



4 FIELD GUIDE TO EMERGENCY PREPAREDNESS

GET A KIT + MAKE A PLAN + STAY INFORMED 5

EVACUATIONINFORMATION

Only the Governor of South Carolina has the authority to order an evacuation for the entire Island. **Prepare now.**



PLANNING YOUR EVACUATION:

- Know how you will get there.Know the evacuation routes
 - or roads you plan to take.

 Know where you will go.
- Make plans that will accommodate young children and pets if necessary. If you plan on using a public shelter, be aware that it may not accommodate pets.
- ☐ Have a Plan "B."

PALMETTO BREEZE

- ☐ Call 843-757-5782 for pre-storm transportation.
- Register for a ride through the Hurricane Evacuation
 Assistance Registry at www.palmettobreezetransit.com/
 hurricane-evacuation-information





WHAT TO DO TO PREPARE YOUR HOME:

- ☐ Fasten shelves and appliances securely to walls
- ☐ Place large, heavy objects on lower shelves.
- Store glass, china and other breakable items on lower shelves or in drawers.
- Repair defective electrical wiring or leaky gas fixtures. These present major post- earthquake fire risks.
- Repair any deep cracks in your foundation or ceiling.
 Get expert advice if these are discovered.

DURING AN EARTHQUAKE



FOR PEOPLE WITH DISABILITIES



ADDITIONAL RESOURCES

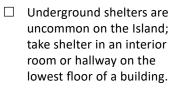
- FEMA www.readv.gov/earthquakes
- Red Cross www.redcross.org/prepare/disaster/earthquake
- **US Geological Survey** <u>www.usgs.gov/natural-hazards/earthquake-hazards/</u> science/prepare?qt-science center objects=0#qt-science center objects



TORNADOES

ACTIONS TO CONSIDER

Determine in advance where
you will take refuge.





Stay away from windows, doors, and outside wal	
The stay away from windows doors and outside wai	11-
	HS.

Avoid auditoriums,	cafeterias,	and	gymnasiums
that have wide spar	n roofs.		

- ☐ DO NOT stay inside a trailer or mobile home! If possible, move to a building with a strong foundation.
- ☐ DO NOT get under an overpass or bridge.

IF YOU ARE OUTSIDE AND THERE IS **NOT A SAFE SHELTER NEARBY:**

Go to your vehicle, buckle your seat belt and
drive to the closest sturdy shelter.

- ☐ If conditions worsen and your vehicle is being hit by debris, pull over and park. Stay in the car with the seat belt on. Put your head down below the windows; cover your head with your hands and a blanket, coat or other cushion if possible.
- ☐ If you can safely get noticeably lower than the level of the roadway, leave your car and lie in that area, covering your head with your hands.
- Do not get under an overpass or bridge. You are safer in a low, flat location.
- ☐ Watch out for flying debris.

ADDITIONAL RESOURCES

- **FEMA** www.ready.gov/tornadoes
- **National Weather** Service - www.weather.gov/ safety/tornado
- **SC Emergency Management Division** - www.scemd. org/prepare/types-ofdisasters/tornadoes/



FLOOD

Whether during a hurricane, tropical storm, or simple rainstorm, flooding may affect large portions of the Island. One of the most proactive measures you can take as a homeowner is to purchase flood insurance through the National Flood Insurance Program (NFIP).

Remember to avoid contact with flood water. Never walk through or drive on flooded roads. Assume all flooded water is contaminated and thoroughly decontaminate anything that becomes wet. Be prepared to shelter in place using your emergency kit.

TSUNAMI

A tsunami is a vast volume of seawater in motion, extending from the surface to the ocean floor. Tsunamis can travel at speeds of up to 600 mph (jet speed) in deep water; the characteristics of the ocean floor affect them. In shallow water, tsunamis slow down, bunch up, and can get enormously tall as they approach coastlines.



ADDITIONAL RESOURCES

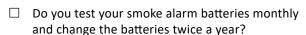
- Town of Hilton Head Island www.hiltonheadislandsc.gov/flood/
- Flood Plain Administrator 843-341-4757
- NFIP www.fema.gov/flood-insurance

FIRES

Use this checklist to determine how safe your home is from fires.

\neg		• • •	1					-
- 1	Δre	PXITS	clear	and	III	nstri	icted	•
_	AIC	CVILO	cicai	anu	uno	มวนเ	10150	

- Are extension cords in good condition (not frayed or cracked) and only used as temporary wiring?
- If multiple items need to be plugged in, is a surge protector being used?
- Are fire extinguishers visible and accessible?
- Is combustible rubbish removed from the building on a regular basis?
- ☐ Are oily rags and combustible chemicals stored in a container that limits oxygen or is filled with water?
- Do you have working smoke alarms?
- Are attic, closets, and other storage areas kept neat and clean?



- Do you have your chimney and furnace/ AC unit cleaned and serviced yearly?
- Are propane tanks stored outside the house?
- Is your address number clearly visible from the street?



EMERGENCY • SUPPLY CHECKLIST

You should be prepared to provide your own basic necessities for up to five days. Modify this list to suit your own personal needs. Consider the individual needs of each person you are preparing for.

- ☐ One gallon of water per person per day
- Nonperishable food
- Manual can opener
- Eating supplies (plates, napkins, and utensils)
- ☐ Baby supplies such as formula, bottles, and diapers
- ☐ Books, toys, games or other activities
- Food and water for pets
- Shot records for your pets
- First aid kit
- Emergency reference material (first aid book)
- Clothing for several days
- Credit card and cash
- A whistle or air horn to signal for help
- ☐ Battery operated or hand crank radio
- ☐ Flashlights and batteries

- Basic tool kit and work gloves
- ☐ Spare pair of reading or prescription glasses
- Air mattress and sheets
- Toilet paper, moist towelettes, garbage bag and plastic ties for personal sanitation
- ☐ Soap, toothbrushes, toothpaste, hand sanitizer, female hygiene supplies
 - Local, regional, and state maps
- Dust mask
- Cell phone with charger





ADDITIONAL ITEMS TO CONSIDER

Some items that you will need in an emergency kit may be too difficult to maintain within the kit. However, they should be readily available in your home if you need to shelter in place or evacuate. Some of those items include:

A list of a personal network of people who can help you in an emergency or evacuation.	Information from your oxygen supply company about its emergency plans
Functional need items such as a walker, oxygen,	and how you will maintain your supply of oxygen.
wheelchair, or hearing aid.	Written instructions regarding your care if you have any
Instructions for the use of special medical equipment.	special care needs.
Teach people in your network how to use the equipment	30-day supply of your prescription medications.
Style and serial number of any medical devices.	Laptop or tablet and accessories.
Size and weight of any special medical equipment.	Patch kit for tires.

ADDITIONAL RESOURCES

Federal Emergency Management Agency: www.fema.gov

FEMA Ready: www.ready.gov

National Red Cross: www.redcross.org

Lowcountry SC Red Cross: www.redcross.org/local/south-carolina.html

Palmetto Breeze: www.palmettobreezetransit.com

National Alliance for Mental Illness: www.namilowcountry.org

SC Department of Health and Environmental Control: www.scdhec.gov/disaster-preparedness



If you are leaving your home to evacuate, it is a good idea to bring copies of important documents.

Before hurricane season, review and upgrade any of your existing insurance policies.

LOCATION OF IMPORTANT DOCUMENTS:

Passports	Adoption Decrees
Social Security cards	Death certificates
Immigration Documents	Deeds
Insurance policies	Stocks and bonds
Licenses	Prescriptions
Car titles and registrations	Recent tax returns
Wills	Military records
Contracts	Important photographs and
House plans	other irreplaceable documents
Mortgage and property deeds	Backup computer files on a portable drive
Immunization and other medical records	Photos of valuables in your home
Bank account numbers	
Birth certificates	
Marriage certificates	

12 FIELD GUIDE TO EMERGENCY PREPAREDNESS

COMMUNICATION **PLAN**

OUT OF AREA PRIMARY CONTACT
Name
Address
Phone
Other info
OUT OF AREA SECONDARY CONTACT
Name
Address
Phone
Other info
PHYSICIAN #1
Name
Address
Phone
Other info
PHYSICIAN #2
Name
Address
Phone
Other info

COMMUNICATION PLAN

INSURANCE HOME
Name
Address
Phone
Other info
INSURANCE AUTO
Name
Address
Phone
Other info
SCHOOL #1
Name
Address
Phone
Other info
SCHOOL #2
Name
Address
Phone
Other info

COMMUNICATION PLAN

VETERINARIAN Name _____ Address _____ Phone _____ Other info _____ OTHER CONTACT Name _____ Address _____ Phone _____ Other info _____ **OTHER CONTACT** Name _____ Address _____ Phone _____ Other info **OTHER CONTACT** Name _____ Address _____ Phone _____ Other info

• EVACUATION **DESTINATIONS**

PRIMARY DES	TINATION			
Name				
Address				
Phone				
Other Info				
Email _				
Estimated Drivi	ng Time			
Estimated Roor	n Cost			
ALTERNATE DI	ESTINATION			
Name _				
Address _				
Phone _				
Other Info _				
Email _				
Estimated Driving Time				
Estimated Room Cost				
ALTERNATE DESTINATION				
Name _				
Address _				
Phone _				
Other Info _				
Email _				
Estimated Driving Time				
Estimated Room Cost				

PETS SERVICE ANIMALS SUPPLY CHECKLIST

You should be prepared to provide your own basic necessities for at least three days during a disaster. Make the same preparations for pets or service animals. Do not leave your pet behind.

Modify this list to suit the needs of your pet(s) and/or service animal(s).

ood, water, and treats or three days	Contact information for a veterinarian at your evacuation location
Food, water bowl, and	evacuation rocation
manual can opener	Certification or documentation for service animals
Proof of vaccination	Tot service arminals
and medical records	Current photo of the animal with the owner
Veterinarian emergency	difficial with the owner
plans and emergency contact information	Crate, bed, and/or blanket, and toys
First aid kit, extra leash, and collar	Litter, pan, and plastic bags

ADDITIONAL RESOURCES

Hilton Head Humane Association:

www.hhhumane.org/ 843-681-8686

SC Association of Veterinarians:

www.scav.org/scvrc

1-800-441-7228

South Carolina Animal Care and Control:

www.scacca.org/

803-238-7438

Beaufort County Animal Control Office:

www.beaufortcountysc.gov/animal-services/index.html

843-255-5010

EMERGENCY NUMBERS & SOURCES

Stay up-to-date by obtaining information from reliable sources.

SIGN UP FOR EMERGENCY ALERTS

- Town of Hilton Head Island MyHHI App https://hiltonheadislandsc.gov/myhhi/
- Town of Hilton Head Island Emergency Alerts https://public.govdelivery.com/accounts/ SCHILTONHEAD/subscribers/new
- Nixle text alerts https://bcso.net/beaufort-county-sheriffs-office/advisories/

WEBSITES

- The Town of Hilton Head Island: www.hiltonheadislandsc.gov
- The Town of Hilton Head Island YouTube Channel: www.youtube.com/c/TownofHiltonHeadIslandSC
- Beaufort County Emergency Management: www.bcso.net/our-agency/emergency-management-division/
- South Carolina Emergency Management Division: www.scemd.org
- SCDOT Traveler Information System: www.511sc.org
- National Hurricane Center:

www.nhc.noaa.gov

- National Weather Service Charleston: www.weather.gov/chs/
- SC Insurance Association: www.scinsurance.net/
- Federal Emergency Management Agency (FEMA): www.readv.gov
- National Flood Insurance Program (NFIP): www.fema.gov/flood-insurance
- American Red Cross: www.redcross.org/

EMERGENCY NUMBERS & SOURCES

PHONE NUMBERS

- Hilton Head Island/Beaufort County Hurricane Re-Entry Hotline: 833-254-6400
- Town of Hilton Head Island: 843-341-4600
- Beaufort County Emergency Management: 843-255-4007
- Beaufort County Re-Entry Hotline: 1-800-963-5023
- SC Department of Transportation: 855-GO-SCDOT • 855-467-2368
- SC 511 Traveler Information
 System:
 511 on your cell phone.
- Hispanic Outreach of SC: 803-419-5112
- Hilton Head Island-Bluffton Chamber of Commerce: 843-785-3673
- Beaufort Regional Chamber of Commerce: 843-525-8525
- Palmetto Breeze:
 Pre-storm transportation
 843-757-5782
 During an evacuation
 843-255-4000

SOCIAL MEDIA

- The Town of Hilton Head
 Island on Twitter @TownofHHI
- The Town of Hilton Head Island on Facebook
 @TownofHHI
- The Town of Hilton Head Island on Flickr
 @TownofHiltonHeadIsland
- Beaufort County on Twitter @bftcountysc
- Beaufort County Government SC on Facebook
 @beaufortcountysc
- South Carolina Emergency Management Division on Twitter @SCEMD
- South Carolina Emergency Management Division on Facebook @SCEMD
- South Carolina
 Department of Transportation
 on Twitter @SCDOTPress



QUICK REFERENCE GUIDE

SHELIER IN PLACE		Ш	Clothing for several days
	EMERGENCY KIT		Blankets, pillows, and towels
Prepare a shelter-in-place kit containing the following:			Identification and important papers
	A battery-operated AM/FM radio with spare batteries		Checkbook, credit card and cas
	Flashlight with spare batteries		Flashlights with extra batteries and phone chargers
	Food and bottled water (one gallon per person per day)		Baby supplies
	Towels		Pet supplies
	Toys for young children	OTHER IMPORTANT	
	First-aid kit and medicine		INFORMATION
	Other items essential for your family's survival		Have a good road map.
	Include food and water for your pets		Know how to safely shut off electricity, gas, and water.
П	•		Secure all loose yard items.
	Consider sanitary arrangements for your family and pets.		Move valuable items to inner rooms or upper floors.
EVACUATION SUPPLY KIT			•
	Food and water for three days (one gallon per person per day)		Check your refrigerator and freezer for perishable items.
	and/or special dietary foods		Unplug major appliances to
	Toiletry items (soap, toothbrush, toothpaste, shampoo)		avoid damage from lightning strikes or power surges.
	Prescription medicines, medical equipment and		Consider obtaining and pre- drilling plywood to board up windows of your home.

